

Selland Arena - Auditorium 700 M Street, Fresno

Selland Arena (SA)

Floor AUD
6 - 1 Stairway Priority: 2

Install tread striping \$3,840

Notes: Indicator stripes are faded. There are 8 risers per set. There are 32 sets with the same issue.

State: 1133B.4.4

Federal: -

Replace stairs \$0

Notes: Tread width is 10" (11" min). Risers are 7-1/2" (7" max) high. There are 8 risers per set. There are 32 sets of the same staircase with the same issue.

State: 1009.3, 1133B.4.5.3

Federal: 4.9.2

Install or modify handrails

\$140,800

Notes: Top extensions are only provided on one side. Handrail diameter is 2" (1-1/4" to 1-

1/2"). Handrails are 2-1/4" (1-1/2") from the wall. There is a total of 32 sets of

handrails with the same issues.

State: 1133B.4.2.2, 1133B.4.2.5, 1133B.4.2.6

Federal: 4.26.2, 4.9.4 #2, 4.9.4 #3

6 - 2 Stairway Priority: 2

Replace stairs \$0

Notes: Tread width is 10" (11" min). Risers are 8" (4" to 7") high. There is a total of 16 risers per set. There are 4 sets of stairs with the same issues.

State: 1009.3, 1133B.4.5.3

Federal: 4.9.2

Install or modify handrails

\$30,400

Notes: The outer handrails are not continuous. Extensions at the top are not provided.

Handrail top surface is mounted 31" (34" to 38") AFF. Handrail diameter is 2" (1-1/4" to 1-1/2"). Handrail is 2" (1-1/2") from the wall. 4 sets of stairs with same issue.

State: 1133B.4.1.1, 1133B.4.2.1, 1133B.4.2.2, 1133B.4.2.5, 1133B.4.2.6

Federal: 4.26.2, 4.9.4, 4.9.4 #2, 4.9.4 #3, 4.9.4 #5

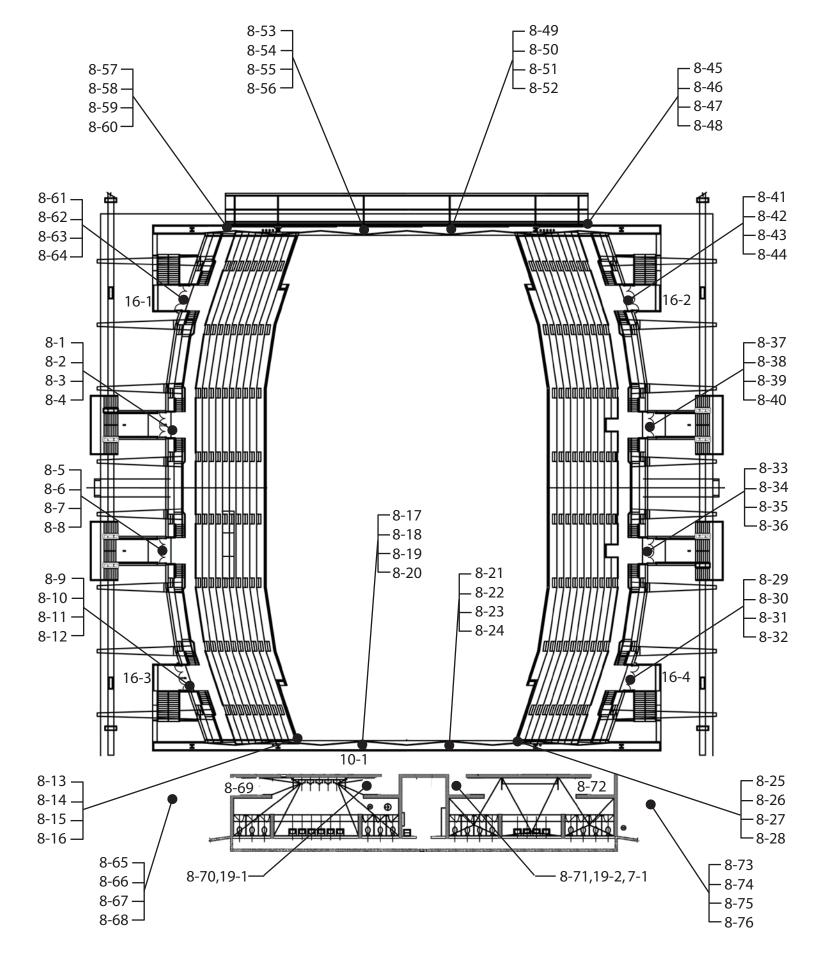
Selland Arena (SA)

Floor	AUD	
6 - 3	Stairway	Priority: 2
Install t	read striping	\$1,440
Notes:	Indicator stripes are faded. There are 12 risers p same issue.	per set. There are 8 sets with the
State:	1133B.4.4	
Federal:	-	
Replace	stairs	\$0
Notes:	Width of stair is 35" (44" min). Tread width is 10- per set. There are 8 sets of the same staircase v	
State:	1007.3, 1009.1, 1133B.4.5.3	
Federal:	4.9.2	
Install c	r modify handrails	\$48,000
Notes:	Handrail with continuous gripping surface is only bottom extensions are only provided on one side 1-1/2"). There is a total of 8 sets of handrails with	e. Handrail diameter is 2" (1-1/4" to
State:	1133B.4.1.1, 1133B.4.2.2, 1133B.4.2.5, 1133B.4	4.2.6
Federal:	4.26.2, 4.9.4, 4.9.4 #2, 4.9.4 #3	
6 - 4	Stairway	Priority: 2
Install t	read striping	\$240
Notes:	Indicator stripes are not contrasting. There are 1	6 risers.
State:	1127B.4, 1133B.4.4	
Federal:	-	
Repair s	stair nosings	\$6,000
Notes:	Risers are open. There are 16 risers.	
State:	1133B.4.5.3	
Federal	4.9.2	
Install c	r modify handrails	\$7,600
Notes:	Extensions at the top and bottom are not provide 31" (34" to 38") AFF. Handrail diameter is 2" (1-2)	ed. Handrail top surface is mounted
State:	1133B.4.2.1, 1133B.4.2.2, 1133B.4.2.6	

Federal: 4.26.2, 4.9.4 #2, 4.9.4 #5

Floor A	AUD	
6 - 5	Stairway	Priority: 2
Install to	ead striping	\$240
Notes:	Indicator stripes are not contrasting. There are 16 risers	
State:	1127B.4, 1133B.4.4	
Federal:	-	
Repair s	tair nosings	\$6,000
Notes:	Risers are open. There are 16 risers.	
State:	1133B.4.5.3	
Federal:	4.9.2	
Install o	r modify handrails	\$7,600
Notes:	Extensions at the top and bottom are not provided. Hand 32" (34" to 38") AFF. Handrail diameter is 2" (1-1/4" to 1	•
State:	1133B.4.2.1, 1133B.4.2.2, 1133B.4.2.6	
Federal:	4.26.2, 4.9.4 #2, 4.9.4 #5	
6 - 6	Stairway	Priority: 2
Install to	ead striping	\$240
Notes:	Indicator stripes are not contrasting. There are 16 risers	
State:	1127B.4, 1133B.4.4	
Federal:	-	
Repair s	tair nosings	\$6,000
Notes:	Risers are open. There are 16 risers.	
State:	1133B.4.5.3	
Federal:	4.9.2	
Install o	r modify handrails	\$7,600
Notes:	Extensions at the top and bottom are not provided. Hand 31" (34" to 38") AFF. Handrail diameter is 2" (1-1/4" to 1	•
State:	1133B.4.2.1, 1133B.4.2.2, 1133B.4.2.6	
Federal:	4.26.2, 4.9.4 #2, 4.9.4 #5	

Floor A	AUD	
6 - 7	Stairway	Priority: 2
Install tr	ead striping	\$240
Notes:	Indicator stripes are not contrasting. There	are 16 risers.
State:	1127B.4, 1133B.4.4	
Federal:	-	
Repair s	tair nosings	\$6,000
Notes:	Risers are open. There are 16 risers.	
State:	1133B.4.5.3	
Federal:	4.9.2	
Install o	r modify handrails	\$7,600
Notes:	Extensions at the top and bottom are not pr 32" (34" to 38") AFF. Handrail diameter is 2	•
State:	1133B.4.2.1, 1133B.4.2.2, 1133B.4.2.6	
Federal:	4.26.2, 4.9.4 #2, 4.9.4 #5	
7 - 1	Hazard	Priority: 2
Remove	overhanging or protruding objects	\$2,800
Notes:	Objects protrude 15" (4" max) into walkways locations inside the arena, between the 1st underneath the hazard so that it is cane det	and 2nd seating levels. Put something
State:	1133B.8.6.1	
Federal:	4.4.1	
27 - 1	Auditorium	Priority: 2
Provide	an accessible path of travel	\$2,000
Notes:	An accessible route does not connect whee seating. Access is provided through Valdez	. •
State:	1104B.3.10	
Federal:	1104B.3.13, 4.33.3	
Provide	accessible seating	\$13,500
Notes:	11,300 total seats. There are 22 wheelchair there are 96 wheelchair seats. 114 total who additional wheelchair seats.	9.
State:	1104B.3.4, 1104B.3.5, 1104B.3.6	



Floor Balcony	
7 - 1 Hazard	Priority: 2
Remove overhanging or protruding objects	\$100
Notes: Sanitary napkin dispenser protrudes 6-1/2" (4" to 80" max) above the finished floor.	max) and is 39-1/2" (not between 27"
State: 1133B.8.6.1	
Federal: 4.4.1	
8 - 1 Door/Gate	Priority: 2
Adjust door closer	\$100
Notes: Operating effort is 14 lbs (5 lbs max).	
State: 1133B.2.5	
Federal: 4.13.11	
Enlarge door opening	\$3,500
Notes: Width of clear opening is 26" (32" min).	
State: 1133B.2.2, 1133B.2.3	
Federal: 4.13.5	
Install or modify permanent room signs	\$250
Notes: There is an exit sign but Braille is not provided	
State: -	
Federal: 1117B.5.7, 4.30.6	
8 - 2 Door/Gate	Priority: 2
Adjust door closer	\$100
Notes: Operating effort is 13 lbs (5 lbs max).	
State: 1133B.2.5	
Federal: 4.13.11	
Enlarge door opening	\$3,500
Notes: Width of clear opening is 26" (32" min).	
State: 1133B.2.2, 1133B.2.3	
Federal: 4.13.5	
8 - 3 Door/Gate	Priority: 2
Adjust door closer	\$100
Notes: Operating effort is 10 lbs (5 lbs max).	
State: 1133B.2.5	
Federal: 4.13.11	
Enlarge door opening	\$3,500
Notes: Width of clear opening is 26" (32" min).	
State: 1133B.2.2, 1133B.2.3	

Floor Balcony		
8 - 4 Door/Gate	Priority: 2	
Adjust door closer		\$100
Notes: Operating effort is 12 lbs (5 lbs max).		
State: 1133B.2.5		
Federal: 4.13.11		
Enlarge door opening		\$3,500
Notes: Width of clear opening is 26" (32" min).		
State: 1133B.2.2, 1133B.2.3		
Federal: 4.13.5		
8 - 5 Door/Gate	Priority: 2	
Adjust door closer		\$100
Notes: Operating effort is 15 lbs (5 lbs max).		
State: 1133B.2.5		
Federal: 4.13.11		
Enlarge door opening		\$3,500
Notes: Width of clear opening is 26" (32" min).		
State: 1133B.2.2, 1133B.2.3		
Federal: 4.13.5		
Install or modify permanent room signs		\$250
Notes: There is an exit sign but Braille is not provided.		
State: -		
Federal: 1117B.5.7, 4.30.6		
8 - 6 Door/Gate	Priority: 2	
Adjust door closer		\$100
Notes: Operating effort is 13 lbs (5 lbs max).		
State: 1133B.2.5		
Federal: 4.13.11		
Enlarge door opening		\$3,500
Notes: Width of clear opening is 26" (32" min).		
State: 1133B.2.2, 1133B.2.3		
Federal: 4.13.5		

Floor Balcony	
8 - 7 Door/Gate	Priority: 2
Adjust door closer	\$100
Notes: Operating effort is 14 lbs (5 lbs max).	
State: 1133B.2.5	
Federal: 4.13.11	
Enlarge door opening	\$3,500
Notes: Width of clear opening is 26" (32" min).	
State: 1133B.2.2, 1133B.2.3	
Federal: 4.13.5	
8 - 8 Door/Gate	Priority: 2
Adjust door closer	\$100
Notes: Operating effort is 15 lbs (5 lbs max).	
State: 1133B.2.5	
Federal: 4.13.11	
Enlarge door opening	\$3,500
Notes: Width of clear opening is 26" (32" min).	
State: 1133B.2.2, 1133B.2.3	
Federal: 4.13.5	
8 - 9 Door/Gate	Priority: 2
Adjust door closer	\$100
Notes: Operating effort is 12 lbs (5 lbs max).	
State: 1133B.2.5	
Federal: 4.13.11	
Enlarge door opening	\$3,500
Notes: Width of clear opening is 26" (32" min).	
State: 1133B.2.2, 1133B.2.3	
Federal: 4.13.5	
Install or modify permanent room signs	\$250
Notes: There is an exit sign but Braille is not provided.	
State: -	
Federal: 1117B.5.7, 4.30.6	

8-10 Door/Gate Adjust door closer \$100 Notes: Operating effort is 17 lbs (5 lbs max). State: 1133B.2.5 Federal: 4.13.11 Enlarge door opening \$3,500 Notes: Width of clear opening is 26" (32" min). State: 1133B.2.2, 1133B.2.3 Federal: 4.13.5 8-11 Door/Gate Priority:2 Adjust door closer \$100 Notes: Operating effort is 11 lbs (5 lbs max). State: 1133B.2.5 Federal: 4.13.11 Enlarge door opening \$3,500 Notes: Width of clear opening is 26" (32" min). State: 1133B.2.2, 1133B.2.3 Federal: 4.13.5 8-12 Door/Gate Priority:2 Adjust door closer \$100 Notes: Operating effort is 13 lbs (5 lbs max). State: 1133B.2.5 Federal: 4.13.11 Enlarge door opening \$3,500 Notes: Width of clear opening is 26" (32" min). State: 1133B.2.2, 1133B.2.3 Federal:	Floor Balcony		
Notes: Operating effort is 17 lbs (5 lbs max). State: 1133B.2.5 Federal: 4.13.11 Enlarge door opening \$3,500 Notes: Width of clear opening is 26" (32" min). State: 1133B.2.2, 1133B.2.3 Federal: 4.13.5 Priority:2 Adjust door closer \$100 Notes: Operating effort is 11 lbs (5 lbs max). State: 1133B.2.5 Federal: 4.13.11 Felarge door opening \$3,500 Notes: Width of clear opening is 26" (32" min). State: 1133B.2.2, 1133B.2.3 Federal: 4.13.5 Federal: 4.13.5 8 - 12 Door/Gate Priority:2 Adjust door closer \$100 Notes: Operating effort is 13 lbs (5 lbs max). State: 1133B.2.5 Federal: 4.13.11 Enlarge door opening \$3,500 Notes: Width of clear opening is 26" (32" min). State: 1133B.2.2, 1133B.2.3	8 - 10 Door/Gate	Priority: 2	
State: 1133B.2.5 Federal: 4.13.11 Enlarge door opening \$3,500 Notes: Width of clear opening is 26" (32" min). State: 1133B.2.2, 1133B.2.3 Federal: 4.13.5 8 - 11 Door/Gate Priority: 2 Adjust door closer \$100 Notes: Operating effort is 11 lbs (5 lbs max). State: 1133B.2.5 Federal: 4.13.11 Enlarge door opening \$3,500 Notes: Width of clear opening is 26" (32" min). State: 1133B.2.2, 1133B.2.3 Federal: 4.13.5 8 - 12 Door/Gate Priority: 2 Adjust door closer \$100 Notes: Operating effort is 13 lbs (5 lbs max). State: 1133B.2.5 Federal: 4.13.5 8 - 12 Door/Gate Priority: 2 Adjust door closer \$100 Notes: Operating effort is 13 lbs (5 lbs max). State: 1133B.2.5 Federal: 4.13.11 Enlarge door opening \$3,500 Notes: Width of clear opening is 26" (32" min). State: 1133B.2.5 Federal: 4.13.11 Enlarge door opening \$3,500 Notes: Width of clear opening is 26" (32" min).	Adjust door closer		\$100
Federal: 4.13.11	Notes: Operating effort is 17 lbs (5 lbs max).		
Sample S	State: 1133B.2.5		
Notes: Width of clear opening is 26" (32" min). State: 1133B.2.2, 1133B.2.3 Federal: 4.13.5 8 - 11 Door/Gate Priority: 2 Adjust door closer \$100 Notes: Operating effort is 11 lbs (5 lbs max). State: 1133B.2.5 Federal: 4.13.11 Enlarge door opening \$3,500 Notes: Width of clear opening is 26" (32" min). State: 1133B.2.2, 1133B.2.3 Federal: 4.13.5 8 - 12 Door/Gate Priority: 2 Adjust door closer \$100 Notes: Operating effort is 13 lbs (5 lbs max). State: 1133B.2.5 Federal: 4.13.11 Enlarge door opening \$3,500 Notes: Width of clear opening is 26" (32" min). State: 1133B.2.2, 1133B.2.3	Federal: 4.13.11		
State: 1133B.2.2, 1133B.2.3 Federal: 4.13.5 8-11 Door/Gate Priority: 2 Adjust door closer \$100 Notes: Operating effort is 11 lbs (5 lbs max). State: 1133B.2.5 Federal: 4.13.11 Enlarge door opening \$3,500 Notes: Width of clear opening is 26" (32" min). State: 1133B.2.2, 1133B.2.3 Federal: 4.13.5 8-12 Door/Gate Priority: 2 Adjust door closer \$100 Notes: Operating effort is 13 lbs (5 lbs max). State: 1133B.2.5 Federal: 4.13.11 Enlarge door opening \$3,500 Notes: Width of clear opening is 26" (32" min). State: 1133B.2.2, 1133B.2.3	Enlarge door opening		\$3,500
Federal: 4.13.5 8 - 11 Door/Gate Priority: 2 Adjust door closer \$100 Notes: Operating effort is 11 lbs (5 lbs max). \$100 State: 1133B.2.5 \$100 Federal: 4.13.11 \$100 Enlarge door opening \$3,500 Notes: Width of clear opening is 26" (32" min). \$100 State: 1133B.2.2, 1133B.2.3 \$100 Notes: Operating effort is 13 lbs (5 lbs max). \$100 Notes: Operating effort is 13 lbs (5 lbs max). \$100 State: 1133B.2.5 \$100 Federal: 4.13.11 \$100 Enlarge door opening \$3,500 Notes: Width of clear opening is 26" (32" min). \$3,500 Notes: Width of clear opening is 26" (32" min). \$3,500	Notes: Width of clear opening is 26" (32" min).		
8 - 11 Door/Gate Priority: 2 Adjust door closer \$100 Notes: Operating effort is 11 lbs (5 lbs max). State: 1133B.2.5 Federal: 4.13.11 Enlarge door opening \$3,500 Notes: Width of clear opening is 26" (32" min). State: 1133B.2.2, 1133B.2.3 Federal: 4.13.5 3 - 12 Door/Gate Priority: 2 Adjust door closer \$100 Notes: Operating effort is 13 lbs (5 lbs max). State: 1133B.2.5 Federal: 4.13.11 Enlarge door opening \$3,500 Notes: Width of clear opening is 26" (32" min). State: 1133B.2.2, 1133B.2.3	State: 1133B.2.2, 1133B.2.3		
Adjust door closer \$100 Notes: Operating effort is 11 lbs (5 lbs max). State: 1133B.2.5 Federal: 4.13.11 Enlarge door opening \$3,500 Notes: Width of clear opening is 26" (32" min). State: 1133B.2.2, 1133B.2.3 Federal: 4.13.5 8 - 12 Door/Gate Priority: 2 Adjust door closer \$100 Notes: Operating effort is 13 lbs (5 lbs max). State: 1133B.2.5 Federal: 4.13.11 Enlarge door opening \$3,500 Notes: Width of clear opening is 26" (32" min). State: 1133B.2.2, 1133B.2.3	Federal: 4.13.5		
Notes: Operating effort is 11 lbs (5 lbs max). State: 1133B.2.5 Federal: 4.13.11 Enlarge door opening \$3,500 Notes: Width of clear opening is 26" (32" min). State: 1133B.2.2, 1133B.2.3 Federal: 4.13.5 8 - 12 Door/Gate Priority: 2 Adjust door closer \$100 Notes: Operating effort is 13 lbs (5 lbs max). State: 1133B.2.5 Federal: 4.13.11 Enlarge door opening \$3,500 Notes: Width of clear opening is 26" (32" min). State: 1133B.2.2, 1133B.2.3	8 - 11 Door/Gate	Priority: 2	
State: 1133B.2.5 Federal: 4.13.11 Enlarge door opening \$3,500 Notes: Width of clear opening is 26" (32" min). State: 1133B.2.2, 1133B.2.3 Federal: 4.13.5 8 - 12 Door/Gate Priority: 2 Adjust door closer \$100 Notes: Operating effort is 13 lbs (5 lbs max). State: 1133B.2.5 Federal: 4.13.11 Enlarge door opening \$3,500 Notes: Width of clear opening is 26" (32" min). State: 1133B.2.2, 1133B.2.3	Adjust door closer		\$100
Enlarge door opening \$3,500 Notes: Width of clear opening is 26" (32" min). State: 1133B.2.2, 1133B.2.3 Federal: 4.13.5 8 - 12 Door/Gate Priority: 2 Adjust door closer \$100 Notes: Operating effort is 13 lbs (5 lbs max). State: 1133B.2.5 Federal: 4.13.11 Enlarge door opening \$3,500 Notes: Width of clear opening is 26" (32" min). State: 1133B.2.2, 1133B.2.3	Notes: Operating effort is 11 lbs (5 lbs max).		
Enlarge door opening \$3,500 Notes: Width of clear opening is 26" (32" min). State: 1133B.2.2, 1133B.2.3 Federal: 4.13.5 8 - 12 Door/Gate Priority: 2 Adjust door closer \$100 Notes: Operating effort is 13 lbs (5 lbs max). State: 1133B.2.5 Federal: 4.13.11 Enlarge door opening \$3,500 Notes: Width of clear opening is 26" (32" min). State: 1133B.2.2, 1133B.2.3	State: 1133B.2.5		
Notes: Width of clear opening is 26" (32" min). State: 1133B.2.2, 1133B.2.3 Federal: 4.13.5 8 - 12 Door/Gate Priority: 2 Adjust door closer \$100 Notes: Operating effort is 13 lbs (5 lbs max). State: 1133B.2.5 Federal: 4.13.11 Enlarge door opening \$3,500 Notes: Width of clear opening is 26" (32" min). State: 1133B.2.2, 1133B.2.3	Federal: 4.13.11		
State: 1133B.2.2, 1133B.2.3 Federal: 4.13.5 8 - 12 Door/Gate Priority: 2 Adjust door closer \$100 Notes: Operating effort is 13 lbs (5 lbs max). State: 1133B.2.5 Federal: 4.13.11 Enlarge door opening \$3,500 Notes: Width of clear opening is 26" (32" min). State: 1133B.2.2, 1133B.2.3	Enlarge door opening		\$3,500
Federal: 4.13.5 8 - 12 Door/Gate Priority: 2 Adjust door closer \$100 Notes: Operating effort is 13 lbs (5 lbs max). State: 1133B.2.5 Federal: 4.13.11 Enlarge door opening \$3,500 Notes: Width of clear opening is 26" (32" min). State: 1133B.2.2, 1133B.2.3	Notes: Width of clear opening is 26" (32" min).		
8 - 12 Door/Gate Priority: 2 Adjust door closer \$100 Notes: Operating effort is 13 lbs (5 lbs max). State: 1133B.2.5 Federal: 4.13.11 Enlarge door opening \$3,500 Notes: Width of clear opening is 26" (32" min). State: 1133B.2.2, 1133B.2.3	State: 1133B.2.2, 1133B.2.3		
Adjust door closer \$100 Notes: Operating effort is 13 lbs (5 lbs max). State: 1133B.2.5 Federal: 4.13.11 Enlarge door opening \$3,500 Notes: Width of clear opening is 26" (32" min). State: 1133B.2.2, 1133B.2.3	Federal: 4.13.5		
Notes: Operating effort is 13 lbs (5 lbs max). State: 1133B.2.5 Federal: 4.13.11 Enlarge door opening \$3,500 Notes: Width of clear opening is 26" (32" min). State: 1133B.2.2, 1133B.2.3	8 - 12 Door/Gate	Priority: 2	
State: 1133B.2.5 Federal: 4.13.11 Enlarge door opening \$3,500 Notes: Width of clear opening is 26" (32" min). State: 1133B.2.2, 1133B.2.3	Adjust door closer		\$100
Federal: 4.13.11 Enlarge door opening \$3,500 Notes: Width of clear opening is 26" (32" min). State: 1133B.2.2, 1133B.2.3	Notes: Operating effort is 13 lbs (5 lbs max).		
Enlarge door opening \$3,500 Notes: Width of clear opening is 26" (32" min). State: 1133B.2.2, 1133B.2.3	State: 1133B.2.5		
Notes: Width of clear opening is 26" (32" min). State: 1133B.2.2, 1133B.2.3	Federal: 4.13.11		
State: 1133B.2.2, 1133B.2.3	Enlarge door opening		\$3,500
•	Notes: Width of clear opening is 26" (32" min).		
Federal: 4.13.5	State: 1133B.2.2, 1133B.2.3		
	Federal: 4.13.5		

Floor Balcony	
8 - 13 Door/Gate	Priority: 2
Adjust door closer	\$100
Notes: Operating effort is 15 lbs (5 lbs max).	
State: 1133B.2.5	
Federal: 4.13.11	
Enlarge door opening	\$3,500
Notes: Width of clear opening is 26" (32" min).	
State: 1133B.2.2, 1133B.2.3	
Federal: 4.13.5	
Install or modify permanent room signs	\$250
Notes: There is an exit sign but Braille is not provided.	
State: -	
Federal: 1117B.5.7, 4.30.6	
Provide or modify door kickplate	\$100
Notes: Doorstop is mounted on kickplate.	
State: 1133B.2.6	
Federal: -	
8 - 14 Door/Gate	Priority: 2
Adjust door closer	\$100
Notes: Operating effort is 15 lbs (5 lbs max).	
State: 1133B.2.5	
Federal: 4.13.11	
Enlarge door opening	\$3,500
Notes: Width of clear opening is 26" (32" min).	
State: 1133B.2.2, 1133B.2.3	
Federal: 4.13.5	
Provide or modify door kickplate	\$100
Notes: Doorstop is mounted on kickplate.	
State: 1133B.2.6	
Federal: -	

Floor Balcony	
8 - 15 Door/Gate	Priority: 2
Adjust door closer	\$100
Notes: Operating effort is 13 lbs (5 lbs max).	
State: 1133B.2.5	
Federal: 4.13.11	
Enlarge door opening	\$3,500
Notes: Width of clear opening is 26" (32" min).	
State: 1133B.2.2, 1133B.2.3	
Federal: 4.13.5	
Provide or modify door kickplate	\$100
Notes: Doorstop is mounted on kickplate.	
State: 1133B.2.6	
Federal: -	
8 - 16 Door/Gate	Priority: 2
Adjust door closer	\$100
Notes: Operating effort is 10 lbs (5 lbs max).	
\.	
State: 1133B.2.5	
- -	
State: 1133B.2.5	\$3,500
State: 1133B.2.5 Federal: 4.13.11	\$3,500
State: 1133B.2.5 Federal: 4.13.11 Enlarge door opening	\$3,500
State: 1133B.2.5 Federal: 4.13.11 Enlarge door opening Notes: Width of clear opening is 26" (32" min).	\$3,500
State: 1133B.2.5 Federal: 4.13.11 Enlarge door opening Notes: Width of clear opening is 26" (32" min). State: 1133B.2.2, 1133B.2.3	\$3,500 \$100
State: 1133B.2.5 Federal: 4.13.11 Enlarge door opening Notes: Width of clear opening is 26" (32" min). State: 1133B.2.2, 1133B.2.3 Federal: 4.13.5	
State: 1133B.2.5 Federal: 4.13.11 Enlarge door opening Notes: Width of clear opening is 26" (32" min). State: 1133B.2.2, 1133B.2.3 Federal: 4.13.5 Provide or modify door kickplate	

Floor Balcony	
8 - 17 Door/Gate Priority: 2	
Adjust door closer	\$100
Notes: Operating effort is 10 lbs (5 lbs max).	
State: 1133B.2.5	
Federal: 4.13.11	
Enlarge door opening	\$3,500
Notes: Width of clear opening is 26" (32" min).	
State: 1133B.2.2, 1133B.2.3	
Federal: 4.13.5	
Provide or modify door kickplate	\$100
Notes: Doorstop is mounted on kickplate.	
State: 1133B.2.6	
Federal: -	
Install or modify permanent room signs	\$250
Notes: There is an exit sign but Braille is not provided.	
State: -	
Federal: 1117B.5.7, 4.30.6	
8 - 18 Door/Gate Priority: 2	
Adjust door closer	\$100
Notes: Operating effort is 7 lbs (5 lbs max).	
State: 1133B.2.5	
Federal: 4.13.11	
Enlarge door opening	\$3,500
Notes: Width of clear opening is 26" (32" min).	
State: 1133B.2.2, 1133B.2.3	
Federal: 4.13.5	
Provide or modify door kickplate	\$100
Notes: Doorstop is mounted on kickplate.	
State: 1133B.2.6	
Federal: -	

Floor Balcony	
8 - 19 Door/Gate	Priority: 2
Adjust door closer	\$100
Notes: Operating effort is 13 lbs (5 lbs max).	
State: 1133B.2.5	
Federal: 4.13.11	
Enlarge door opening	\$3,500
Notes: Width of clear opening is 26" (32" min).	
State: 1133B.2.2, 1133B.2.3	
Federal: 4.13.5	
Provide or modify door kickplate	\$100
Notes: Doorstop is mounted on kickplate.	
State: 1133B.2.6	
Federal: -	
8 - 20 Door/Gate	Priority: 2
Adjust door closer	\$100
Notes: Operating effort is 6 lbs (5 lbs max).	
Notes. Operating enorms of this (5 this max).	
State: 1133B.2.5	
,	
State: 1133B.2.5	\$3,500
State: 1133B.2.5 Federal: 4.13.11	\$3,500
State: 1133B.2.5 Federal: 4.13.11 Enlarge door opening	\$3,500
State: 1133B.2.5 Federal: 4.13.11 Enlarge door opening Notes: Width of clear opening is 26" (32" min).	\$3,500
State: 1133B.2.5 Federal: 4.13.11 Enlarge door opening Notes: Width of clear opening is 26" (32" min). State: 1133B.2.2, 1133B.2.3	\$3,500 \$100
State: 1133B.2.5 Federal: 4.13.11 Enlarge door opening Notes: Width of clear opening is 26" (32" min). State: 1133B.2.2, 1133B.2.3 Federal: 4.13.5	
State: 1133B.2.5 Federal: 4.13.11 Enlarge door opening Notes: Width of clear opening is 26" (32" min). State: 1133B.2.2, 1133B.2.3 Federal: 4.13.5 Provide or modify door kickplate	

Floor Balcony		
8 - 21 Door/Gate	Priority: 2	
Adjust door closer		\$100
Notes: Operating effort is 10 lbs (5 lbs max).		
State: 1133B.2.5		
Federal: 4.13.11		
Provide or modify door kickplate		\$100
Notes: Doorstop is mounted on kickplate.		
State: 1133B.2.6		
Federal: -		
Install or modify permanent room signs		\$250
Notes: There is an exit sign but Braille is not provided.		
State: -		
Federal: 1117B.5.7, 4.30.6		
8 - 22 Door/Gate	Priority: 2	
Provide or modify door kickplate		\$100
Notes: Doorstop is mounted on kickplate.		
State: 1133B.2.6		
Federal: -		
8 - 23 Door/Gate	Priority: 2	
Adjust door closer		\$100
Notes: Operating effort is 9 lbs (5 lbs max).		
State: 1133B.2.5		
Federal: 4.13.11		
Provide or modify door kickplate		\$100
Notes: Doorstop is mounted on kickplate.		
State: 1133B.2.6		
Federal: -		
8 - 24 Door/Gate	Priority: 2	
Adjust door closer		\$100
Notes: Operating effort is 10 lbs (5 lbs max).		
State: 1133B.2.5		
Federal: 4.13.11		

8 - 25 Door/Gate Priority: 2 Adjust door closer \$100 Notes: Operating effort is 11 lbs (5 lbs max). State: 1133B.2.5 Federal: 4.13.11 Install or modify permanent room signs \$250 Notes: There is an exit sign but Braille is not provided. State: - Federal: 1117B.5.7, 4.30.6 Provide or modify door kickplate \$100 Notes: Doorstop is mounted on kickplate. State: 1133B.2.6 Federal: - 8 - 26 Door/Gate Priority: 2 Adjust door closer \$100 Notes: Operating effort is 14 lbs (5 lbs max). State: 1133B.2.5 Federal: 4.13.11 Provide or modify door kickplate \$100 Notes: Doorstop is mounted on kickplate. State: 1133B.2.6 Federal: - 8 - 27 Door/Gate Priority: 2
Notes: Operating effort is 11 lbs (5 lbs max). State: 1133B.2.5 Federal: 4.13.11 Install or modify permanent room signs \$250 Notes: There is an exit sign but Braille is not provided. State: - Federal: 1117B.5.7, 4.30.6 Provide or modify door kickplate \$100 Notes: Doorstop is mounted on kickplate. State: 1133B.2.6 Federal: - 8 - 26 Door/Gate Priority: 2 Adjust door closer \$100 Notes: Operating effort is 14 lbs (5 lbs max). State: 1133B.2.5 Federal: 4.13.11 Provide or modify door kickplate \$100 Notes: Doorstop is mounted on kickplate. State: 1133B.2.6 Federal: 4.13.11 Provide or modify door kickplate \$100 Notes: Doorstop is mounted on kickplate. State: 1133B.2.6 Federal: - 8 - 27 Door/Gate Priority: 2
State: 1133B.2.5 Federal: 4.13.11 Install or modify permanent room signs \$250 Notes: There is an exit sign but Braille is not provided. State: - Federal: 1117B.5.7, 4.30.6 Provide or modify door kickplate \$100 Notes: Doorstop is mounted on kickplate. State: 1133B.2.6 Federal: - 8 - 26 Door/Gate Priority: 2 Adjust door closer \$100 Notes: Operating effort is 14 lbs (5 lbs max). State: 1133B.2.5 Federal: 4.13.11 Provide or modify door kickplate \$100 Notes: Doorstop is mounted on kickplate. State: 1133B.2.6 Federal: - 8 - 27 Door/Gate Priority: 2
Install or modify permanent room signs \$250 Notes: There is an exit sign but Braille is not provided. State: - Federal: 1117B.5.7, 4.30.6 Provide or modify door kickplate \$100 Notes: Doorstop is mounted on kickplate. State: 1133B.2.6 Federal: - 8 - 26 Door/Gate Priority: 2 Adjust door closer \$100 Notes: Operating effort is 14 lbs (5 lbs max). State: 1133B.2.5 Federal: 4.13.11 Provide or modify door kickplate \$100 Notes: Doorstop is mounted on kickplate. \$100 State: 1133B.2.5 Federal: 4.13.11 Provide or modify door kickplate \$100 Notes: Doorstop is mounted on kickplate. State: 1133B.2.6 Federal: - 8 - 27 Door/Gate Priority: 2
Install or modify permanent room signs Notes: There is an exit sign but Braille is not provided. State: - Federal: 1117B.5.7, 4.30.6 Provide or modify door kickplate \$100 Notes: Doorstop is mounted on kickplate. State: 1133B.2.6 Federal: - 8 - 26 Door/Gate Priority: 2 Adjust door closer \$100 Notes: Operating effort is 14 lbs (5 lbs max). State: 1133B.2.5 Federal: 4.13.11 Provide or modify door kickplate \$100 Notes: Doorstop is mounted on kickplate. State: 1133B.2.6 Federal: - 8 - 27 Door/Gate Priority: 2
Notes: There is an exit sign but Braille is not provided. State: - Federal: 1117B.5.7, 4.30.6 Provide or modify door kickplate \$100 Notes: Doorstop is mounted on kickplate. State: 1133B.2.6 Federal: - 8 - 26 Door/Gate Priority: 2 Adjust door closer \$100 Notes: Operating effort is 14 lbs (5 lbs max). State: 1133B.2.5 Federal: 4.13.11 Provide or modify door kickplate \$100 Notes: Doorstop is mounted on kickplate. State: 1133B.2.6 Federal: - 8 - 27 Door/Gate Priority: 2
State: - Federal: 1117B.5.7, 4.30.6 Provide or modify door kickplate \$100 Notes: Doorstop is mounted on kickplate. State: 1133B.2.6 Federal: - 8 - 26 Door/Gate Priority: 2 Adjust door closer \$100 Notes: Operating effort is 14 lbs (5 lbs max). State: 1133B.2.5 Federal: 4.13.11 Provide or modify door kickplate \$100 Notes: Doorstop is mounted on kickplate. State: 1133B.2.6 Federal: - 8 - 27 Door/Gate Priority: 2
Federal: 1117B.5.7, 4.30.6 Provide or modify door kickplate \$100 Notes: Doorstop is mounted on kickplate. State: 1133B.2.6 Federal: - 8 - 26 Door/Gate Priority: 2 Adjust door closer \$100 Notes: Operating effort is 14 lbs (5 lbs max). State: 1133B.2.5 Federal: 4.13.11 Provide or modify door kickplate \$100 Notes: Doorstop is mounted on kickplate. State: 1133B.2.6 Federal: - 8 - 27 Door/Gate Priority: 2
Provide or modify door kickplate \$100 Notes: Doorstop is mounted on kickplate. State: 1133B.2.6 Federal: - 8 - 26 Door/Gate Priority: 2 Adjust door closer \$100 Notes: Operating effort is 14 lbs (5 lbs max). State: 1133B.2.5 Federal: 4.13.11 Provide or modify door kickplate \$100 Notes: Doorstop is mounted on kickplate. State: 1133B.2.6 Federal: - 8 - 27 Door/Gate Priority: 2
Notes: Doorstop is mounted on kickplate. State: 1133B.2.6 Federal: - 8 - 26 Door/Gate Priority: 2 Adjust door closer \$100 Notes: Operating effort is 14 lbs (5 lbs max). State: 1133B.2.5 Federal: 4.13.11 Provide or modify door kickplate \$100 Notes: Doorstop is mounted on kickplate. State: 1133B.2.6 Federal: - 8 - 27 Door/Gate Priority: 2
State: 1133B.2.6 Federal: - 8 - 26 Door/Gate Priority: 2 Adjust door closer \$100 Notes: Operating effort is 14 lbs (5 lbs max). State: 1133B.2.5 Federal: 4.13.11 Provide or modify door kickplate \$100 Notes: Doorstop is mounted on kickplate. State: 1133B.2.6 Federal: - 8 - 27 Door/Gate Priority: 2
Federal: - 8 - 26 Door/Gate Priority: 2 Adjust door closer \$100 Notes: Operating effort is 14 lbs (5 lbs max). State: 1133B.2.5 Federal: 4.13.11 Provide or modify door kickplate \$100 Notes: Doorstop is mounted on kickplate. State: 1133B.2.6 Federal: - 8 - 27 Door/Gate Priority: 2
8 - 26 Door/Gate Priority: 2 Adjust door closer \$100 Notes: Operating effort is 14 lbs (5 lbs max). State: 1133B.2.5 Federal: 4.13.11 Provide or modify door kickplate \$100 Notes: Doorstop is mounted on kickplate. State: 1133B.2.6 Federal: - 8 - 27 Door/Gate Priority: 2
Adjust door closer Notes: Operating effort is 14 lbs (5 lbs max). State: 1133B.2.5 Federal: 4.13.11 Provide or modify door kickplate \$100 Notes: Doorstop is mounted on kickplate. State: 1133B.2.6 Federal: - 8 - 27 Door/Gate Priority: 2
Notes: Operating effort is 14 lbs (5 lbs max). State: 1133B.2.5 Federal: 4.13.11 Provide or modify door kickplate \$100 Notes: Doorstop is mounted on kickplate. State: 1133B.2.6 Federal: - 8 - 27 Door/Gate Priority: 2
State: 1133B.2.5 Federal: 4.13.11 Provide or modify door kickplate \$100 Notes: Doorstop is mounted on kickplate. State: 1133B.2.6 Federal: - 8 - 27 Door/Gate Priority: 2
Federal: 4.13.11 Provide or modify door kickplate \$100 Notes: Doorstop is mounted on kickplate. State: 1133B.2.6 Federal: - 8 - 27 Door/Gate Priority: 2
Provide or modify door kickplate \$100 Notes: Doorstop is mounted on kickplate. State: 1133B.2.6 Federal: - 8 - 27 Door/Gate Priority: 2
Notes: Doorstop is mounted on kickplate. State: 1133B.2.6 Federal: - 8 - 27 Door/Gate Priority: 2
State: 1133B.2.6 Federal: - 8 - 27 Door/Gate Priority: 2
Federal: - 8 - 27 Door/Gate Priority: 2
8 - 27 Door/Gate Priority: 2
•
Adjust door closer \$100
Notes: Operating effort is 10 lbs (5 lbs max).
State: 1133B.2.5
Federal: 4.13.11
Provide or modify door kickplate \$100
Notes: Doorstop is mounted on kickplate.
State: 1133B.2.6
Federal: -

Floor Balcony		
8 - 28 Door/Gate	Priority: 2	
Adjust door closer		\$100
Notes: Operating effort is 7 lbs (5 lbs max).		
State: 1133B.2.5		
Federal: 4.13.11		
Provide or modify door kickplate		\$100
Notes: Doorstop is mounted on kickplate.		
State: 1133B.2.6		
Federal: -		
8 - 29 Door/Gate	Priority: 2	
Enlarge door opening		\$3,500
Notes: Width of clear opening is 28-1/2" (32" min).		
State: 1133B.2.2, 1133B.2.3		
Federal: 4.13.5		
Adjust door closer		\$100
Notes: Operating effort is 13 lbs (5 lbs max).		
State: 1133B.2.5		
Federal: 4.13.11		
Install or modify permanent room signs		\$250
Notes: There is an exit sign but Braille is not provided.		
State: -		
Federal: 1117B.5.7, 4.30.6		
8 - 30 Door/Gate	Priority: 2	
Enlarge door opening		\$3,500
Notes: Width of clear opening is 28-1/2" (32" min).		
State: 1133B.2.2, 1133B.2.3		
Federal: 4.13.5		
Adjust door closer		\$100
Notes: Operating effort is 14 lbs (5 lbs max).		
State: 1133B.2.5		
Federal: 4.13.11		

Sample	Floor Balcony		
Notes: Width of clear opening is 28-1/2" (32" min). State: 1133B.2.2, 1133B.2.3 Federal: 4.13.5 Adjust door closer \$100 Notes: Operating effort is 12 lbs (5 lbs max). State: 1133B.2.5 Federal: 4.13.11 8 - 32 Door/Gate Priority: 2 Enlarge door opening \$3,500 Notes: Width of clear opening is 28-1/2" (32" min). State: 1133B.2.2, 1133B.2.3 Federal: 4.13.5 Adjust door closer \$100 Notes: Operating effort is 13 lbs (5 lbs max). State: 1133B.2.5 Federal: 4.13.11 8 - 33 Door/Gate Priority: 2 Enlarge door opening \$3,500 Notes: Width of clear opening is 28-1/2" (32" min). State: 1133B.2.5 Federal: 4.13.15 Adjust door closer Priority: 2 Enlarge door opening \$3,500 Notes: Width of clear opening is 28-1/2" (32" min). State: 1133B.2.2, 1133B.2.3 Federal: 4.13.5 Adjust door closer \$100 Notes: Operating effort is 14 lbs (5 lbs max). State: 1133B.2.5 Federal: 4.13.5 Adjust door closer \$100 Notes: Operating effort is 14 lbs (5 lbs max). State: 1133B.2.5 Federal: 4.13.11 Install or modify permanent room signs \$250 Notes: There is an exit sign but Braille is not provided.		Priority: 2	
State: 1133B.2.2, 1133B.2.3 Federal: 4.13.5 Adjust door closer \$100 Notes: Operating effort is 12 lbs (5 lbs max). State: 1133B.2.5 Federal: 4.13.11 8 - 32 Door/Gate Priority: 2 Enlarge door opening \$3,500 Notes: Width of clear opening is 28-1/2" (32" min). State: 1133B.2.2, 1133B.2.3 Federal: 4.13.5 Adjust door closer \$100 Notes: Operating effort is 13 lbs (5 lbs max). State: 1133B.2.5 Federal: 4.13.11 8 - 33 Door/Gate Priority: 2 Enlarge door opening \$3,500 Notes: Width of clear opening is 28-1/2" (32" min). State: 1133B.2.2, 1133B.2.3 Federal: 4.13.5 Adjust door closer \$100 Notes: Width of clear opening is 28-1/2" (32" min). State: 1133B.2.2, 1133B.2.3 Federal: 4.13.5 Adjust door closer \$100 Notes: Operating effort is 14 lbs (5 lbs max). State: 1133B.2.5 Federal: 4.13.11 Install or modify permanent room signs \$250 Notes: There is an exit sign but Braille is not provided. State: -	Enlarge door opening		\$3,500
Federal: 4.13.5 Adjust door closer \$100 Notes: Operating effort is 12 lbs (5 lbs max). State: 1133B.2.5 Federal: 4.13.11 8-32 Door/Gate Priority: 2 Enlarge door opening \$3,500 Notes: Width of clear opening is 28-1/2" (32" min). State: 1133B.2.2, 1133B.2.3 Federal: 4.13.5 Adjust door closer \$100 Notes: Operating effort is 13 lbs (5 lbs max). State: 1133B.2.5 Federal: 4.13.11 8 - 33 Door/Gate Priority: 2 Enlarge door opening \$3,500 Notes: Width of clear opening is 28-1/2" (32" min). State: 1133B.2.2, 1133B.2.3 Federal: 4.13.5 Adjust door closer \$100 Notes: Operating effort is 14 lbs (5 lbs max). State: 1133B.2.5 Federal: 4.13.11 Install or modify permanent room signs \$250 Notes: There is an exit sign but Braille is not provided.	Notes: Width of clear opening is 28-1/2" (32" min).		
Adjust door closer Notes: Operating effort is 12 lbs (5 lbs max). State: 1133B.2.5 Federal: 4.13.11 8 - 32 Door/Gate Priority: 2 Enlarge door opening \$3,500 Notes: Width of clear opening is 28-1/2" (32" min). State: 1133B.2.2, 1133B.2.3 Federal: 4.13.5 Adjust door closer \$100 Notes: Operating effort is 13 lbs (5 lbs max). State: 1133B.2.5 Federal: 4.13.11 8 - 33 Door/Gate Priority: 2 Enlarge door opening \$3,500 Notes: Width of clear opening is 28-1/2" (32" min). State: 1133B.2.5 Federal: 4.13.11 8 - 33 Door/Gate Priority: 2 Enlarge door opening \$3,500 Notes: Width of clear opening is 28-1/2" (32" min). State: 1133B.2.2, 1133B.2.3 Federal: 4.13.5 Adjust door closer \$100 Notes: Operating effort is 14 lbs (5 lbs max). State: 1133B.2.5 Federal: 4.13.11 Install or modify permanent room signs \$250 Notes: There is an exit sign but Braille is not provided. State: -	State: 1133B.2.2, 1133B.2.3		
Notes: Operating effort is 12 lbs (5 lbs max). State: 1133B.2.5 Federal: 4.13.11 8 - 32 Door/Gate Priority: 2 Enlarge door opening \$3,500 Notes: Width of clear opening is 28-1/2" (32" min). State: 1133B.2.2, 1133B.2.3 Federal: 4.13.5 Adjust door closer \$100 Notes: Operating effort is 13 lbs (5 lbs max). State: 1133B.2.5 Federal: 4.13.11 8 - 33 Door/Gate Priority: 2 Enlarge door opening \$3,500 Notes: Width of clear opening is 28-1/2" (32" min). State: 1133B.2.2, 1133B.2.3 Federal: 4.13.5 Adjust door closer \$100 Notes: Width of clear opening is 28-1/2" (32" min). State: 1133B.2.2, 1133B.2.3 Federal: 4.13.5 Adjust door closer \$100 Notes: Operating effort is 14 lbs (5 lbs max). State: 1133B.2.5 Federal: 4.13.11 Install or modify permanent room signs \$250 Notes: There is an exit sign but Braille is not provided. State: -	Federal: 4.13.5		
State: 1133B.2.5 Federal: 4.13.11 8 - 32	Adjust door closer		\$100
Priority: 2 Priority: 2 Priority: 2	Notes: Operating effort is 12 lbs (5 lbs max).		
## B-32 Door/Gate	State: 1133B.2.5		
Enlarge door opening \$3,500 Notes: Width of clear opening is 28-1/2" (32" min). State: 1133B.2.2, 1133B.2.3 Federal: 4.13.5 Adjust door closer \$100 Notes: Operating effort is 13 lbs (5 lbs max). State: 1133B.2.5 Federal: 4.13.11 8 - 33 Door/Gate Priority: 2 Enlarge door opening \$3,500 Notes: Width of clear opening is 28-1/2" (32" min). State: 1133B.2.2, 1133B.2.3 Federal: 4.13.5 Adjust door closer \$100 Notes: Operating effort is 14 lbs (5 lbs max). State: 1133B.2.5 Federal: 4.13.11 Install or modify permanent room signs \$250 Notes: There is an exit sign but Braille is not provided. State: -	Federal: 4.13.11		
Notes: Width of clear opening is 28-1/2" (32" min). State: 1133B.2.2, 1133B.2.3 Federal: 4.13.5 Adjust door closer \$100 Notes: Operating effort is 13 lbs (5 lbs max). State: 1133B.2.5 Federal: 4.13.11 8 - 33 Door/Gate Priority: 2 Enlarge door opening \$3,500 Notes: Width of clear opening is 28-1/2" (32" min). State: 1133B.2.2, 1133B.2.3 Federal: 4.13.5 Adjust door closer \$100 Notes: Operating effort is 14 lbs (5 lbs max). State: 1133B.2.5 Federal: 4.13.11 Install or modify permanent room signs \$250 Notes: There is an exit sign but Braille is not provided. State: -	8 - 32 Door/Gate	Priority: 2	
State: 1133B.2.2, 1133B.2.3 Federal: 4.13.5 Adjust door closer \$100 Notes: Operating effort is 13 lbs (5 lbs max). State: 1133B.2.5 Federal: 4.13.11 8 - 33 Door/Gate Priority: 2 Enlarge door opening \$3,500 Notes: Width of clear opening is 28-1/2" (32" min). State: 1133B.2.2, 1133B.2.3 Federal: 4.13.5 Adjust door closer \$100 Notes: Operating effort is 14 lbs (5 lbs max). State: 1133B.2.5 Federal: 4.13.11 Install or modify permanent room signs \$250 Notes: There is an exit sign but Braille is not provided. State: -	Enlarge door opening		\$3,500
### Adjust door closer	Notes: Width of clear opening is 28-1/2" (32" min).		
Adjust door closer \$100 Notes: Operating effort is 13 lbs (5 lbs max). State: 1133B.2.5 Federal: 4.13.11 8 - 33 Door/Gate Priority: 2 Enlarge door opening \$3,500 Notes: Width of clear opening is 28-1/2" (32" min). State: 1133B.2.2, 1133B.2.3 Federal: 4.13.5 Adjust door closer \$100 Notes: Operating effort is 14 lbs (5 lbs max). State: 1133B.2.5 Federal: 4.13.11 Install or modify permanent room signs \$250 Notes: There is an exit sign but Braille is not provided. State: -	State: 1133B.2.2, 1133B.2.3		
Notes: Operating effort is 13 lbs (5 lbs max). State: 1133B.2.5 Federal: 4.13.11 8 - 33 Door/Gate Priority: 2 Enlarge door opening \$3,500 Notes: Width of clear opening is 28-1/2" (32" min). State: 1133B.2.2, 1133B.2.3 Federal: 4.13.5 Adjust door closer \$100 Notes: Operating effort is 14 lbs (5 lbs max). State: 1133B.2.5 Federal: 4.13.11 Install or modify permanent room signs \$250 Notes: There is an exit sign but Braille is not provided. State: -	Federal: 4.13.5		
State: 1133B.2.5 Federal: 4.13.11 8 - 33 Door/Gate Priority: 2 Enlarge door opening \$3,500 Notes: Width of clear opening is 28-1/2" (32" min). State: 1133B.2.2, 1133B.2.3 Federal: 4.13.5 Adjust door closer \$100 Notes: Operating effort is 14 lbs (5 lbs max). State: 1133B.2.5 Federal: 4.13.11 Install or modify permanent room signs \$250 Notes: There is an exit sign but Braille is not provided. State: -	Adjust door closer		\$100
## Federal: 4.13.11 8 - 33 Door/Gate	Notes: Operating effort is 13 lbs (5 lbs max).		
Enlarge door opening \$3,500 Notes: Width of clear opening is 28-1/2" (32" min). State: 1133B.2.2, 1133B.2.3 Federal: 4.13.5 Adjust door closer \$100 Notes: Operating effort is 14 lbs (5 lbs max). State: 1133B.2.5 Federal: 4.13.11 Install or modify permanent room signs \$250 Notes: There is an exit sign but Braille is not provided. State: -	State: 1133B.2.5		
Enlarge door opening \$3,500 Notes: Width of clear opening is 28-1/2" (32" min). State: 1133B.2.2, 1133B.2.3 Federal: 4.13.5 Adjust door closer \$100 Notes: Operating effort is 14 lbs (5 lbs max). State: 1133B.2.5 Federal: 4.13.11 Install or modify permanent room signs \$250 Notes: There is an exit sign but Braille is not provided. State: -	Federal: 4.13.11		
Notes: Width of clear opening is 28-1/2" (32" min). State: 1133B.2.2, 1133B.2.3 Federal: 4.13.5 Adjust door closer \$100 Notes: Operating effort is 14 lbs (5 lbs max). State: 1133B.2.5 Federal: 4.13.11 Install or modify permanent room signs \$250 Notes: There is an exit sign but Braille is not provided. State: -	8 - 33 Door/Gate	Priority: 2	
State: 1133B.2.2, 1133B.2.3 Federal: 4.13.5 Adjust door closer \$100 Notes: Operating effort is 14 lbs (5 lbs max). State: 1133B.2.5 Federal: 4.13.11 Install or modify permanent room signs \$250 Notes: There is an exit sign but Braille is not provided. State: -	Enlarge door opening		\$3,500
Adjust door closer \$100 Notes: Operating effort is 14 lbs (5 lbs max). State: 1133B.2.5 Federal: 4.13.11 Install or modify permanent room signs \$250 Notes: There is an exit sign but Braille is not provided. State: -	Notes: Width of clear opening is 28-1/2" (32" min).		
Adjust door closer Notes: Operating effort is 14 lbs (5 lbs max). State: 1133B.2.5 Federal: 4.13.11 Install or modify permanent room signs \$250 Notes: There is an exit sign but Braille is not provided. State: -	State: 1133B.2.2, 1133B.2.3		
Notes: Operating effort is 14 lbs (5 lbs max). State: 1133B.2.5 Federal: 4.13.11 Install or modify permanent room signs \$250 Notes: There is an exit sign but Braille is not provided. State: -	Federal: 4.13.5		
State: 1133B.2.5 Federal: 4.13.11 Install or modify permanent room signs \$250 Notes: There is an exit sign but Braille is not provided. State: -	Adjust door closer		\$100
Federal: 4.13.11 Install or modify permanent room signs \$250 Notes: There is an exit sign but Braille is not provided. State: -	Notes: Operating effort is 14 lbs (5 lbs max).		
Install or modify permanent room signs \$250 Notes: There is an exit sign but Braille is not provided. State: -	State: 1133B.2.5		
Notes: There is an exit sign but Braille is not provided. State: -	Federal: 4.13.11		
State: -	Install or modify permanent room signs		\$250
	Notes: There is an exit sign but Braille is not provided.		
Federal: 1117B.5.7, 4.30.6	State: -		
	Federal: 1117B.5.7, 4.30.6		

Floor Balcony		
8 - 34 Door/Gate	Priority: 2	
Enlarge door opening		\$3,500
Notes: Width of clear opening is 28-1/2" (32" min).		
State: 1133B.2.2, 1133B.2.3		
Federal: 4.13.5		
Adjust door closer		\$100
Notes: Operating effort is 17 lbs (5 lbs max).		
State: 1133B.2.5		
Federal: 4.13.11		
8 - 35 Door/Gate	Priority: 2	
Enlarge door opening		\$3,500
Notes: Width of clear opening is 28-1/2" (32" min).		
State: 1133B.2.2, 1133B.2.3		
Federal: 4.13.5		
Adjust door closer		\$100
Notes: Operating effort is 15 lbs (5 lbs max).		
State: 1133B.2.5		
Federal: 4.13.11		
8 - 36 Door/Gate	Priority: 2	
Enlarge door opening		\$3,500
Notes: Width of clear opening is 28-1/2" (32" min).		
State: 1133B.2.2, 1133B.2.3		
Federal: 4.13.5		
Adjust door closer		\$100
Notes: Operating effort is 13 lbs (5 lbs max).		
State: 1133B.2.5		
Federal: 4.13.11		

Floor Balcony		
8 - 37 Door/Gate	Priority: 2	
Enlarge door opening		\$3,500
Notes: Width of clear opening is 28-1/2" (32" min).		
State: 1133B.2.2, 1133B.2.3		
Federal: 4.13.5		
Adjust door closer		\$100
Notes: Operating effort is 14 lbs (5 lbs max).		
State: 1133B.2.5		
Federal: 4.13.11		
Install or modify permanent room signs		\$250
Notes: There is an exit sign but Braille is not provided.		
State: -		
Federal: 1117B.5.7, 4.30.6		
8 - 38 Door/Gate	Priority: 2	
Enlarge door opening		\$3,500
Notes: Width of clear opening is 28-1/2" (32" min).		
State: 1133B.2.2, 1133B.2.3		
Federal: 4.13.5		
Adjust door closer		\$100
Notes: Operating effort is 14 lbs (5 lbs max).		
State: 1133B.2.5		
Federal: 4.13.11		
8 - 39 Door/Gate	Priority: 2	
Enlarge door opening		\$3,500
Notes: Width of clear opening is 28-1/2" (32" min).		
State: 1133B.2.2, 1133B.2.3		
Federal: 4.13.5		
Adjust door closer		\$100
Notes: Operating effort is 14 lbs (5 lbs max).		
State: 1133B.2.5		
Federal: 4.13.11		

Floor Balcony		
8 - 40 Door/Gate	Priority: 2	
Enlarge door opening		\$3,500
Notes: Width of clear opening is 28-1/2" (32" min).		
State: 1133B.2.2, 1133B.2.3		
Federal: 4.13.5		
Adjust door closer		\$100
Notes: Operating effort is 14 lbs (5 lbs max).		
State: 1133B.2.5		
Federal: 4.13.11		
8 - 41 Door/Gate	Priority: 2	
Enlarge door opening		\$3,500
Notes: Width of clear opening is 28-1/2" (32" min).		
State: 1133B.2.2, 1133B.2.3		
Federal: 4.13.5		
Adjust door closer		\$100
Notes: Operating effort is 10 lbs (5 lbs max).		
State: 1133B.2.5		
Federal: 4.13.11		
Install or modify permanent room signs		\$250
Notes: There is an exit sign but Braille is not provided.		
State: -		
Federal: 1117B.5.7, 4.30.6		
8 - 42 Door/Gate	Priority: 2	
Enlarge door opening		\$3,500
Notes: Width of clear opening is 28-1/2" (32" min).		
State: 1133B.2.2, 1133B.2.3		
Federal: 4.13.5		
Adjust door closer		\$100
Notes: Operating effort is 23 lbs (5 lbs max).		
State: 1133B.2.5		
Federal: 4.13.11		

Floor Balcony		
8 - 43 Door/Gate	Priority: 2	
Enlarge door opening	•	\$3,500
Notes: Width of clear opening is 28-1/2" (32" min).		
State: 1133B.2.2, 1133B.2.3		
Federal: 4.13.5		
Adjust door closer		\$100
Notes: Operating effort is 14 lbs (5 lbs max).		
State: 1133B.2.5		
Federal: 4.13.11		
8 - 44 Door/Gate	Priority: 2	
Enlarge door opening		\$3,500
Notes: Width of clear opening is 28-1/2" (32" min).		
State: 1133B.2.2, 1133B.2.3		
Federal: 4.13.5		
Adjust door closer		\$100
Notes: Operating effort is 16 lbs (5 lbs max).		
State: 1133B.2.5		
Federal: 4.13.11		
8 - 45 Door/Gate	Priority: 2	
Enlarge door opening		\$3,500
Notes: Width of clear opening is 28-1/2" (32" min).		
State: 1133B.2.2, 1133B.2.3		
Federal: 4.13.5		
Adjust door closer		\$100
Notes: Operating effort is 11 lbs (5 lbs max).		
State: 1133B.2.5		
Federal: 4.13.11		
Provide or modify door kickplate		\$100
Notes: Doorstop is mounted on kickplate.		
State: 1133B.2.6		
Federal: -		
Install or modify permanent room signs		\$250
Notes: There is an exit sign but Braille is not provided.		
State: -		
Federal: 1117B.5.7, 4.30.6		

Floor Balcony	
8 - 46 Door/Gate Priority: 2	2
Enlarge door opening	\$3,500
Notes: Width of clear opening is 28-1/2" (32" min).	
State: 1133B.2.2, 1133B.2.3	
Federal: 4.13.5	
Adjust door closer	\$100
Notes: Operating effort is 10 lbs (5 lbs max).	
State: 1133B.2.5	
Federal: 4.13.11	
Provide or modify door kickplate	\$100
Notes: Doorstop is mounted on kickplate.	
State: 1133B.2.6	
Federal: -	
8 - 47 Door/Gate Priority: 2	2
Enlarge door opening	\$3,500
Notes: Width of clear opening is 28-1/2" (32" min).	
State: 1133B.2.2, 1133B.2.3	
Federal: 4.13.5	
	\$100
Adjust door closer	
Adjust door closer Notes: Operating effort is 10 lbs (5 lbs max).	
•	
Notes: Operating effort is 10 lbs (5 lbs max).	
Notes: Operating effort is 10 lbs (5 lbs max). State: 1133B.2.5	\$100
Notes: Operating effort is 10 lbs (5 lbs max). State: 1133B.2.5 Federal: 4.13.11	\$100
Notes: Operating effort is 10 lbs (5 lbs max). State: 1133B.2.5 Federal: 4.13.11 Provide or modify door kickplate	\$100

Floor Balcony	
8 - 48 Door/Gate Pr	iority:2
Enlarge door opening	\$3,500
Notes: Width of clear opening is 28-1/2" (32" min).	
State: 1133B.2.2, 1133B.2.3	
Federal: 4.13.5	
Adjust door closer	\$100
Notes: Operating effort is 9 lbs (5 lbs max).	
State: 1133B.2.5	
Federal: 4.13.11	
Provide or modify door kickplate	\$100
Notes: Doorstop is mounted on kickplate.	
State: 1133B.2.6	
Federal: -	
8 - 49 Door/Gate Pr	iority: 2
Enlarge door opening	\$3,500
Notes: Width of clear opening is 28-1/2" (32" min).	
State: 1133B.2.2, 1133B.2.3	
Federal: 4.13.5	
Adjust door closer	\$100
Notes: Operating effort is 19 lbs (5 lbs max).	
State: 1133B.2.5	
Federal: 4.13.11	
Provide or modify door kickplate	\$100
Notes: Doorstop is mounted on kickplate.	
State: 1133B.2.6	
Federal: -	
Install or modify permanent room signs	\$250
Notes: There is an exit sign but Braille is not provided.	
State: -	
Federal: 1117B.5.7, 4.30.6	

Floor Balcony	
8 - 50 Door/Gate	Priority: 2
Enlarge door opening	\$3,500
Notes: Width of clear opening is 28-1/2" (32" min).	
State: 1133B.2.2, 1133B.2.3	
Federal: 4.13.5	
Adjust door closer	\$100
Notes: Operating effort is 16 lbs (5 lbs max).	
State: 1133B.2.5	
Federal: 4.13.11	
Provide or modify door kickplate	\$100
Notes: Doorstop is mounted on kickplate.	
State: 1133B.2.6	
Federal: -	
8 - 51 Door/Gate	Priority: 2
Enlarge door opening	\$3,500
Notes: Width of clear opening is 28-1/2" (32" min).	
State: 1133B.2.2, 1133B.2.3	
State: 1133B.2.2, 1133B.2.3 Federal: 4.13.5	
·	\$100
Federal: 4.13.5	\$100
Federal: 4.13.5 Adjust door closer	\$100
Federal: 4.13.5 Adjust door closer Notes: Operating effort is 15 lbs (5 lbs max).	\$100
Federal: 4.13.5 Adjust door closer Notes: Operating effort is 15 lbs (5 lbs max). State: 1133B.2.5	\$100 \$100
Federal: 4.13.5 Adjust door closer Notes: Operating effort is 15 lbs (5 lbs max). State: 1133B.2.5 Federal: 4.13.11	
Federal: 4.13.5 Adjust door closer Notes: Operating effort is 15 lbs (5 lbs max). State: 1133B.2.5 Federal: 4.13.11 Provide or modify door kickplate	

Selland Arena (SA)

Floor Balcony	
8 - 52 Door/Gate Priority: 2	
Enlarge door opening	\$3,500
Notes: Width of clear opening is 28-1/2" (32" min).	
State: 1133B.2.2, 1133B.2.3	
Federal: 4.13.5	
Adjust door closer	\$100
Notes: Operating effort is 10 lbs (5 lbs max).	
State: 1133B.2.5	
Federal: 4.13.11	
Provide or modify door kickplate	\$100
Notes: Doorstop is mounted on kickplate.	
State: 1133B.2.6	
Federal: -	
8 - 53 Door/Gate Priority: 2	
Enlarge door opening	\$3,500
Notes: Width of clear opening is 28-1/2" (32" min).	
State: 1133B.2.2, 1133B.2.3	
Federal: 4.13.5	
Adjust door closer	\$100
Notes: Operating effort is 15 lbs (5 lbs max).	
State: 1133B.2.5	
Federal: 4.13.11	
Provide or modify door kickplate	\$100
Notes: Doorstop is mounted on kickplate.	
State: 1133B.2.6	
Federal: -	
Install or modify permanent room signs	\$250
Notes: There is an exit sign but Braille is not provided.	
State: -	
Federal: 1117B.5.7, 4.30.6	

Page 35

Floor Balcony	
8 - 54 Door/Gate	Priority: 2
Enlarge door opening	\$3,500
Notes: Width of clear opening is 28-1/2" (32" min).	
State: 1133B.2.2, 1133B.2.3	
Federal: 4.13.5	
Adjust door closer	\$100
Notes: Operating effort is 15 lbs (5 lbs max).	
State: 1133B.2.5	
Federal: 4.13.11	
Provide or modify door kickplate	\$100
Notes: Doorstop is mounted on kickplate.	
State: 1133B.2.6	
Federal: -	
8 - 55 Door/Gate	Priority: 2
Enlarge door opening	\$3,500
Notes: Width of clear opening is 28-1/2" (32" min).	
State: 1133B.2.2, 1133B.2.3	
Federal: 4.13.5	
Adjust door closer	\$100
Notes: Operating effort is 20 lbs (5 lbs max).	
State: 1133B.2.5	
014101	
Federal: 4.13.11	
0.00.00	\$100
Federal: 4.13.11	\$100
Federal: 4.13.11 Provide or modify door kickplate	\$100

Floor Balcony	
8 - 56 Door/Gate Priority: 2	
Enlarge door opening	\$3,500
Notes: Width of clear opening is 28-1/2" (32" min).	
State: 1133B.2.2, 1133B.2.3	
Federal: 4.13.5	
Adjust door closer	\$100
Notes: Operating effort is 7 lbs (5 lbs max).	
State: 1133B.2.5	
Federal: 4.13.11	
Provide or modify door kickplate	\$100
Notes: Doorstop is mounted on kickplate.	
State: 1133B.2.6	
Federal: -	
8 - 57 Door/Gate Priority: 2	
Enlarge door opening	\$3,500
Notes: Width of clear opening is 28-1/2" (32" min).	
State: 1133B.2.2, 1133B.2.3	
Federal: 4.13.5	
Adjust door closer	\$100
Notes: Operating effort is 8 lbs (5 lbs max).	
State: 1133B.2.5	
Federal: 4.13.11	
Provide or modify door kickplate	\$100
Notes: Doorstop is mounted on kickplate.	
State: 1133B.2.6	
Federal: -	
Install or modify permanent room signs	\$250
Notes: There is an exit sign but Braille is not provided.	
State: -	
Federal: 1117B.5.7, 4.30.6	

S - 58 Door/Gate	Floor Balcony		
Notes: Width of clear opening is 28-1/2" (32" min). State: 1133B.2.2, 1133B.2.3 Federal: 4.13.5 Adjust door closer \$100 Notes: Operating effort is 15 lbs (5 lbs max). State: 1133B.2.5 Federal: 4.13.11 Provide or modify door kickplate \$100 Notes: Doorstop is mounted on kickplate. State: 1133B.2.6 Federal: - 8 - 59 Door/Gate Priority: 2 Enlarge door opening \$3,500 Notes: Width of clear opening is 28-1/2" (32" min). State: 1133B.2.2, 1133B.2.3 Federal: 4.13.5 Provide or modify door kickplate. State: 1133B.2.6 Federal: - 8 - 60 Door/Gate Priority: 2 Enlarge door opening \$3,500 Notes: Doorstop is mounted on kickplate. State: 1133B.2.6 Federal: - 8 - 60 Door/Gate Priority: 2 Enlarge door opening \$3,500 Notes: Width of clear opening is 28-1/2" (32" min). State: 1133B.2.6 Federal: - 8 - 60 Door/Gate Priority: 2 Enlarge door opening \$3,500 Notes: Width of clear opening is 28-1/2" (32" min). State: 1133B.2.2, 1133B.2.3 Federal: 4.13.5 Adjust door closer \$100 Notes: Operating effort is 8 lbs (5 lbs max). State: 1133B.2.5 Federal: 4.13.11		Priority: 2	
State: 1133B.2.2, 1133B.2.3 Federal: 4.13.5 Adjust door closer \$100 Notes: Operating effort is 15 lbs (5 lbs max). State: 1133B.2.5 Federal: 4.13.11 Provide or modify door kickplate \$100 Notes: Doorstop is mounted on kickplate. State: 1133B.2.6 Federal: - 8 - 59 Door/Gate Priority: 2 Enlarge door opening \$3,500 Notes: Width of clear opening is 28-1/2" (32" min). State: 1133B.2.2, 1133B.2.3 Federal: - 8 - 60 Door/Gate Priority: 2 Enlarge door opening \$3,500 Notes: Width of clear opening is 28-1/2" (32" min). \$3,500 Notes: Width of clear opening is 28-1/2" (32" min). State: 1133B.2.2, 1133B.2.3 Federal: 4.13.5 Adjust door closer \$100 Notes: Operating effort is 8 lbs (5 lbs max). State: 1133B.2.5 Federal: 4.13.5	Enlarge door opening		\$3,500
Federal: 4.13.5 Adjust door closer \$100 Notes: Operating effort is 15 lbs (5 lbs max). State: 1133B.2.5 Federal: 4.13.11 Provide or modify door kickplate Notes: Doorstop is mounted on kickplate. State: 1133B.2.6 Federal: 4.13.5 Provide or modify door kickplate Notes: Width of clear opening is 28-1/2" (32" min). State: 1133B.2.2, 1133B.2.3 Federal: 4.13.5 Provide or modify door kickplate Notes: Doorstop is mounted on kickplate. State: 1133B.2.6 Federal: - 8 - 60 Door/Gate Priority: 2 Enlarge door opening \$3,500 Notes: Width of clear opening is 28-1/2" (32" min). State: 1133B.2.1 1133B.2.3 Federal: 4.13.5 Adjust door closer \$100 Notes: Operating effort is 8 lbs (5 lbs max). State: 1133B.2.5 Federal: 4.13.11	Notes: Width of clear opening is 28-1/2" (32" min).		
Adjust door closer \$100 Notes: Operating effort is 15 lbs (5 lbs max). State: 1133B.2.5 Federal: 4.13.11 Provide or modify door kickplate Notes: Doorstop is mounted on kickplate. State: 1133B.2.6 Federal: - 8-59 Door/Gate Priority:2 Enlarge door opening \$3,500 Notes: Width of clear opening is 28-1/2" (32" min). State: 1133B.2.2, 1133B.2.3 Federal: 4.13.5 Provide or modify door kickplate \$100 Notes: Doorstop is mounted on kickplate. State: 1133B.2.6 Federal: - 8-60 Door/Gate Priority:2 Enlarge door opening \$3,500 Notes: Width of clear opening is 28-1/2" (32" min). State: 1133B.2.2, 1133B.2.3 Federal: 4.13.5 Adjust door closer \$100 Notes: Operating effort is 8 lbs (5 lbs max). State: 1133B.2.5 Federal: 4.13.11 <	State: 1133B.2.2, 1133B.2.3		
Notes: Operating effort is 15 lbs (5 lbs max). State: 1133B.2.5 Federal: 4.13.11 Provide or modify door kickplate \$100 Notes: Doorstop is mounted on kickplate. State: 1133B.2.6 Federal: - 8 - 59 Door/Gate Priority:2 Enlarge door opening \$3,500 Notes: Width of clear opening is 28-1/2" (32" min). State: 1133B.2.2, 1133B.2.3 Federal: 4.13.5 Provide or modify door kickplate \$100 Notes: Doorstop is mounted on kickplate. State: 1133B.2.6 Federal: - 8 - 60 Door/Gate Priority:2 Enlarge door opening \$3,500 Notes: Width of clear opening is 28-1/2" (32" min). State: 1133B.2.2, 1133B.2.3 Federal: 4.13.5 Adjust door closer \$100 Notes: Operating effort is 8 lbs (5 lbs max). State: 1133B.2.5 Federal: 4.13.11	Federal: 4.13.5		
State: 1133B.2.5 Federal: 4.13.11 Provide or modify door kickplate Notes: Doorstop is mounted on kickplate. State: 1133B.2.6 Federal: - Priority:2 8 - 59 Door/Gate Priority:2 Enlarge door opening \$3,500 Notes: Width of clear opening is 28-1/2" (32" min). State: 1133B.2.2, 1133B.2.3 Federal: 4.13.5 Provide or modify door kickplate \$100 Notes: Doorstop is mounted on kickplate. State: 1133B.2.6 Federal: - 8 - 60 Door/Gate Priority: 2 Enlarge door opening \$3,500 Notes: Width of clear opening is 28-1/2" (32" min). State: 1133B.2.2, 1133B.2.3 Federal: 4.13.5 Adjust door closer \$100 Notes: Operating effort is 8 lbs (5 lbs max). State: 1133B.2.5 Federal: 4.13.11	Adjust door closer		\$100
Federal: 4.13.11 Provide or modify door kickplate \$100 Notes: Doorstop is mounted on kickplate. State: 1133B.2.6 Federal: - 8 - 59 Door/Gate Priority: 2 Enlarge door opening \$3,500 Notes: Width of clear opening is 28-1/2" (32" min). State: 1133B.2.2, 1133B.2.3 Federal: 4.13.5 Provide or modify door kickplate \$100 Notes: Doorstop is mounted on kickplate. State: 1133B.2.6 Federal: - 8 - 60 Door/Gate Priority: 2 Enlarge door opening \$3,500 Notes: Width of clear opening is 28-1/2" (32" min). State: 1133B.2.2, 1133B.2.3 Federal: 4.13.5 Adjust door closer \$100 Notes: Operating effort is 8 lbs (5 lbs max). State: 1133B.2.5 Federal: 4.13.11	Notes: Operating effort is 15 lbs (5 lbs max).		
Provide or modify door kickplate \$100 Notes: Doorstop is mounted on kickplate. State: 1133B.2.6 Federal: - 8 - 59 Door/Gate Priority:2 Enlarge door opening \$3,500 Notes: Width of clear opening is 28-1/2" (32" min). State: 1133B.2.2, 1133B.2.3 Federal: 4.13.5 Provide or modify door kickplate \$100 Notes: Doorstop is mounted on kickplate. State: 1133B.2.6 Federal: - 8 - 60 Door/Gate Priority:2 Enlarge door opening \$3,500 Notes: Width of clear opening is 28-1/2" (32" min). State: 1133B.2.2, 1133B.2.3 Federal: 4.13.5 Adjust door closer \$100 Notes: Operating effort is 8 lbs (5 lbs max). State: 1133B.2.5 Federal: 4.13.11	State: 1133B.2.5		
Notes: Doorstop is mounted on kickplate. State: 1133B.2.6 Federal: - 8 - 59 Door/Gate Priority:2 Enlarge door opening \$3,500 Notes: Width of clear opening is 28-1/2" (32" min). State: 1133B.2.2, 1133B.2.3 Federal: 4.13.5 Provide or modify door kickplate \$100 Notes: Doorstop is mounted on kickplate. State: 1133B.2.6 Federal: - 8 - 60 Door/Gate Priority:2 Enlarge door opening \$3,500 Notes: Width of clear opening is 28-1/2" (32" min). State: 1133B.2.2, 1133B.2.3 Federal: 4.13.5 Adjust door closer \$100 Notes: Operating effort is 8 lbs (5 lbs max). State: 1133B.2.5 Federal: 4.13.11	Federal: 4.13.11		
State: 1133B.2.6 Federal: - 8 - 59 Door/Gate Priority: 2 Enlarge door opening \$3,500 Notes: Width of clear opening is 28-1/2" (32" min). State: 1133B.2.2, 1133B.2.3 Federal: 4.13.5 Provide or modify door kickplate \$100 Notes: Doorstop is mounted on kickplate. State: 1133B.2.6 Federal: - 8 - 60 Door/Gate Priority: 2 Enlarge door opening \$3,500 Notes: Width of clear opening is 28-1/2" (32" min). State: 1133B.2.2, 1133B.2.3 Federal: 4.13.5 Adjust door closer \$100 Notes: Operating effort is 8 lbs (5 lbs max). State: 1133B.2.5 Federal: 4.13.11	Provide or modify door kickplate		\$100
## Sederal: - 8 - 59 Door/Gate	Notes: Doorstop is mounted on kickplate.		
## S - 59 Door/Gate	State: 1133B.2.6		
Enlarge door opening \$3,500 Notes: Width of clear opening is 28-1/2" (32" min). State: 1133B.2.2, 1133B.2.3 Federal: 4.13.5 Provide or modify door kickplate \$100 Notes: Doorstop is mounted on kickplate. State: 1133B.2.6 Federal: - 8 - 60 Door/Gate Priority: 2 Enlarge door opening \$3,500 Notes: Width of clear opening is 28-1/2" (32" min). State: 1133B.2.2, 1133B.2.3 Federal: 4.13.5 Adjust door closer \$100 Notes: Operating effort is 8 lbs (5 lbs max). State: 1133B.2.5 Federal: 4.13.11	Federal: -		
Notes: Width of clear opening is 28-1/2" (32" min). State: 1133B.2.2, 1133B.2.3 Federal: 4.13.5 Provide or modify door kickplate \$100 Notes: Doorstop is mounted on kickplate. State: 1133B.2.6 Federal: - 8 - 60 Door/Gate Priority: 2 Enlarge door opening \$3,500 Notes: Width of clear opening is 28-1/2" (32" min). State: 1133B.2.2, 1133B.2.3 Federal: 4.13.5 Adjust door closer \$100 Notes: Operating effort is 8 lbs (5 lbs max). State: 1133B.2.5 Federal: 4.13.11	8 - 59 Door/Gate	Priority: 2	
State: 1133B.2.2, 1133B.2.3 Federal: 4.13.5 Provide or modify door kickplate \$100 Notes: Doorstop is mounted on kickplate. State: 1133B.2.6 Federal: - 8 - 60 Door/Gate Priority:2 Enlarge door opening \$3,500 Notes: Width of clear opening is 28-1/2" (32" min). State: 1133B.2.2, 1133B.2.3 Federal: 4.13.5 Adjust door closer \$100 Notes: Operating effort is 8 lbs (5 lbs max). State: 1133B.2.5 Federal: 4.13.11	Enlarge door opening		\$3,500
Federal: 4.13.5 Provide or modify door kickplate \$100 Notes: Doorstop is mounted on kickplate. State: 1133B.2.6 Federal: - 8 - 60 Door/Gate Priority: 2 Enlarge door opening \$3,500 Notes: Width of clear opening is 28-1/2" (32" min). State: 1133B.2.2, 1133B.2.3 Federal: 4.13.5 Adjust door closer \$100 Notes: Operating effort is 8 lbs (5 lbs max). State: 1133B.2.5 Federal: 4.13.11	Notes: Width of clear opening is 28-1/2" (32" min).		
Provide or modify door kickplate \$100 Notes: Doorstop is mounted on kickplate. State: 1133B.2.6 Federal: - 8 - 60 Door/Gate Priority: 2 Enlarge door opening \$3,500 Notes: Width of clear opening is 28-1/2" (32" min). State: 1133B.2.2, 1133B.2.3 Federal: 4.13.5 Adjust door closer \$100 Notes: Operating effort is 8 lbs (5 lbs max). State: 1133B.2.5 Federal: 4.13.11	State: 1133B.2.2, 1133B.2.3		
Notes: Doorstop is mounted on kickplate. State: 1133B.2.6 Federal: - 8 - 60 Door/Gate Priority: 2 Enlarge door opening \$3,500 Notes: Width of clear opening is 28-1/2" (32" min). State: 1133B.2.2, 1133B.2.3 Federal: 4.13.5 Adjust door closer \$100 Notes: Operating effort is 8 lbs (5 lbs max). State: 1133B.2.5 Federal: 4.13.11	Federal: 4.13.5		
State: 1133B.2.6 Federal: - 8 - 60 Door/Gate Priority: 2 Enlarge door opening \$3,500 Notes: Width of clear opening is 28-1/2" (32" min). State: 1133B.2.2, 1133B.2.3 Federal: 4.13.5 Adjust door closer \$100 Notes: Operating effort is 8 lbs (5 lbs max). State: 1133B.2.5 Federal: 4.13.11	Provide or modify door kickplate		\$100
Federal: - 8 - 60 Door/Gate Priority: 2 Enlarge door opening \$3,500 Notes: Width of clear opening is 28-1/2" (32" min). State: 1133B.2.2, 1133B.2.3 Federal: 4.13.5 Adjust door closer \$100 Notes: Operating effort is 8 lbs (5 lbs max). State: 1133B.2.5 Federal: 4.13.11	Notes: Doorstop is mounted on kickplate.		
8 - 60 Door/Gate Priority: 2 Enlarge door opening \$3,500 Notes: Width of clear opening is 28-1/2" (32" min). State: 1133B.2.2, 1133B.2.3 Federal: 4.13.5 Adjust door closer \$100 Notes: Operating effort is 8 lbs (5 lbs max). State: 1133B.2.5 Federal: 4.13.11	State: 1133B.2.6		
## State: 1133B.2.5 Federal: 4.13.11 ## State: 1133B.2.5 ##	Federal: -		
Notes: Width of clear opening is 28-1/2" (32" min). State: 1133B.2.2, 1133B.2.3 Federal: 4.13.5 Adjust door closer \$100 Notes: Operating effort is 8 lbs (5 lbs max). State: 1133B.2.5 Federal: 4.13.11	8 - 60 Door/Gate	Priority: 2	
State: 1133B.2.2, 1133B.2.3 Federal: 4.13.5 Adjust door closer \$100 Notes: Operating effort is 8 lbs (5 lbs max). State: 1133B.2.5 Federal: 4.13.11	Enlarge door opening		\$3,500
Federal: 4.13.5 Adjust door closer \$100 Notes: Operating effort is 8 lbs (5 lbs max). State: 1133B.2.5 Federal: 4.13.11	Notes: Width of clear opening is 28-1/2" (32" min).		
Adjust door closer Notes: Operating effort is 8 lbs (5 lbs max). State: 1133B.2.5 Federal: 4.13.11	State: 1133B.2.2, 1133B.2.3		
Notes: Operating effort is 8 lbs (5 lbs max). State: 1133B.2.5 Federal: 4.13.11	Federal: 4.13.5		
State: 1133B.2.5 Federal: 4.13.11	Adjust door closer		\$100
Federal: 4.13.11	Notes: Operating effort is 8 lbs (5 lbs max).		
	State: 1133B.2.5		
Provide or modify door kickplate \$100	Federal: 4.13.11		
φ100	Provide or modify door kickplate		\$100
Notes: Doorstop is mounted on kickplate.	Notes: Doorstop is mounted on kickplate.		
State: 1133B.2.6	State: 1133B.2.6		
Federal: -	Federal: -		

Notes: Operating effort is 13 lbs (5 lbs max). State: 1133B.2.5 Federal: 4.13.11 Install or modify permanent room signs \$250 Notes: There is an exit sign but Braille is not provided. State: - Federal: 1117B.5.7, 4.30.6 8-62 Door/Gate Priority: 2 Enlarge door opening \$3,500 Notes: Width of clear opening is 28-1/2" (32" min). State: 1133B.2.2, 1133B.2.3 Federal: 4.13.11 3-63 Door/Gate Priority: 2 Enlarge door opening \$3,500 Notes: Width of clear opening is 28-1/2" (32" min). State: 1133B.2.2, 1133B.2.3 Federal: 4.13.5 Adjust door closer \$100 Notes: Operating effort is 20 lbs (5 lbs max). State: 1133B.2.5 Federal: 4.13.11 8-64 Door/Gate Priority: 2 Enlarge door opening \$3,500 Notes: Width of clear opening is 28-1/2" (32" min).	Floor Balcony		
Notes: Width of clear opening is 28-1/2" (32" min). State: 1133B.2.2, 1133B.2.3 Federal: 4.13.5 Adjust door closer \$100 Notes: Operating effort is 13 lbs (5 lbs max). State: 1133B.2.5 Federal: 4.13.11 Install or modify permanent room signs \$250 Notes: There is an exit sign but Braille is not provided. State: 1117B.5.7, 4.30.6 3 - 62 Door/Gate Priority: 2 Enlarge door opening \$3,500 Notes: Width of clear opening is 28-1/2" (32" min). State: 1133B.2.2, 1133B.2.3 Federal: 4.13.5 Adjust door closer \$100 Notes: Operating effort is 15 lbs (5 lbs max). State: 1133B.2.5 Federal: 4.13.11 3 - 63 Door/Gate Priority: 2 Enlarge door opening \$3,500 Notes: Width of clear opening is 28-1/2" (32" min). State: 1133B.2.5 Federal: 4.13.11 3 - 63 Door/Gate Priority: 2 Enlarge door opening \$3,500 Notes: Operating effort is 20 lbs (5 lbs max). State: 1133B.2.2, 1133B.2.3 Federal: 4.13.5 Adjust door closer \$100 Notes: Operating effort is 20 lbs (5 lbs max). State: 1133B.2.6 Federal: 4.13.5 Adjust door closer \$100 Notes: Operating effort is 20 lbs (5 lbs max). State: 1133B.2.6 Federal: 4.13.11 3 - 64 Door/Gate Priority: 2 Enlarge door opening \$3,500 Notes: Width of clear opening is 28-1/2" (32" min).		Priority: 2	
State: 1133B.2.2, 1133B.2.3 Federal: 4.13.5 Adjust door closer \$100 Notes: Operating effort is 13 lbs (5 lbs max). State: 1133B.2.5 Federal: 4.13.11 Install or modify permanent room signs \$250 Notes: There is an exit sign but Braille is not provided. State: - Federal: 1117B.5.7, 4.30.6 8-62 Door/Gate Priority:2 Enlarge door opening \$3,500 Notes: Width of clear opening is 28-1/2" (32" min). State: 1133B.2.2, 1133B.2.3 Federal: 4.13.5 Adjust door closer \$100 Notes: Operating effort is 15 lbs (5 lbs max). State: 1133B.2.5 Federal: 4.13.11 8-63 Door/Gate Priority:2 Enlarge door opening \$3,500 Notes: Uperating effort is 20 lbs (5 lbs max). State: 1133B.2.5, 1133B.2.5 Federal: 4.13.5 Adjust door closer \$100 Notes: 0133B.2.5 Federal:	Enlarge door opening		\$3,500
Federal: 4.13.5 \$100 Notes: Operating effort is 13 lbs (5 lbs max). \$100 State: 1133B.2.5 Federal: 4.13.11 Install or modify permanent room signs \$250 Notes: There is an exit sign but Braille is not provided. \$250 State: - Federal: 1117B.5.7, 4.30.6 8-62 Door/Gate Priority:2 Enlarge door opening \$3,500 Notes: Width of clear opening is 28-1/2" (32" min). \$350 State: 1133B.2.2, 1133B.2.3 \$100 Federal: 4.13.5 \$100 Notes: Operating effort is 15 lbs (5 lbs max). \$100 Notes: Operating effort is 15 lbs (5 lbs max). \$3,500 Notes: Width of clear opening is 28-1/2" (32" min). \$3,500 Notes: Width of clear opening is 28-1/2" (32" min). \$100 Notes: Operating effort is 20 lbs (5 lbs max). \$100 Notes: Operating effort is 20 lbs (5 lbs max). \$100 Notes: Operating effort is 20 lbs (5 lbs max). \$100 Notes: Operating effort is 20 lbs (5 lbs max). \$100 Notes: Operating effort is 20 lbs (5 lbs max). \$100 Notes: Width of clear opening is 28-1/2" (32" min). <	Notes: Width of clear opening is 28-1/2" (32" min).		
Adjust door closer Notes: Operating effort is 13 lbs (5 lbs max). State: 1133B.2.5 Federal: 4.13.11 Install or modify permanent room signs Notes: There is an exit sign but Braille is not provided. State: - Federal: 1117B.5.7, 4.30.6 8-62 Door/Gate Priority: 2 Enlarge door opening \$3,500 Notes: Width of clear opening is 28-1/2" (32" min). State: 1133B.2.2, 1133B.2.3 Federal: 4.13.5 Adjust door closer \$100 Notes: Operating effort is 15 lbs (5 lbs max). State: 1133B.2.5 Federal: 4.13.11 8-63 Door/Gate Priority: 2 Enlarge door opening \$3,500 Notes: Width of clear opening is 28-1/2" (32" min). State: 1133B.2.2, 1133B.2.3 Federal: 4.13.11 8-63 Door/Gate Priority: 2 Enlarge door opening \$3,500 Notes: Width of clear opening is 28-1/2" (32" min). State: 1133B.2.2, 1133B.2.3 Federal: 4.13.5 Adjust door closer \$100 Notes: Operating effort is 20 lbs (5 lbs max). State: 1133B.2.4 1133B.2.5 Federal: 4.13.11 8-64 Door/Gate Priority: 2 Enlarge door opening \$3,500 Notes: Width of clear opening is 28-1/2" (32" min).	State: 1133B.2.2, 1133B.2.3		
Notes: Operating effort is 13 lbs (5 lbs max). State: 1133B.2.5 Federal: 4.13.11 Install or modify permanent room signs \$250 Notes: There is an exit sign but Braille is not provided. State: - Federal: 117B.5.7, 4.30.6 8 - 62 Door/Gate Priority: 2 Enlarge door opening \$3,500 Notes: Width of clear opening is 28-1/2" (32" min). State: 1133B.2.2, 1133B.2.3 Federal: 4.13.5 Adjust door closer \$100 Notes: Operating effort is 15 lbs (5 lbs max). State: 1133B.2.5 Federal: 4.13.11 8 - 63 Door/Gate Priority: 2 Enlarge door opening \$3,500 Notes: Width of clear opening is 28-1/2" (32" min). State: 1133B.2.2, 1133B.2.3 Federal: 4.13.5 Adjust door closer \$100 Notes: Width of clear opening is 28-1/2" (32" min). State: 1133B.2.2, 1133B.2.3 Federal: 4.13.5 Adjust door closer \$100 Notes: Operating effort is 20 lbs (5 lbs max). State: 1133B.2.5 Federal: 4.13.5 Adjust door closer \$100 Notes: Operating effort is 20 lbs (5 lbs max). State: 1133B.2.5 Federal: 4.13.11 8 - 64 Door/Gate Priority: 2 Enlarge door opening \$3,500 Notes: Width of clear opening is 28-1/2" (32" min).	Federal: 4.13.5		
State: 1133B.2.5 Federal: 4.13.11 Install or modify permanent room signs \$250 Notes: There is an exit sign but Braille is not provided. State: - Federal: 1117B.5.7, 4.30.6 8 - 62 Door/Gate Priority:2 Enlarge door opening \$3,500 Notes: Width of clear opening is 28-1/2" (32" min). State: 1133B.2.2, 1133B.2.3 Federal: 4.13.11 8 - 63 Door/Gate Priority:2 Enlarge door opening \$3,500 Notes: Width of clear opening is 28-1/2" (32" min). State: 1133B.2.2, 1133B.2.3 Federal: 4.13.5 Adjust door closer \$100 Notes: Operating effort is 20 lbs (5 lbs max). State: 1133B.2.5 Federal: 4.13.11 8 - 64 Door/Gate Priority: 2 Enlarge door opening \$3,500 Notes: Width of clear opening is 28-1/2" (32" min).	Adjust door closer		\$100
Federal: 4.13.11 Install or modify permanent room signs \$250	Notes: Operating effort is 13 lbs (5 lbs max).		
State	State: 1133B.2.5		
Notes: There is an exit sign but Braille is not provided. State: - Federal: 1117B.5.7, 4.30.6 8 - 62 Door/Gate Priority: 2 Enlarge door opening \$3,500 Notes: Width of clear opening is 28-1/2" (32" min). State: 1133B.2.2, 1133B.2.3 Federal: 4.13.5 Adjust door closer \$100 Notes: Operating effort is 15 lbs (5 lbs max). State: 1133B.2.5 Federal: 4.13.11 8 - 63 Door/Gate Priority: 2 Enlarge door opening \$3,500 Notes: Width of clear opening is 28-1/2" (32" min). State: 1133B.2.2, 1133B.2.3 Federal: 4.13.5 Adjust door closer \$100 Notes: Operating effort is 20 lbs (5 lbs max). State: 1133B.2.5 Federal: 4.13.5 Adjust door closer \$100 Notes: Operating effort is 20 lbs (5 lbs max). State: 1133B.2.5 Federal: 4.13.11 8 - 64 Door/Gate Priority: 2 Enlarge door opening \$3,500 Notes: Width of clear opening is 28-1/2" (32" min).	Federal: 4.13.11		
State: - Federal: 1117B.5.7, 4.30.6 8 - 62 Door/Gate Enlarge door opening \$3,500 Notes: Width of clear opening is 28-1/2" (32" min). State: 1133B.2.2, 1133B.2.3 Federal: 4.13.5 Adjust door closer \$100 Notes: Operating effort is 15 lbs (5 lbs max). State: 1133B.2.5 Federal: 4.13.11 8 - 63 Door/Gate Priority: 2 Enlarge door opening \$3,500 Notes: Width of clear opening is 28-1/2" (32" min). State: 1133B.2.2, 1133B.2.3 Federal: 4.13.5 Adjust door closer \$100 Notes: Operating effort is 20 lbs (5 lbs max). State: 1133B.2.5 Federal: 4.13.11 8 - 64 Door/Gate Priority: 2 Enlarge door opening \$3,500 Notes: Width of clear opening is 28-1/2" (32" min).	Install or modify permanent room signs		\$250
### Rederal: 1117B.5.7, 4.30.6 8 - 62 Door/Gate	Notes: There is an exit sign but Braille is not provided.		
## Second	State: -		
Enlarge door opening \$3,500 Notes: Width of clear opening is 28-1/2" (32" min). State: 1133B.2.2, 1133B.2.3 Federal: 4.13.5 Adjust door closer \$100 Notes: Operating effort is 15 lbs (5 lbs max). State: 1133B.2.5 Federal: 4.13.11 8 - 63 Door/Gate Priority: 2 Enlarge door opening \$3,500 Notes: Width of clear opening is 28-1/2" (32" min). State: 1133B.2.2, 1133B.2.3 Federal: 4.13.5 Adjust door closer \$100 Notes: Operating effort is 20 lbs (5 lbs max). State: 1133B.2.5 Federal: 4.13.11 8 - 64 Door/Gate Priority: 2 Enlarge door opening \$3,500 Notes: Width of clear opening is 28-1/2" (32" min).	Federal: 1117B.5.7, 4.30.6		
Notes: Width of clear opening is 28-1/2" (32" min). State: 1133B.2.2, 1133B.2.3 Federal: 4.13.5 Adjust door closer \$100 Notes: Operating effort is 15 lbs (5 lbs max). State: 1133B.2.5 Federal: 4.13.11 8 - 63 Door/Gate Priority: 2 Enlarge door opening \$3,500 Notes: Width of clear opening is 28-1/2" (32" min). State: 1133B.2.2, 1133B.2.3 Federal: 4.13.5 Adjust door closer \$100 Notes: Operating effort is 20 lbs (5 lbs max). State: 1133B.2.5 Federal: 4.13.11 8 - 64 Door/Gate Priority: 2 Enlarge door opening \$3,500 Notes: Width of clear opening is 28-1/2" (32" min).	8 - 62 Door/Gate	Priority: 2	
State: 1133B.2.2, 1133B.2.3 Federal: 4.13.5 Adjust door closer \$100 Notes: Operating effort is 15 lbs (5 lbs max). State: 1133B.2.5 Federal: 4.13.11 8 - 63 Door/Gate Priority: 2 Enlarge door opening \$3,500 Notes: Width of clear opening is 28-1/2" (32" min). State: 1133B.2.2, 1133B.2.3 Federal: 4.13.5 Adjust door closer \$100 Notes: Operating effort is 20 lbs (5 lbs max). State: 1133B.2.5 Federal: 4.13.11 8 - 64 Door/Gate Priority: 2 Enlarge door opening \$3,500 Notes: Width of clear opening is 28-1/2" (32" min).	Enlarge door opening		\$3,500
Federal: 4.13.5 Adjust door closer \$100 Notes: Operating effort is 15 lbs (5 lbs max). State: 1133B.2.5 Federal: 4.13.11 8 - 63 Door/Gate Priority:2 Enlarge door opening \$3,500 Notes: Width of clear opening is 28-1/2" (32" min). State: 1133B.2.2, 1133B.2.3 Federal: 4.13.5 Adjust door closer \$100 Notes: Operating effort is 20 lbs (5 lbs max). State: 1133B.2.5 Federal: 4.13.11 8 - 64 Door/Gate Priority:2 Enlarge door opening \$3,500 Notes: Width of clear opening is 28-1/2" (32" min).	Notes: Width of clear opening is 28-1/2" (32" min).		
Adjust door closer \$100 Notes: Operating effort is 15 lbs (5 lbs max). State: 1133B.2.5 Federal: 4.13.11 8 - 63 Door/Gate Priority:2 Enlarge door opening \$3,500 Notes: Width of clear opening is 28-1/2" (32" min). State: 1133B.2.2, 1133B.2.3 Federal: 4.13.5 Adjust door closer \$100 Notes: Operating effort is 20 lbs (5 lbs max). State: 1133B.2.5 Federal: 4.13.11 8 - 64 Door/Gate Priority:2 Enlarge door opening \$3,500 Notes: Width of clear opening is 28-1/2" (32" min).	State: 1133B.2.2, 1133B.2.3		
Notes: Operating effort is 15 lbs (5 lbs max). State: 1133B.2.5 Federal: 4.13.11 8 - 63 Door/Gate Priority: 2 Enlarge door opening \$3,500 Notes: Width of clear opening is 28-1/2" (32" min). State: 1133B.2.2, 1133B.2.3 Federal: 4.13.5 Adjust door closer \$100 Notes: Operating effort is 20 lbs (5 lbs max). State: 1133B.2.5 Federal: 4.13.11 8 - 64 Door/Gate Priority: 2 Enlarge door opening \$3,500 Notes: Width of clear opening is 28-1/2" (32" min).	Federal: 4.13.5		
State: 1133B.2.5 Federal: 4.13.11 8 - 63 Door/Gate Priority: 2 Enlarge door opening \$3,500 Notes: Width of clear opening is 28-1/2" (32" min). State: 1133B.2.2, 1133B.2.3 Federal: 4.13.5 Adjust door closer \$100 Notes: Operating effort is 20 lbs (5 lbs max). State: 1133B.2.5 Federal: 4.13.11 8 - 64 Door/Gate Priority: 2 Enlarge door opening \$3,500 Notes: Width of clear opening is 28-1/2" (32" min).	Adjust door closer		\$100
Federal: 4.13.11 8 - 63 Door/Gate Priority: 2 Enlarge door opening \$3,500 Notes: Width of clear opening is 28-1/2" (32" min). State: 1133B.2.2, 1133B.2.3 Federal: 4.13.5 Adjust door closer \$100 Notes: Operating effort is 20 lbs (5 lbs max). State: 1133B.2.5 Federal: 4.13.11 Priority: 2 Enlarge door opening \$3,500 Notes: Width of clear opening is 28-1/2" (32" min).	Notes: Operating effort is 15 lbs (5 lbs max).		
8 - 63 Door/Gate Priority: 2 Enlarge door opening \$3,500 Notes: Width of clear opening is 28-1/2" (32" min). State: 1133B.2.2, 1133B.2.3 Federal: 4.13.5 Adjust door closer \$100 Notes: Operating effort is 20 lbs (5 lbs max). State: 1133B.2.5 Federal: 4.13.11 8 - 64 Door/Gate Priority: 2 Enlarge door opening \$3,500 Notes: Width of clear opening is 28-1/2" (32" min).	State: 1133B.2.5		
### Enlarge door opening ### \$3,500 Notes: Width of clear opening is 28-1/2" (32" min). State: 1133B.2.2, 1133B.2.3 Federal: 4.13.5 ###################################	Federal: 4.13.11		
Notes: Width of clear opening is 28-1/2" (32" min). State: 1133B.2.2, 1133B.2.3 Federal: 4.13.5 Adjust door closer \$100 Notes: Operating effort is 20 lbs (5 lbs max). State: 1133B.2.5 Federal: 4.13.11 8 - 64 Door/Gate Priority: 2 Enlarge door opening \$3,500 Notes: Width of clear opening is 28-1/2" (32" min).	8 - 63 Door/Gate	Priority: 2	
State: 1133B.2.2, 1133B.2.3 Federal: 4.13.5 Adjust door closer \$100 Notes: Operating effort is 20 lbs (5 lbs max). State: 1133B.2.5 Federal: 4.13.11 8 - 64 Door/Gate Priority: 2 Enlarge door opening \$3,500 Notes: Width of clear opening is 28-1/2" (32" min).	Enlarge door opening		\$3,500
Adjust door closer \$100 Notes: Operating effort is 20 lbs (5 lbs max). State: 1133B.2.5 Federal: 4.13.11 8 - 64 Door/Gate Priority: 2 Enlarge door opening \$3,500 Notes: Width of clear opening is 28-1/2" (32" min).	Notes: Width of clear opening is 28-1/2" (32" min).		
Adjust door closer \$100 Notes: Operating effort is 20 lbs (5 lbs max). State: 1133B.2.5 Federal: 4.13.11 8 - 64 Door/Gate Priority: 2 Enlarge door opening \$3,500 Notes: Width of clear opening is 28-1/2" (32" min).	State: 1133B.2.2, 1133B.2.3		
Notes: Operating effort is 20 lbs (5 lbs max). State: 1133B.2.5 Federal: 4.13.11 8 - 64 Door/Gate Priority: 2 Enlarge door opening \$3,500 Notes: Width of clear opening is 28-1/2" (32" min).	Federal: 4.13.5		
State: 1133B.2.5 Federal: 4.13.11 8 - 64 Door/Gate Priority: 2 Enlarge door opening \$3,500 Notes: Width of clear opening is 28-1/2" (32" min).	Adjust door closer		\$100
Federal: 4.13.11 8 - 64 Door/Gate Priority: 2 Enlarge door opening \$3,500 Notes: Width of clear opening is 28-1/2" (32" min).	Notes: Operating effort is 20 lbs (5 lbs max).		
8 - 64 Door/Gate Priority: 2 Enlarge door opening \$3,500 Notes: Width of clear opening is 28-1/2" (32" min).	State: 1133B.2.5		
Enlarge door opening \$3,500 Notes: Width of clear opening is 28-1/2" (32" min).	Federal: 4.13.11		
Notes: Width of clear opening is 28-1/2" (32" min).	8 - 64 Door/Gate	Priority: 2	
	Enlarge door opening		\$3,500
	Notes: Width of clear opening is 28-1/2" (32" min).		
State: 1133B.2.2, 1133B.2.3	State: 1133B.2.2, 1133B.2.3		
Federal: 4.13.5	Federal: 4.13.5		

Floor Balcony	
8 - 65 Door/Gate	Priority: 2
Enlarge door opening	\$3,500
Notes: Width of clear opening is 28-1/2" (32" min).	
State: 1133B.2.2, 1133B.2.3	
Federal: 4.13.5	
Adjust door closer	\$100
Notes: Operating effort is 10 lbs (5 lbs max).	
State: 1133B.2.5	
Federal: 4.13.11	
Install or modify permanent room signs	\$250
Notes: There is an exit sign but Braille is not provided.	
State: -	
Federal: 1117B.5.7, 4.30.6	
8 - 66 Door/Gate	Priority: 2
Enlarge door opening	\$3,500
Notes: Width of clear opening is 28-1/2" (32" min).	
State: 1133B.2.2, 1133B.2.3	
Federal: 4.13.5	
Federal: 4.13.5 Adjust door closer	\$100
	\$100
Adjust door closer	\$100
Adjust door closer Notes: Operating effort is 10 lbs (5 lbs max).	\$100
Adjust door closer Notes: Operating effort is 10 lbs (5 lbs max). State: 1133B.2.5	\$100 \$100
Adjust door closer Notes: Operating effort is 10 lbs (5 lbs max). State: 1133B.2.5 Federal: 4.13.11	
Adjust door closer Notes: Operating effort is 10 lbs (5 lbs max). State: 1133B.2.5 Federal: 4.13.11 Provide or modify door kickplate	

Floor Balcony		
8 - 67 Door/Gate	Priority: 2	
Enlarge door opening		\$3,500
Notes: Width of clear opening is 28-1/2" (32" min).		
State: 1133B.2.2, 1133B.2.3		
Federal: 4.13.5		
Adjust door closer		\$100
Notes: Operating effort is 10 lbs (5 lbs max).		
State: 1133B.2.5		
Federal: 4.13.11		
Provide or modify door kickplate		\$0
Notes: Doorstop is mounted on kickplate.		
State: 1133B.2.6		
Federal: -		
8 - 68 Door/Gate	Priority: 2	
Enlarge door opening		\$3,500
Notes: Width of clear opening is 28-1/2" (32" min).		
State: 1133B.2.2, 1133B.2.3		
Federal: 4.13.5		
Adjust door closer		\$100
Notes: Operating effort is 12 lbs (5 lbs max).		
State: 1133B.2.5		
Federal: 4.13.11		
Provide or modify door kickplate		\$0
Notes: Doorstop is mounted on kickplate.		
State: 1133B.2.6		
Federal: -		
8 - 69 Door/Gate	Priority: 2	
Enlarge door opening		\$3,500
Notes: Width of clear opening is 28-1/2" (32" min).		
State: 1133B.2.2, 1133B.2.3		
Federal: 4.13.5		

8 - 70 Door/Gate Priority: 2 Enlarge door opening \$3,50 Notes: Width of clear opening is 28-1/2" (32" min). State: 1133B.2.2, 1133B.2.3 Federal: 4.13.5 Adjust door closer \$10 Notes: Operating effort is 10 lbs (5 lbs max). State: 1133B.2.5 Federal: 4.13.11 8 - 71 Door/Gate Priority: 2
Notes: Width of clear opening is 28-1/2" (32" min). State: 1133B.2.2, 1133B.2.3 Federal: 4.13.5 Adjust door closer \$10 Notes: Operating effort is 10 lbs (5 lbs max). State: 1133B.2.5 Federal: 4.13.11 8 - 71 Door/Gate Priority: 2
State: 1133B.2.2, 1133B.2.3 Federal: 4.13.5 Adjust door closer \$10 Notes: Operating effort is 10 lbs (5 lbs max). State: 1133B.2.5 Federal: 4.13.11 8 - 71 Door/Gate Priority: 2
Federal: 4.13.5 Adjust door closer Notes: Operating effort is 10 lbs (5 lbs max). State: 1133B.2.5 Federal: 4.13.11 8 - 71 Door/Gate Priority: 2
Adjust door closer Notes: Operating effort is 10 lbs (5 lbs max). State: 1133B.2.5 Federal: 4.13.11 8 - 71 Door/Gate Priority: 2
Notes: Operating effort is 10 lbs (5 lbs max). State: 1133B.2.5 Federal: 4.13.11 8 - 71 Door/Gate Priority: 2
State: 1133B.2.5 Federal: 4.13.11 8 - 71 Door/Gate Priority: 2
Federal: 4.13.11 8 - 71 Door/Gate Priority: 2
8 - 71 Door/Gate Priority: 2
·
Enlarge door opening \$3,50
Notes: Width of clear opening is 28-1/2" (32" min).
State: 1133B.2.2, 1133B.2.3
Federal: 4.13.5
Adjust door closer \$10
Notes: Operating effort is 9 lbs (5 lbs max).
State: 1133B.2.5
Federal: 4.13.11
8 - 72 Door/Gate Priority: 2
Enlarge door opening \$3,50
Notes: Width of clear opening is 28-1/2" (32" min).
State: 1133B.2.2, 1133B.2.3
Federal: 4.13.5
Adjust door closer \$10
Notes: Operating effort is 10 lbs (5 lbs max).
State: 1133B.2.5
Federal: 4.13.11

Floor Balcony	
8 - 73 Door/Gate	Priority: 2
Enlarge door opening	\$3,500
Notes: Width of clear opening is 29" (32" min).	
State: 1133B.2.2, 1133B.2.3	
Federal: 4.13.5	
Adjust door closer	\$100
Notes: Operating effort is 30 lbs (5 lbs max).	
State: 1133B.2.5	
Federal: 4.13.11	
Provide or modify door kickplate	\$0
Notes: Doorstop is mounted on kickplate.	
State: 1133B.2.6	
Federal: -	
Install or modify permanent room signs	\$250
Notes: There is an exit sign but Braille is not provided.	
State: -	
Federal: 1117B.5.7, 4.30.6	
8 - 74 Door/Gate	Priority: 2
Enlarge door opening	\$3,500
Notes: Width of clear opening is 28-1/2" (32" min).	
State: 1133B.2.2, 1133B.2.3	
Federal: 4.13.5	
Adjust door closer	\$100
Notes: Operating effort is 30 lbs (5 lbs max).	
State: 1133B.2.5	
Federal: 4.13.11	
Provide or modify door kickplate	\$0
Notes: Doorstop is mounted on kickplate.	
State: 1133B.2.6	
Federal: -	

## Priority: 2 Enlarge door opening \$3,500	Floor Balcony	
Notes: Width of clear opening is 28-1/2" (32" min). State: 1133B.2.2, 1133B.2.3 Federal: 4.13.5 Adjust door closer \$100 Notes: Operating effort is 10 lbs (5 lbs max). State: 1133B.2.5 Federal: 4.13.11 Provide or modify door kickplate \$100 Notes: Doorstop is mounted on kickplate. State: 1133B.2.6 Federal: - 8 - 76 Door/Gate Priority: 2 Enlarge door opening \$3,500 Notes: Width of clear opening is 28-1/2" (32" min). State: 1133B.2.2, 1133B.2.3 Federal: 4.13.5 Adjust door closer \$100 Notes: Operating effort is 10 lbs (5 lbs max). State: 1133B.2.5 Federal: 4.13.11 Provide or modify door kickplate \$100 Notes: Doorstop is mounted on kickplate. State: 1133B.2.6 Federal: -		Priority: 2
Notes: Width of clear opening is 28-1/2" (32" min). State: 1133B.2.2, 1133B.2.3 Federal: 4.13.5 Adjust door closer \$100 Notes: Operating effort is 10 lbs (5 lbs max). State: 1133B.2.5 Federal: 4.13.11 Provide or modify door kickplate \$100 Notes: Doorstop is mounted on kickplate. State: 1133B.2.6 Federal: - 8 - 76 Door/Gate Priority: 2 Enlarge door opening \$3,500 Notes: Width of clear opening is 28-1/2" (32" min). State: 1133B.2.2, 1133B.2.3 Federal: 4.13.5 Adjust door closer \$100 Notes: Operating effort is 10 lbs (5 lbs max). State: 1133B.2.5 Federal: 4.13.11 Provide or modify door kickplate \$100 Notes: Doorstop is mounted on kickplate. State: 1133B.2.6 Federal: -		\$3,500
State: 1133B.2.2, 1133B.2.3 Federal: 4.13.5 Adjust door closer \$100 Notes: Operating effort is 10 lbs (5 lbs max). State: 1133B.2.5 Federal: 4.13.11 Provide or modify door kickplate \$100 Notes: Doorstop is mounted on kickplate. State: 1133B.2.6 Federal: - 8 - 76 Door/Gate Priority: 2 Enlarge door opening \$3,500 Notes: Width of clear opening is 28-1/2" (32" min). State: 1133B.2.2, 1133B.2.3 Federal: 4.13.5 Adjust door closer \$100 Notes: Operating effort is 10 lbs (5 lbs max). State: 1133B.2.5 Federal: 4.13.11 Provide or modify door kickplate \$100 Notes: Doorstop is mounted on kickplate. State: 1133B.2.6 Federal: -		
Federal: 4.13.5 Adjust door closer \$100 Notes: Operating effort is 10 lbs (5 lbs max). State: 1133B.2.5 Federal: 4.13.11 Provide or modify door kickplate \$100 Notes: Doorstop is mounted on kickplate. State: 1133B.2.6 Federal: 4.13.5 Adjust door closer \$100 Notes: Operating effort is 10 lbs (5 lbs max). State: 1133B.2.5 Federal: 4.13.11 Provide or modify door kickplate \$100 Notes: Doorstop is mounted on kickplate. \$100 State: 1133B.2.6 Federal: -		
Notes: Operating effort is 10 lbs (5 lbs max). State: 1133B.2.5 Federal: 4.13.11 Provide or modify door kickplate \$100 Notes: Doorstop is mounted on kickplate. State: 1133B.2.6 Federal: - 8 - 76 Poor/Gate Priority: 2 Enlarge door opening \$3,500 Notes: Width of clear opening is 28-1/2" (32" min). State: 1133B.2.2, 1133B.2.3 Federal: 4.13.5 Adjust door closer \$100 Notes: Operating effort is 10 lbs (5 lbs max). State: 1133B.2.5 Federal: 4.13.11 Provide or modify door kickplate \$100 Notes: Doorstop is mounted on kickplate. State: 1133B.2.6 Federal: -		
State: 1133B.2.5 Federal: 4.13.11 Provide or modify door kickplate \$100 Notes: Doorstop is mounted on kickplate. State: 1133B.2.6 Federal: - 8-76 Door/Gate Priority:2 Enlarge door opening \$3,500 Notes: Width of clear opening is 28-1/2" (32" min). State: 1133B.2.2, 1133B.2.3 Federal: 4.13.5 Adjust door closer \$100 Notes: Operating effort is 10 lbs (5 lbs max). State: 1133B.2.5 Federal: 4.13.11 Provide or modify door kickplate \$100 Notes: Doorstop is mounted on kickplate. State: 1133B.2.6 Federal: -	Adjust door closer	\$100
Federal: 4.13.11 Provide or modify door kickplate \$100 Notes: Doorstop is mounted on kickplate. State: 1133B.2.6 Federal: - 8 - 76 Door/Gate Priority: 2 Enlarge door opening \$3,500 Notes: Width of clear opening is 28-1/2" (32" min). State: 1133B.2.2, 1133B.2.3 Federal: 4.13.5 Adjust door closer \$100 Notes: Operating effort is 10 lbs (5 lbs max). State: 1133B.2.5 Federal: 4.13.11 Provide or modify door kickplate \$100 Notes: Doorstop is mounted on kickplate. State: 1133B.2.6 Federal: -	Notes: Operating effort is 10 lbs (5 lbs max).	
Provide or modify door kickplate \$100 Notes: Doorstop is mounted on kickplate. State: 1133B.2.6 Federal: - 8 - 76 Door/Gate Priority: 2 Enlarge door opening \$3,500 Notes: Width of clear opening is 28-1/2" (32" min). State: 1133B.2.2, 1133B.2.3 Federal: 4.13.5 Adjust door closer \$100 Notes: Operating effort is 10 lbs (5 lbs max). State: 1133B.2.5 Federal: 4.13.11 Provide or modify door kickplate \$100 Notes: Doorstop is mounted on kickplate. State: 1133B.2.6 Federal: -	State: 1133B.2.5	
Notes: Doorstop is mounted on kickplate. State: 1133B.2.6 Federal: - 8 - 76 Door/Gate Priority: 2 Enlarge door opening \$3,500 Notes: Width of clear opening is 28-1/2" (32" min). State: 1133B.2.2, 1133B.2.3 Federal: 4.13.5 Adjust door closer \$100 Notes: Operating effort is 10 lbs (5 lbs max). State: 1133B.2.5 Federal: 4.13.11 Provide or modify door kickplate \$100 Notes: Doorstop is mounted on kickplate. State: 1133B.2.6 Federal: -	Federal: 4.13.11	
State: 1133B.2.6 Federal: - 8 - 76 Door/Gate Priority: 2 Enlarge door opening \$3,500 Notes: Width of clear opening is 28-1/2" (32" min). State: 1133B.2.2, 1133B.2.3 Federal: 4.13.5 Adjust door closer \$100 Notes: Operating effort is 10 lbs (5 lbs max). State: 1133B.2.5 Federal: 4.13.11 Provide or modify door kickplate \$100 Notes: Doorstop is mounted on kickplate. State: 1133B.2.6 Federal: -	Provide or modify door kickplate	\$100
Federal: - 8 - 76 Door/Gate Priority: 2 Enlarge door opening \$3,500 Notes: Width of clear opening is 28-1/2" (32" min). State: 1133B.2.2, 1133B.2.3 Federal: 4.13.5 Adjust door closer \$100 Notes: Operating effort is 10 lbs (5 lbs max). State: 1133B.2.5 Federal: 4.13.11 Provide or modify door kickplate \$100 Notes: Doorstop is mounted on kickplate. State: 1133B.2.6 Federal: -	Notes: Doorstop is mounted on kickplate.	
Enlarge door opening \$3,500 Notes: Width of clear opening is 28-1/2" (32" min). State: 1133B.2.2, 1133B.2.3 Federal: 4.13.5 Adjust door closer \$100 Notes: Operating effort is 10 lbs (5 lbs max). State: 1133B.2.5 Federal: 4.13.11 Provide or modify door kickplate \$100 Notes: Doorstop is mounted on kickplate. State: 1133B.2.6 Federal: -	State: 1133B.2.6	
Enlarge door opening \$3,500 Notes: Width of clear opening is 28-1/2" (32" min). State: 1133B.2.2, 1133B.2.3 Federal: 4.13.5 Adjust door closer \$100 Notes: Operating effort is 10 lbs (5 lbs max). State: 1133B.2.5 Federal: 4.13.11 Provide or modify door kickplate \$100 Notes: Doorstop is mounted on kickplate. State: 1133B.2.6 Federal: -	Federal: -	
Notes: Width of clear opening is 28-1/2" (32" min). State: 1133B.2.2, 1133B.2.3 Federal: 4.13.5 Adjust door closer \$100 Notes: Operating effort is 10 lbs (5 lbs max). State: 1133B.2.5 Federal: 4.13.11 Provide or modify door kickplate \$100 Notes: Doorstop is mounted on kickplate. State: 1133B.2.6 Federal: -	8 - 76 Door/Gate	Priority: 2
State: 1133B.2.2, 1133B.2.3 Federal: 4.13.5 Adjust door closer \$100 Notes: Operating effort is 10 lbs (5 lbs max). State: 1133B.2.5 Federal: 4.13.11 Provide or modify door kickplate \$100 Notes: Doorstop is mounted on kickplate. State: 1133B.2.6 Federal: -	Enlarge door opening	\$3,500
Federal: 4.13.5 Adjust door closer \$100 Notes: Operating effort is 10 lbs (5 lbs max). State: 1133B.2.5 Federal: 4.13.11 Provide or modify door kickplate \$100 Notes: Doorstop is mounted on kickplate. State: 1133B.2.6 Federal: -	Notes: Width of clear opening is 28-1/2" (32" min).	
Adjust door closer Notes: Operating effort is 10 lbs (5 lbs max). State: 1133B.2.5 Federal: 4.13.11 Provide or modify door kickplate \$100 Notes: Doorstop is mounted on kickplate. State: 1133B.2.6 Federal: -	State: 1133B.2.2, 1133B.2.3	
Notes: Operating effort is 10 lbs (5 lbs max). State: 1133B.2.5 Federal: 4.13.11 Provide or modify door kickplate \$100 Notes: Doorstop is mounted on kickplate. State: 1133B.2.6 Federal: -	Federal: 4.13.5	
State: 1133B.2.5 Federal: 4.13.11 Provide or modify door kickplate \$100 Notes: Doorstop is mounted on kickplate. State: 1133B.2.6 Federal: -	Adjust door closer	\$100
Federal: 4.13.11 Provide or modify door kickplate \$100 Notes: Doorstop is mounted on kickplate. State: 1133B.2.6 Federal: -	Notes: Operating effort is 10 lbs (5 lbs max).	
Provide or modify door kickplate \$100 Notes: Doorstop is mounted on kickplate. State: 1133B.2.6 Federal: -	State: 1133B.2.5	
Notes: Doorstop is mounted on kickplate. State: 1133B.2.6 Federal: -	Federal: 4.13.11	
State: 1133B.2.6 Federal: -	Provide or modify door kickplate	\$100
Federal: -	Notes: Doorstop is mounted on kickplate.	
	State: 1133B.2.6	
10 - 1 Drinking Fountain Priority: 3	Federal: -	
	10 - 1 Drinking Fountain	Priority: 3
Replace or reposition drinking fountain \$3,500	Replace or reposition drinking fountain	\$3,500
Notes: Height is 26-1/2" (27" min).	Notes: Height is 26-1/2" (27" min).	
State: 1115B.4.6 #2	State: 1115B.4.6 #2	
Federal: 4.15.5	Federal: 4.15.5	
16 - 1 Transaction Counter Priority: 2	16 - 1 Transaction Counter	Priority: 2
Provide an accessible counter \$4,000	Provide an accessible counter	\$4,000
Notes: Transaction counter is 42-1/4" (28" to 34" max) above the finished floor.	Notes: Transaction counter is 42-1/4" (28" to 34" max) a	above the finished floor.
State: 1122B.5	State: 1122B.5	
Federal: 4.32.4	Federal: 4.32.4	

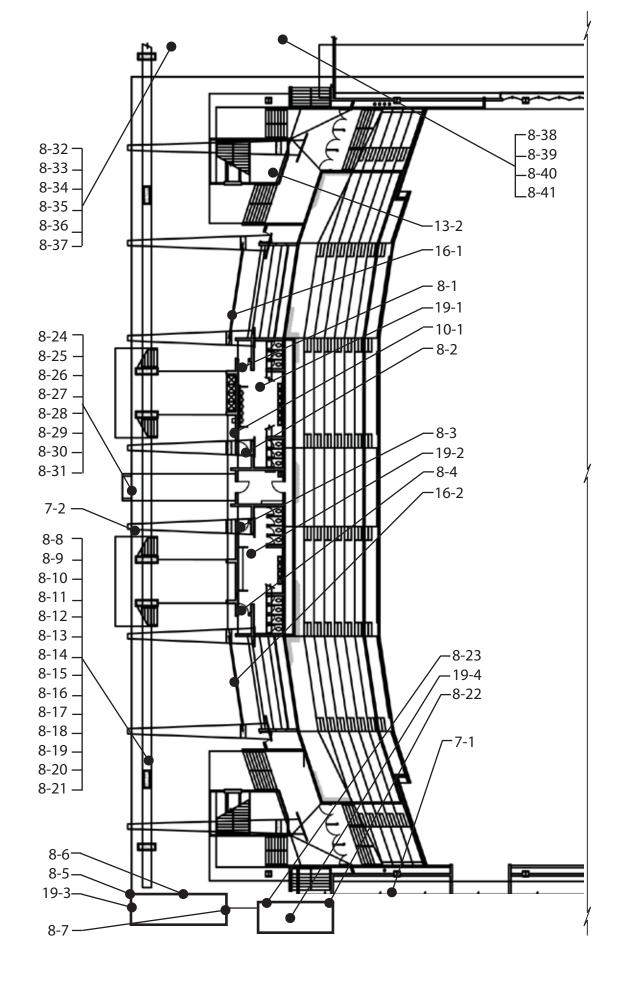
Floor Balcony	
16 - 2 Transaction Counter	Priority: 2
Provide an accessible counter	\$4,000
Notes: Condiment counter is 36-1/2" (28" to 34" m	nax) above the finished floor.
State: 1122B.5	
Federal: 4.32.4	
16 - 3 Transaction Counter	Priority: 2
Provide an accessible counter	\$4,000
Notes: Condiment counter is 36-1/2" (28" to 34" m	nax) above the finished floor.
State: 1122B.5	
Federal: 4.32.4	
16 - 4 Transaction Counter	Priority: 2
Provide an accessible counter	\$4,000
Notes: Transaction counter is 42-1/2" (28" to 34" i	max) above the finished floor.
State: 1122B.5	
Federal: 4.32.4	

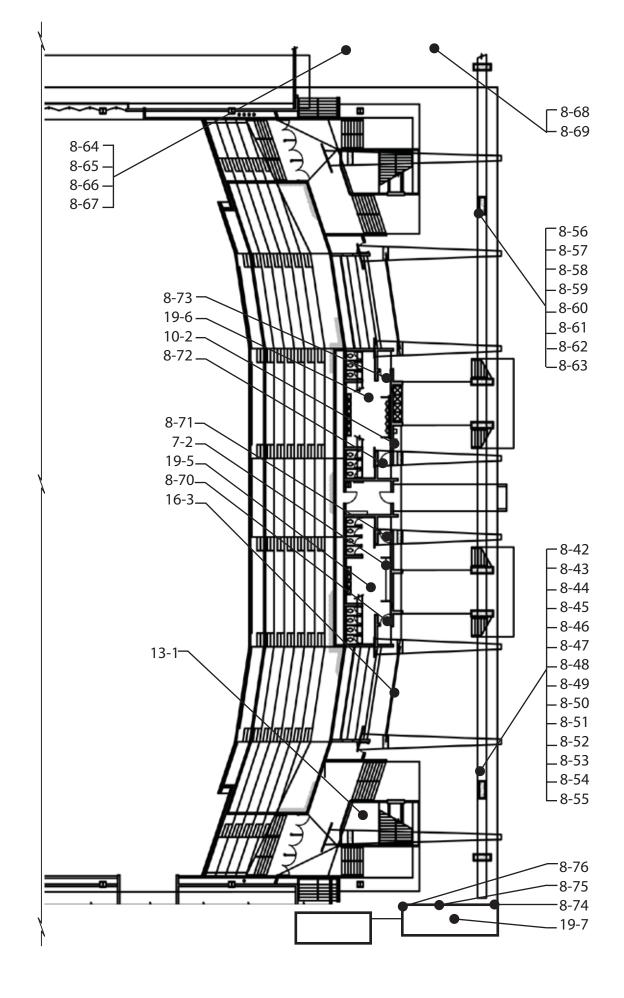
Floor E	Balcony	
19 - 1	Multiple User Restroom Pri	iority:2
Install s	ign	\$100
Notes:	Federal required signage is centered 48" (60" req) above the signage.	e finished floor. Raise
State:	1115B.6, 1117B.5.1 #1	
Federal:	4.30.4	
Replace	or reposition dispensers or mirrors	\$500
Notes:	Towel dispenser is 50" (40" max) and soap dispenser is 41" finished floor.	(40" max) above the
State:	1115B.8.3	
Federal:	4.23.7	
Modify I	avatory/counter clearances	\$1,500
Notes:	The space under the bowl is 25" (27" min) when measured 8	8" from the front edge.
State:	1115B.4.3 #2	
Federal:	4.19.2	
Insulate	water lines	\$100
Notes:	Hot water pipe is not insulated.	
State:	1115B.4.3 #4	
Federal:	4.19.4	
Replace	or reposition urinal	\$3,500
Notes:	Urinal flush control is mounted 49" (44" max) above the finis	hed floor.
State:	1115B.4.2 #2	
Federal:	4.18.2	
Provide	or replace stall door hardware	\$100
Notes:	Stall door does not have U-shaped handle on the back.	
State:	1115B.3.1 #4.5	
Federal:	4.13.9	
Modify s	stall partitions and doors	\$800
Notes:	Door width for side-entry stall is 33" (34" min).	
State:	1115B.3.1 #4.4	
Federal:	-	
Modify s	stall partitions and doors	\$500
Notes:	Stall width is 59" (60" min).	
State:	-	
Federal:	4.17.3	

Floor Balcony	
19 - 1 Multiple User Restroom Priority	y:2
Replace toilet or adjust toilet seat height	\$200
Notes: Toilet seat height is 16" (17" to 19" max) above the finished floo	r.
State: 1115B.4.1 #4	
Federal: 4.16.3	
Replace or reposition fixtures	\$1,000
Notes: Space from the wall to the centerline of the toilet is 18-1/2" (18"	req).
State: 1115B.7.1.3	
Federal: 4.17.3	
Replace or reposition dispensers or mirrors	\$100
Notes: Seat cover dispenser is 41" (40" max) above the finished floor.	
State: 1115B.8.3	
Federal: 4.23.7	
Provide an additional front transfer stall	\$2,500
Notes: Front transfer stall is not provided.	
State: 1115B.3.1 #5, 1115B.4.1 #3, 1115B.5	
Federal: 4.17.3	

19 - 2	Balcony Multiple User Restroom	Priority: 2	
Install s		\$10	00
Notes:	Federal required signage is centered 46-1/2 Raise signage.	" (60" req) above the finished floor.	
State:	1115B.6, 1117B.5.1 #1		
Federal:	4.30.4		
Replace	or reposition dispensers or mirrors	\$20	00
Notes:	Mirror is mounted so bottom of reflecting sur floor.	face is 45" (40" max) above the finish	ied
State:	1115B.8.1		
Federal:	4.19.6		
Replace	or reposition dispensers or mirrors	\$50	00
Notes:	Towel dispenser is 51" (40" max) and soap of finished floor.	dispenser is 44" (40" max) above the	
State:	1115B.8.3		
Federal:	4.23.7		
Modify I	avatory/counter clearances	\$1,50	00
Notes:	Space under the bowl is 25-1/2" (27" min) w	hen measured 8" from the front edge.	
State:	1115B.4.3 #2		
Federal:	4.19.2		
Replace	or adjust water controls	\$50	00
		· · · · · · · · · · · · · · · · · · ·	
Notes:	Water valve remains open for 2 seconds (10	seconds min).	
	Water valve remains open for 2 seconds (10 1115B.8.3	seconds min).	
State:		seconds min).	
State: Federal:	1115B.8.3	seconds min). \$2,50	00
State: Federal: Provide	1115B.8.3 4.19.5, 4.27.4	\$2,50	00
State: Federal: Provide Notes:	1115B.8.3 4.19.5, 4.27.4 an additional front transfer stall	\$2,50	00
State: Federal: Provide Notes: State:	1115B.8.3 4.19.5, 4.27.4 an additional front transfer stall Accessible front transfer stall is not provided 1115B.3.1 #5, 1115B.4.1 #3, 1115B.5	\$2,50	00
State: Federal: Provide Notes: State: Federal:	1115B.8.3 4.19.5, 4.27.4 an additional front transfer stall Accessible front transfer stall is not provided 1115B.3.1 #5, 1115B.4.1 #3, 1115B.5	\$2,50	
State: Federal: Provide Notes: State: Federal: Replace	1115B.8.3 4.19.5, 4.27.4 an additional front transfer stall Accessible front transfer stall is not provided 1115B.3.1 #5, 1115B.4.1 #3, 1115B.5 4.17.3	\$2,50 \$10	
State: Federal: Provide Notes: State: Federal: Replace Notes:	1115B.8.3 4.19.5, 4.27.4 an additional front transfer stall Accessible front transfer stall is not provided 1115B.3.1 #5, 1115B.4.1 #3, 1115B.5 4.17.3 or reposition dispensers or mirrors	\$2,50 \$10	
State: Federal: Provide Notes: State: Federal: Replace Notes: State:	1115B.8.3 4.19.5, 4.27.4 an additional front transfer stall Accessible front transfer stall is not provided 1115B.3.1 #5, 1115B.4.1 #3, 1115B.5 4.17.3 or reposition dispensers or mirrors Seat cover dispenser is 42" (40" max) above 1115B.8.3	\$2,50 \$10	
State: Federal: Provide Notes: State: Federal: Replace Notes: State: Federal:	1115B.8.3 4.19.5, 4.27.4 an additional front transfer stall Accessible front transfer stall is not provided 1115B.3.1 #5, 1115B.4.1 #3, 1115B.5 4.17.3 or reposition dispensers or mirrors Seat cover dispenser is 42" (40" max) above 1115B.8.3	\$2,50 \$10	00
State: Federal: Provide Notes: State: Federal: Replace Notes: State: Federal:	1115B.8.3 4.19.5, 4.27.4 an additional front transfer stall Accessible front transfer stall is not provided 1115B.3.1 #5, 1115B.4.1 #3, 1115B.5 4.17.3 or reposition dispensers or mirrors Seat cover dispenser is 42" (40" max) above 1115B.8.3 4.23.7	\$2,50 \$10 e the finished floor. \$35 toilet. Side grab bar is positioned so t	50
State: Federal: Provide Notes: State: Federal: Replace Notes: State: Federal: Replace	1115B.8.3 4.19.5, 4.27.4 an additional front transfer stall Accessible front transfer stall is not provided 1115B.3.1 #5, 1115B.4.1 #3, 1115B.5 4.17.3 or reposition dispensers or mirrors Seat cover dispenser is 42" (40" max) above 1115B.8.3 4.23.7 or modify grab bars Side grab bar is 21" (24" min) in front of the	\$2,50 \$10 e the finished floor. \$35 toilet. Side grab bar is positioned so t	50

Floor E	alcony	
19 - 2	Multiple User Restroom	Priority: 2
Modify s	tall partitions and doors	\$500
Notes:	Stall width is 59-1/2" (60" min).	
State:	-	
Federal:	4.17.3	
Provide	or replace stall door hardware	\$100
Notes:	Stall door does not have U-shaped handle on the ba	ack. Stall door is not self-closing.
State:	1115B.3.1 #4.5	
Federal:	4.13.9	





Selland Arena (SA)

Floor Loge 7 - 1 Hazard	Priority: 2
Remove overhanging or protruding object	•
<u> </u>	(4" max) and is 48" (not between 27" to 80")
above the finished floor.	(4 max) and is 40 (not between 27 to 60)
State: 1133B.8.6.1	
Federal: 4.4.1	
7 - 2 Hazard	Priority: 2
Remove overhanging or protruding object	ts \$100
Notes: Sanitary napkin dispenser protrude to 80") above the finished floor.	es 6-1/2" (4" max) and is 45-1/4" (not between 27"
State: 1133B.8.6.1	
Federal: 4.4.1	
8 - 1 Door/Gate	Priority: 2
Adjust door closer	\$100
Notes: Operating effort is 12 lbs (5 lbs ma	ax).
State: 1133B.2.5	
Federal: 4.13.11	
Provide additional strike edge clearance	\$3,000
Notes: Strike-edge clearance on swing-signature	de is 11-1/2" (18" min).
State: 1133B.2.4.3	
Federal: 4.13.6	
Provide additional strike edge clearance	\$3,000
Notes: Strike-edge clearance on push-sid	e is 11-1/2" (12" min).
State: 1133B.2.4.3	
Federal: 4.13.6	
8 - 2 Door/Gate	Priority: 2
Adjust door closer	\$100
Notes: Operating effort is 29 lbs (5 lbs ma	ax).
State: 1133B.2.5	
Federal: 4.13.11	
Provide additional strike edge clearance	\$3,000
Notes: Strike-edge clearance on swing-signature	de is 10-1/2" (18" min).
State: 1133B.2.4.3	·
Federal: 4.13.6	
Provide additional strike edge clearance	\$3,000
Notes: Strike-edge clearance on push-sid	
State: 1133B.2.4.3	······································
Federal: 4.13.6	
	oor Loge Page 50
J. J. 2000	g-

Floor Loge Page 5 Selland Arena

Floor Loge	
8 - 3 Door/Gate	Priority: 2
Adjust door closer	\$100
Notes: Operating effort is 16 lbs (5 lbs max).	
State: 1133B.2.5	
Federal: 4.13.11	
Provide additional strike edge clearance	\$3,000
Notes: Strike-edge clearance on swing-side is 10-1/2" (18"	min).
State: 1133B.2.4.3	
Federal: 4.13.6	
Provide additional strike edge clearance	\$3,000
Notes: Strike-edge clearance on push-side is 10-1/2" (12"	min).
State: 1133B.2.4.3	
Federal: 4.13.6	
8 - 4 Door/Gate	Priority: 2
Adjust door closer	\$100
Notes: Operating effort is 15 lbs (5 lbs max).	
State: 1133B.2.5	
Federal: 4.13.11	
Provide additional strike edge clearance	\$3,000
Notes: Strike-edge clearance on swing-side is 11" (18" mir	n).
State: 1133B.2.4.3	
Federal: 4.13.6	
Provide additional strike edge clearance	\$3,000
Notes: Strike-edge clearance on push-side is 11" (12" min).
State: 1133B.2.4.3	
State. 1133B.2.4.3	

Floor Loge	
8 - 5 Door/Gate	Priority: 2
Adjust door closer	\$100
Notes: Operating effort is 20 lbs (5 lbs max).	
State: 1133B.2.5	
Federal: 4.13.11	
Install or modify permanent room signs	\$250
Notes: Federal required signage is centered a	t 48-1/2" (60" req) above the finished floor.
State: -	
Federal: 1117B.5.7, 4.30.6	
Install or modify permanent room signs	\$250
Notes: California required signage is not provi (60" req) above the finished floor.	ded. Inadequate signage is centered at 64"
State: -	
Federal: 1117B.5.7, 4.30.6	
8 - 6 Door/Gate	Priority: 2
Adjust door closer	\$100
Notes: Operating effort exceeds 5 lbs (5 lbs m	nax).
State: 1133B.2.5	
Federal: 4.13.11	
Install or modify permanent room signs	\$250
Notes: Federal required signage is centered a	t 47-1/2" (60" req) above the finished floor.
State: -	
Federal: 1117B.5.7, 4.30.6	
8 - 7 Door/Gate	Priority: 2
Adjust door closer	\$100
Notes: Operating effort is 16 lbs (5 lbs max).	
State: 1133B.2.5	
Federal: 4.13.11	
Install or modify permanent room signs	\$250
Notes: Federal required signage is centered a	t 48" (60" req) above the finished floor.
State: -	
Federal: 1117B.5.7, 4.30.6	

Floor Loge		
8 - 8 Door/Gate	Priority: 1	
Adjust door closer	<u> </u>	\$100
Notes: Operating effort is 18 lbs (5 lbs max).		
State: 1133B.2.5		
Federal: 4.13.11		
Install or modify permanent room signs		\$250
Notes: There is an exit sign but Braille is not provided.		
State: -		
Federal: 1117B.5.7, 4.30.6		
8 - 9 Door/Gate	Priority: 1	
Adjust door closer		\$100
Notes: Operating effort is 20 lbs (5 lbs max).		
State: 1133B.2.5		
Federal: 4.13.11		
8 - 10 Door/Gate	Priority: 1	
Adjust door closer		\$100
Notes: Operating effort is 30 lbs (5 lbs max).		
State: 1133B.2.5		
Federal: 4.13.11		
Install or modify permanent room signs		\$250
Notes: There is an exit sign but Braille is not provided.		
State: -		
<u>Federal</u> : 1117B.5.7, 4.30.6		
8 - 11 Door/Gate	Priority: 1	
Adjust door closer		\$100
Notes: Operating effort is 30 lbs (5 lbs max).		
State: 1133B.2.5		
Federal: 4.13.11		
8 - 12 Door/Gate	Priority: 1	
Adjust door closer		\$100
Notes: Operating effort is 30 lbs (5 lbs max).		
State: 1133B.2.5		
Federal: 4.13.11		
Install or modify permanent room signs		\$250
Notes: There is an exit sign but Braille is not provided.		
State: -		
Federal: 1117B.5.7, 4.30.6		

Floor Loge		
8 - 13 Door/Gate	Priority: 1	
Adjust door closer		\$100
Notes: Operating effort is 15 lbs (5 lbs max).		
State: 1133B.2.5		
Federal: 4.13.11		
8 - 14 Door/Gate	Priority: 1	
Adjust door closer		\$100
Notes: Operating effort is 18 lbs (5 lbs max).		
State: 1133B.2.5		
Federal: 4.13.11		
Install or modify permanent room signs		\$250
Notes: There is an exit sign but Braille is not provided.		
State: -		
Federal: 1117B.5.7, 4.30.6		
8 - 15 Door/Gate	Priority: 1	
Adjust door closer		\$100
Notes: Operating effort is 24 lbs (5 lbs max).		
State: 1133B.2.5		
Federal: 4.13.11		
8 - 16 Door/Gate	Priority: 1	
Adjust door closer		\$100
Notes: Operating effort is 24 lbs (5 lbs max).		
State: 1133B.2.5		
Federal: 4.13.11		
Install or modify permanent room signs		\$250
Notes: There is an exit sign but Braille is not provided.		
State: -		
Federal: 1117B.5.7, 4.30.6		
8 - 17 Door/Gate	Priority: 1	
Adjust door closer		\$100
Notes: Operating effort is 22 lbs (5 lbs max).		
State: 1133B.2.5		
Federal: 4.13.11		

Floor Loge		
8 - 18 Door/Gate	Priority: 1	
Adjust door closer		\$100
Notes: Operating effort exceeds 5 lbs (5 lbs max).		<u> </u>
State: 1133B.2.5		
Federal: 4.13.11		
Install or modify permanent room signs		\$250
Notes: There is an exit sign but Braille is not provided.		
State: -		
Federal: 1117B.5.7, 4.30.6		
8 - 19 Door/Gate	Priority: 1	
Adjust door closer		\$100
Notes: Operating effort exceeds 5 lbs (5 lbs max).		
State: 1133B.2.5		
Federal: 4.13.11		
8 - 20 Door/Gate	Priority: 1	
Adjust door closer		\$100
Notes: Operating effort exceeds 5 lbs (5 lbs max).		
State: 1133B.2.5		
Federal: 4.13.11		
Install or modify permanent room signs		\$250
Notes: There is an exit sign but Braille is not provided.		
State: -		
Federal: 1117B.5.7, 4.30.6		
8 - 21 Door/Gate	Priority: 1	
Adjust door closer		\$100
Notes: Operating effort exceeds 5 lbs (5 lbs max).		
State: 1133B.2.5		
Federal: 4.13.11		
8 - 22 Door/Gate	Priority: 2	
Adjust door closer		\$100
Notes: Operating effort is 15 lbs (5 lbs max).		
State: 1133B.2.5		
Federal: 4.13.11		
Provide additional strike edge clearance		\$3,000
Notes: Strike-edge clearance on swing-side is 11" (18" min).		
State: 1133B.2.4.3		

State	Floor Loge		
Adjust door closer		Priority: 2	
State: 1133B.2.5 Federal: 4.13.11 Provide additional strike edge clearance \$3,000 Notes: Strike-edge clearance on push-side is 7-3/4" (12" min). State: 1133B.2.4.3 Federal: 4.13.6 8 - 24 Door/Gate Priority: 1 Adjust door closer \$100 Notes: Operating effort is 25 lbs (5 lbs max). State: 1133B.2.5 Federal: 4.13.11 Install or modify permanent room signs \$250 Notes: There is an exit sign but Braille is not provided. State: - Federal: 1117B.5.7, 4.30.6 8 - 25 Door/Gate Priority: 1 Adjust door closer \$100 Notes: Operating effort is 15 lbs (5 lbs max). State: 1133B.2.5 Federal: 4.13.11 8 - 26 Door/Gate Priority: 1 Adjust door closer \$100 Notes: Operating effort is 16 lbs (5 lbs max). State: 1133B.2.5 Federal: 4.13.11		-	\$100
Federal: 4.13.11 Provide additional strike edge clearance \$3,000 Notes: Strike-edge clearance on push-side is 7-3/4" (12" min). State: 1133B.2.4.3 Federal: 4.13.6 8-24 Door/Gate	Notes: Operating effort is 16 lbs (5 lbs max).		
Provide additional strike edge clearance \$3,000 Notes: Strike-edge clearance on push-side is 7-3/4" (12" min). State: 1133B.2.4.3 Federal: 4.13.6 8-24 Door/Gate Priority:1 Adjust door closer \$100 Notes: Operating effort is 25 lbs (5 lbs max). State: 1133B.2.5 Federal: 4.13.11 Install or modify permanent room signs \$250 Notes: There is an exit sign but Braille is not provided. State: - Federal: 1117B.5.7, 4.30.6 8-25 Door/Gate Priority:1 Adjust door closer \$100 Notes: Operating effort is 15 lbs (5 lbs max). State: 1133B.2.5 Federal: 4.13.11 8-27 Door/Gate Priority:1 Adjust door closer \$100 Notes: Operating effort is 16 lbs (5 lbs max). State: 1133B.2.5 Federal: 4.13.11 8-27 Door/Gate Priority:1 Adjust door closer \$100	State: 1133B.2.5		
Notes: Strike-edge clearance on push-side is 7-3/4" (12" min).	Federal: 4.13.11		
State: 1133B.2.4.3 Federal: 4.13.6 8 - 24 Door/Gate Priority: 1 Adjust door closer \$100 Notes: Operating effort is 25 lbs (5 lbs max). State: 1133B.2.5 Federal: 4.13.11 Install or modify permanent room signs \$250 Notes: There is an exit sign but Braille is not provided. State: - Federal: 1117B.5.7, 4.30.6 8 - 25 Door/Gate Priority: 1 Adjust door closer \$100 Notes: Operating effort is 15 lbs (5 lbs max). State: 1133B.2.5 Federal: 4.13.11 8 - 27 Door/Gate Priority: 1 Adjust door closer \$100 Notes: Operating effort is 16 lbs (5 lbs max). State: 1133B.2.5 Federal: 4.13.11 Adjust door closer \$100 Notes: Operating effort is 17 lbs (5 lbs max). State: 1133B.2.5 Federal: 4.13.11 Install or modify permanent room signs \$250 Notes:	Provide additional strike edge clearance		\$3,000
Federal: 4.13.6 8 - 24 Door/Gate Priority: 1 Adjust door closer \$100 Notes: Operating effort is 25 lbs (5 lbs max). State: 1133B.2.5 Federal: 4.13.11 Install or modify permanent room signs \$250 Notes: There is an exit sign but Braille is not provided. State: - Federal: 1117B.5.7, 4.30.6 8 - 25 Door/Gate Priority:1 Adjust door closer \$100 Notes: Operating effort is 15 lbs (5 lbs max). State: 1133B.2.5 Federal: 4.13.11 8 - 26 Door/Gate Priority:1 Adjust door closer \$100 Notes: Operating effort is 16 lbs (5 lbs max). State: 1133B.2.5 Federal: 4.13.11 Adjust door closer \$100 Notes: Operating effort is 17 lbs (5 lbs max). State: 1133B.2.5 Federal: 4.13.11 Install or modify permanent room signs \$250 Notes: There is an exit sign but Braille is not provided.	Notes: Strike-edge clearance on push-side is 7-3/4" (12" min).		
8 - 24 Door/Gate Priority: 1 Adjust door closer \$100 Notes: Operating effort is 25 lbs (5 lbs max). State: 1133B.2.5 Federal: 4.13.11 Install or modify permanent room signs \$250 Notes: There is an exit sign but Braille is not provided. State: - Federal: 1117B.5.7, 4.30.6 8 - 25 Door/Gate Priority: 1 Adjust door closer \$100 Notes: Operating effort is 15 lbs (5 lbs max). State: 1133B.2.5 Federal: 4.13.11 8 - 26 Door/Gate Priority: 1 Adjust door closer \$100 Notes: Operating effort is 16 lbs (5 lbs max). State: 1133B.2.5 Federal: 4.13.11 8 - 27 Door/Gate Priority: 1 Adjust door closer \$100 Notes: Operating effort is 17 lbs (5 lbs max). State: 1133B.2.5 Federal: 4.13.11 Install or modify permanent room signs \$250	State: 1133B.2.4.3		
Adjust door closer \$100 Notes: Operating effort is 25 lbs (5 lbs max). State: 1133B.2.5 Federal: 4.13.11 Install or modify permanent room signs \$250 Notes: There is an exit sign but Braille is not provided. State: - Federal: 1117B.5.7, 4.30.6 8 - 25 Door/Gate Priority: 1 Adjust door closer \$100 Notes: Operating effort is 15 lbs (5 lbs max). State: 1133B.2.5 Federal: 4.13.11 8 - 26 Door/Gate Priority: 1 Adjust door closer \$100 Notes: Operating effort is 16 lbs (5 lbs max). State: 1133B.2.5 Federal: 4.13.11 8 - 27 Door/Gate Priority: 1 Adjust door closer \$100 Notes: Operating effort is 17 lbs (5 lbs max). State: 1133B.2.5 Federal: 4.13.11 Install or modify permanent room signs \$250 Notes: There is an exit sign but Braille is not provided.	Federal: 4.13.6		
Notes: Operating effort is 25 lbs (5 lbs max). State: 1133B.2.5 Federal: 4.13.11 Install or modify permanent room signs \$250 Notes: There is an exit sign but Braille is not provided. State: - Federal: 1117B.5.7, 4.30.6 8 - 25 Door/Gate Priority: 1 Adjust door closer \$100 Notes: Operating effort is 15 lbs (5 lbs max). State: 1133B.2.5 Federal: 4.13.11 8 - 26 Door/Gate Priority: 1 Adjust door closer \$100 Notes: Operating effort is 16 lbs (5 lbs max). State: 1133B.2.5 Federal: 4.13.11 8 - 27 Door/Gate Priority: 1 Adjust door closer \$100 Notes: Operating effort is 17 lbs (5 lbs max). State: 1133B.2.5 Federal: 4.13.11 Install or modify permanent room signs \$250 Notes: There is an exit sign but Braille is not provided.	8 - 24 Door/Gate	Priority: 1	
State: 1133B.2.5 Federal: 4.13.11 Install or modify permanent room signs \$250 Notes: There is an exit sign but Braille is not provided. State: - Federal: 1117B.5.7, 4.30.6 8 - 25 Door/Gate Priority: 1 Adjust door closer \$100 Notes: Operating effort is 15 lbs (5 lbs max). State: 1133B.2.5 Federal: 4.13.11 Priority: 1 Adjust door closer \$100 Notes: Operating effort is 16 lbs (5 lbs max). State: 1133B.2.5 Federal: 4.13.11 8 - 27 Door/Gate Priority: 1 Adjust door closer \$100 Notes: Operating effort is 17 lbs (5 lbs max). State: 1133B.2.5 Federal: 4.13.11 Install or modify permanent room signs \$250 Notes: There is an exit sign but Braille is not provided.	Adjust door closer		\$100
Install or modify permanent room signs \$250	Notes: Operating effort is 25 lbs (5 lbs max).		
Install or modify permanent room signs Notes: There is an exit sign but Braille is not provided. State: - Federal: 1117B.5.7, 4.30.6 8 - 25 Door/Gate Priority: 1 Adjust door closer \$100 Notes: Operating effort is 15 lbs (5 lbs max). State: 1133B.2.5 Federal: 4.13.11 8 - 26 Door/Gate Priority: 1 Adjust door closer \$100 Notes: Operating effort is 16 lbs (5 lbs max). State: 1133B.2.5 Federal: 4.13.11 8 - 27 Door/Gate Priority: 1 Adjust door closer \$100 Notes: Operating effort is 16 lbs (5 lbs max). State: 1133B.2.5 Federal: 4.13.11 8 - 27 Door/Gate Priority: 1 Adjust door closer \$100 Notes: Operating effort is 17 lbs (5 lbs max). State: 1133B.2.5 Federal: 4.13.11 Install or modify permanent room signs \$250 Notes: There is an exit sign but Braille is not provided.	State: 1133B.2.5		
Notes: There is an exit sign but Braille is not provided. State: - Federal: 1117B.5.7, 4.30.6 8 - 25 Door/Gate Priority: 1 Adjust door closer \$100 Notes: Operating effort is 15 lbs (5 lbs max). State: 1133B.2.5 Federal: 4.13.11 8 - 26 Door/Gate Priority: 1 Adjust door closer \$100 Notes: Operating effort is 16 lbs (5 lbs max). State: 1133B.2.5 Federal: 4.13.11 8 - 27 Door/Gate Priority: 1 Adjust door closer \$100 Notes: Operating effort is 16 lbs (5 lbs max). State: 1133B.2.5 Federal: 4.13.11 8 - 27 Door/Gate Priority: 1 Adjust door closer \$100 Notes: Operating effort is 17 lbs (5 lbs max). State: 1133B.2.5 Federal: 4.13.11 Install or modify permanent room signs \$250 Notes: There is an exit sign but Braille is not provided.	Federal: 4.13.11		
State: - Federal: 1117B.5.7, 4.30.6 8 - 25 Door/Gate Priority: 1 Adjust door closer \$100 Notes: Operating effort is 15 lbs (5 lbs max). State: 1133B.2.5 Federal: 4.13.11 8 - 26 Door/Gate Priority: 1 Adjust door closer \$100 Notes: Operating effort is 16 lbs (5 lbs max). State: 1133B.2.5 Federal: 4.13.11 8 - 27 Door/Gate Priority: 1 Adjust door closer \$100 Notes: Operating effort is 17 lbs (5 lbs max). State: 1133B.2.5 Federal: 4.13.11 Install or modify permanent room signs \$250 Notes: There is an exit sign but Braille is not provided.	Install or modify permanent room signs		\$250
Federal: 1117B.5.7, 4.30.6 8 - 25 Door/Gate Priority: 1 Adjust door closer \$100 Notes: Operating effort is 15 lbs (5 lbs max). State: 1133B.2.5 Federal: 4.13.11 8 - 26 Door/Gate Priority: 1 Adjust door closer \$100 Notes: Operating effort is 16 lbs (5 lbs max). State: 1133B.2.5 Federal: 4.13.11 Adjust door closer \$100 Notes: Operating effort is 17 lbs (5 lbs max). State: 1133B.2.5 Federal: 4.13.11 Install or modify permanent room signs \$250 Notes: There is an exit sign but Braille is not provided.	Notes: There is an exit sign but Braille is not provided.		
8 - 25 Door/Gate Priority: 1 Adjust door closer \$100 Notes: Operating effort is 15 lbs (5 lbs max). \$100 State: 1133B.2.5 Priority: 1 Federal: 4.13.11 Priority: 1 Adjust door closer \$100 Notes: Operating effort is 16 lbs (5 lbs max). \$100 State: 1133B.2.5 Priority: 1 Adjust door closer \$100 Notes: Operating effort is 17 lbs (5 lbs max). \$100 State: 1133B.2.5 Federal: 4.13.11 Install or modify permanent room signs \$250 Notes: There is an exit sign but Braille is not provided.	State: -		
Adjust door closer \$100 Notes: Operating effort is 15 lbs (5 lbs max). State: 1133B.2.5 Federal: 4.13.11 8 - 26 Door/Gate Priority: 1 Adjust door closer \$100 Notes: Operating effort is 16 lbs (5 lbs max). State: 1133B.2.5 Federal: 4.13.11 8 - 27 Door/Gate Priority: 1 Adjust door closer \$100 Notes: Operating effort is 17 lbs (5 lbs max). State: 1133B.2.5 Federal: 4.13.11 Install or modify permanent room signs \$250 Notes: There is an exit sign but Braille is not provided.	Federal: 1117B.5.7, 4.30.6		
Notes: Operating effort is 15 lbs (5 lbs max). State: 1133B.2.5 Federal: 4.13.11 8 - 26 Door/Gate Priority: 1 Adjust door closer \$100 Notes: Operating effort is 16 lbs (5 lbs max). State: 1133B.2.5 Federal: 4.13.11 8 - 27 Door/Gate Priority: 1 Adjust door closer \$100 Notes: Operating effort is 17 lbs (5 lbs max). State: 1133B.2.5 Federal: 4.13.11 Install or modify permanent room signs \$250 Notes: There is an exit sign but Braille is not provided.	8 - 25 Door/Gate	Priority: 1	
State: 1133B.2.5 Federal: 4.13.11 8 - 26 Door/Gate Priority: 1 Adjust door closer \$100 Notes: Operating effort is 16 lbs (5 lbs max). State: 1133B.2.5 Federal: 4.13.11 8 - 27 Door/Gate Priority: 1 Adjust door closer \$100 Notes: Operating effort is 17 lbs (5 lbs max). State: 1133B.2.5 Federal: 4.13.11 Install or modify permanent room signs \$250 Notes: There is an exit sign but Braille is not provided.	Adjust door closer		\$100
Federal: 4.13.11 8 - 26 Door/Gate Priority: 1 Adjust door closer \$100 Notes: Operating effort is 16 lbs (5 lbs max). State: 1133B.2.5 Federal: 4.13.11 8 - 27 Door/Gate Priority: 1 Adjust door closer \$100 Notes: Operating effort is 17 lbs (5 lbs max). State: 1133B.2.5 Federal: 4.13.11 Install or modify permanent room signs \$250 Notes: There is an exit sign but Braille is not provided.	Notes: Operating effort is 15 lbs (5 lbs max).		
8 - 26 Door/GatePriority: 1Adjust door closer\$100Notes: Operating effort is 16 lbs (5 lbs max).State: 1133B.2.5Federal: 4.13.118 - 27 Door/GatePriority: 1Adjust door closer\$100Notes: Operating effort is 17 lbs (5 lbs max).State: 1133B.2.5Federal: 4.13.11Install or modify permanent room signs\$250Notes: There is an exit sign but Braille is not provided.	State: 1133B.2.5		
Adjust door closer Notes: Operating effort is 16 lbs (5 lbs max). State: 1133B.2.5 Federal: 4.13.11 8 - 27 Door/Gate Priority: 1 Adjust door closer \$100 Notes: Operating effort is 17 lbs (5 lbs max). State: 1133B.2.5 Federal: 4.13.11 Install or modify permanent room signs \$250 Notes: There is an exit sign but Braille is not provided.	Federal: 4.13.11		
Notes: Operating effort is 16 lbs (5 lbs max). State: 1133B.2.5 Federal: 4.13.11 8 - 27 Door/Gate Priority: 1 Adjust door closer \$100 Notes: Operating effort is 17 lbs (5 lbs max). State: 1133B.2.5 Federal: 4.13.11 Install or modify permanent room signs \$250 Notes: There is an exit sign but Braille is not provided.	8 - 26 Door/Gate	Priority: 1	
State: 1133B.2.5 Federal: 4.13.11 8 - 27 Door/Gate Priority: 1 Adjust door closer \$100 Notes: Operating effort is 17 lbs (5 lbs max). State: 1133B.2.5 Federal: 4.13.11 Install or modify permanent room signs \$250 Notes: There is an exit sign but Braille is not provided.	Adjust door closer		\$100
Federal: 4.13.11 8 - 27 Door/Gate Priority: 1 Adjust door closer \$100 Notes: Operating effort is 17 lbs (5 lbs max). State: 1133B.2.5 Federal: 4.13.11 Install or modify permanent room signs \$250 Notes: There is an exit sign but Braille is not provided.	Notes: Operating effort is 16 lbs (5 lbs max).		
8 - 27 Door/Gate Priority: 1 Adjust door closer \$100 Notes: Operating effort is 17 lbs (5 lbs max). State: 1133B.2.5 Federal: 4.13.11 Install or modify permanent room signs \$250 Notes: There is an exit sign but Braille is not provided.	State: 1133B.2.5		
Adjust door closer Notes: Operating effort is 17 lbs (5 lbs max). State: 1133B.2.5 Federal: 4.13.11 Install or modify permanent room signs \$250 Notes: There is an exit sign but Braille is not provided.	Federal: 4.13.11		
Notes: Operating effort is 17 lbs (5 lbs max). State: 1133B.2.5 Federal: 4.13.11 Install or modify permanent room signs \$250 Notes: There is an exit sign but Braille is not provided.	8 - 27 Door/Gate	Priority: 1	
State: 1133B.2.5 Federal: 4.13.11 Install or modify permanent room signs \$250 Notes: There is an exit sign but Braille is not provided.	Adjust door closer		\$100
Federal: 4.13.11 Install or modify permanent room signs \$250 Notes: There is an exit sign but Braille is not provided.	Notes: Operating effort is 17 lbs (5 lbs max).		
Install or modify permanent room signs \$250 Notes: There is an exit sign but Braille is not provided.	State: 1133B.2.5		
Notes: There is an exit sign but Braille is not provided.	Federal: 4.13.11		
	Install or modify permanent room signs		\$250
State: -	Notes: There is an exit sign but Braille is not provided.		
	State: -		
Federal: 1117B.5.7, 4.30.6	Federal: 1117B.5.7, 4.30.6		

Floor			
8 - 28	Door/Gate	Priority: 1	
Adjust	door closer	\$1	00
Notes:	Operating effort is 11 lbs (5 lbs max).		
State:	1133B.2.5		
Federal	: 4.13.11		
8 - 29	Door/Gate	Priority: 1	
Adjust	door closer	\$1	00
Notes:	Door closer has a sweep time of 1 second (lbs (5 lbs max).	3 seconds min). Operating effort is 1	7
State:	1133B.2.5, 1133B.2.5.1		
Federal	4.13.10, 4.13.11		
8 - 30	Door/Gate	Priority: 1	
Adjust	door closer	\$1	00
Notes:	Operating effort is 15 lbs (5 lbs max).		
State:	1133B.2.5		
Federal	: 4.13.11		
Install d	or modify permanent room signs	\$2	50
Notes:	There is an exit sign but Braille is not provid	led.	
State:	-		
Federal	: 1117B.5.7, 4.30.6		
8 - 31	Door/Gate	Priority: 1	
Adjust	door closer	\$1	00
Notes:	Operating effort is 11 lbs (5 lbs max).		
State:	1133B.2.5		
Federal	: 4.13.11		

Notes: Operating effort exceeds 5 lbs (5 lbs max). State: 1133B.2.5 Federal: 4.13.11	100
Notes: Operating effort exceeds 5 lbs (5 lbs max). State: 1133B.2.5 Federal: 4.13.11 Provide or modify door kickplate \$7	
State: 1133B.2.5 Federal: 4.13.11 Provide or modify door kickplate \$	100
Federal: 4.13.11 Provide or modify door kickplate \$7	100
Provide or modify door kickplate \$	100
<u> </u>	100
Notes: Doorstop is mounted on kickplate.	
State: 1133B.2.6	
Federal: -	
Install or modify permanent room signs \$2	250
Notes: There is an exit sign but Braille is not provided.	
State: -	
Federal: 1117B.5.7, 4.30.6	
8 - 33 Door/Gate Priority: 1	
Adjust door closer \$	100
Notes: Operating effort exceeds 5 lbs (5 lbs max).	
State: 1133B.2.5	
Federal: 4.13.11	
Provide or modify door kickplate \$	100
Notes: Doorstop is mounted on kickplate.	
State: 1133B.2.6	
Federal: -	
8 - 34 Door/Gate Priority: 1	
Adjust door closer \$	100
Notes: Operating effort exceeds 5 lbs (5 lbs max).	
State: 1133B.2.5	
Federal: 4.13.11	
Provide or modify door kickplate \$	100
Notes: Doorstop is mounted on kickplate.	
State: 1133B.2.6	
Federal: -	
Install or modify permanent room signs \$2	250
Notes: There is an exit sign but Braille is not provided.	
State: -	
Federal: 1117B.5.7, 4.30.6	

Floor Loge		
8 - 35 Door/Gate	Priority: 1	
Adjust door closer		\$100
Notes: Operating effort exceeds 5 lbs (5 lbs max).		
State: 1133B.2.5		
Federal: 4.13.11		
Provide or modify door kickplate		\$100
Notes: Doorstop is mounted on kickplate.		
State: 1133B.2.6		
Federal: -		
8 - 36 Door/Gate	Priority: 1	
Adjust door closer		\$100
Notes: Operating effort exceeds 5 lbs (5 lbs max).		
State: 1133B.2.5		
Federal: 4.13.11		
Provide or modify door kickplate		\$100
Notes: Doorstop is mounted on kickplate.		
State: 1133B.2.6		
Federal: -		
Install or modify permanent room signs		\$250
Notes: There is an exit sign but Braille is not provided.		
State: -		
Federal: 1117B.5.7, 4.30.6		
8 - 37 Door/Gate	Priority: 1	
Adjust door closer		\$100
Notes: Operating effort exceeds 5 lbs (5 lbs max).		
State: 1133B.2.5		
Federal: 4.13.11		
Provide or modify door kickplate		\$100
Notes: Doorstop is mounted on kickplate.		
State: 1133B.2.6		
Federal: -		

Floor L	.oge		
8 - 38	Door/Gate	Priority: 1	
Adjust c	loor closer		\$100
Notes:	Operating effort is 20 lbs (5 lbs max).		
State:	1133B.2.5		
Federal:	4.13.11		
Install o	r modify permanent room signs		\$250
Notes:	There is an exit sign but Braille is not provided.		
State:	-		
Federal:	1117B.5.7, 4.30.6		
8 - 39	Door/Gate	Priority: 1	
Adjust d	loor closer		\$100
Notes:	Operating effort is 16 lbs (5 lbs max).		
State:	1133B.2.5		
Federal:	4.13.11		
8 - 40	Door/Gate	Priority: 1	
Adjust d	loor closer		\$100
Notes:	Operating effort is 19 lbs (5 lbs max).		
State:	1133B.2.5		
Federal:	4.13.11		
Install o	r modify permanent room signs		\$250
Notes:	There is an exit sign but Braille is not provided.		
State:	-		
Federal:	1117B.5.7, 4.30.6		
8 - 41	Door/Gate	Priority: 1	
Adjust d	loor closer		\$100
Notes:	Door closer has a sweep time of 2 seconds (3 slbs (5 lbs max).	seconds min). Operating e	effort is 16
State:	1133B.2.5, 1133B.2.5.1		
Federal:	4.13.10, 4.13.11		

	loge Door/Gate	Priority: 1	
	loor closer	1 Honty. 1	\$100
Notes:			φισο
	Operating effort is 18 lbs (5 lbs max). 1133B.2.5		
State:	4.13.11		
			\$250
Notes:	r modify permanent room signs There is an exit sign but Braille is not provided.		Φ 230
	There is an exit sign but braille is not provided.	•	
State:	- 1117D 5 7 4 20 6		
	1117B.5.7, 4.30.6	Dui a vite u 4	
	Door/Gate	Priority: 1	
	loor closer		\$100
Notes:	Operating effort exceeds 5 lbs (5 lbs max).		
State:	1133B.2.5		
	4.13.11		
	Door/Gate	Priority: 1	*
	loor closer		\$100
Notes:	Operating effort exceeds 5 lbs (5 lbs max).		
State:	1133B.2.5		
	4.13.11		
	Door/Gate	Priority: 1	
	loor closer		\$100
Notes:	Operating effort exceeds 5 lbs (5 lbs max).		
State:	1133B.2.5		
Federal:	4.13.11		
8 - 46	Door/Gate	Priority: 1	
Install o	r modify permanent room signs		\$250
Notes:	There is an exit sign but Braille is not provided	•	
State:	-		
Federal:	1117B.5.7, 4.30.6		
Adjust d	loor closer		\$100
Notes:	Door closer has a sweep time of 2 seconds (3 lbs (5 lbs max).	seconds min). Operating	effort is 17
State:	1133B.2.5, 1133B.2.5.1		
Federal:	4.13.10, 4.13.11		

Floor Loge		
8 - 47 Door/Gate	Priority: 1	
Adjust door closer		\$100
Notes: Operating effort is 20 lbs (5 lbs max).		
State: 1133B.2.5		
Federal: 4.13.11		
8 - 48 Door/Gate	Priority: 1	
Adjust door closer		\$100
Notes: Operating effort is 22 lbs (5 lbs max).		
State: 1133B.2.5		
Federal: 4.13.11		
8 - 49 Door/Gate	Priority: 1	
Adjust door closer		\$100
Notes: Operating effort is 22 lbs (5 lbs max).		
State: 1133B.2.5		
Federal: 4.13.11		
8 - 50 Door/Gate	Priority: 1	
Adjust door closer		\$100
Notes: Operating effort is 18 lbs (5 lbs max).		
State: 1133B.2.5		
Federal: 4.13.11		
Install or modify permanent room signs		\$250
Notes: There is an exit sign but Braille is not provided.		
State: -		
Federal: 1117B.5.7, 4.30.6		
8 - 51 Door/Gate	Priority: 1	
Adjust door closer		\$100
Notes: Operating effort is 30 lbs (5 lbs max).		
State: 1133B.2.5		
Federal: 4.13.11		
8 - 52 Door/Gate	Priority: 1	
Adjust door closer		\$100
Notes: Operating effort is 30 lbs (5 lbs max).		
State: 1133B.2.5		
Federal: 4.13.11		

Floor Loge	
8 - 53 Door/Gate	Priority: 1
Adjust door closer	\$100
Notes: Operating effort exceeds 5 lbs (5 lbs max).	
State: 1133B.2.5	
Federal: 4.13.11	
8 - 54 Door/Gate	Priority: 1
Adjust door closer	\$100
Notes: Operating effort is 23 lbs (5 lbs max).	
State: 1133B.2.5	
Federal: 4.13.11	
8 - 55 Door/Gate	Priority: 1
Adjust door closer	\$100
Notes: Operating effort is 25 lbs (5 lbs max).	
State: 1133B.2.5	
Federal: 4.13.11	
8 - 56 Door/Gate	Priority: 1
Adjust door closer	\$100
Notes: Operating effort is 12 lbs (5 lbs max).	
State: 1133B.2.5	
Federal: 4.13.11	
Install or modify permanent room signs	\$250
Notes: There is an exit sign but Braille is not provided.	
State: -	
Federal: 1117B.5.7, 4.30.6	
8 - 57 Door/Gate	Priority: 1
Adjust door closer	\$100
Notes: Operating effort is 20 lbs (5 lbs max). Door closer be seconds min).	has a sweep time of 2 seconds (3
State: 1133B.2.5, 1133B.2.5.1	
Federal: 4.13.10, 4.13.11	
8 - 58 Door/Gate	Priority: 1
Adjust door closer	\$100
Notes: Operating effort is 23 lbs (5 lbs max). Door closer I seconds min).	has a sweep time of 1 second (3
State: 1133B.2.5, 1133B.2.5.1	
Federal: 4.13.10, 4.13.11	

Floor Loge		
8 - 59 Door/Gate	Priority: 1	
Adjust door closer		\$100
Notes: Operating effort is 11 lbs (5 lbs max).		
State: 1133B.2.5		
Federal: 4.13.11		
8 - 60 Door/Gate	Priority: 1	
Adjust door closer		\$100
Notes: Operating effort exceeds 5 lbs (5 lbs max).		
State: 1133B.2.5		
Federal: 4.13.11		
Provide or modify door kickplate		\$100
Notes: Doorstop is mounted on kickplate.		
State: 1133B.2.6		
Federal: -		
Install or modify permanent room signs		\$250
Notes: There is an exit sign but Braille is not provided.		
State: -		
Federal: 1117B.5.7, 4.30.6		
8 - 61 Door/Gate	Priority: 1	
Adjust door closer		\$100
Notes: Operating effort exceeds 5 lbs (5 lbs max).		
State: 1133B.2.5		
Federal: 4.13.11		
Provide or modify door kickplate		\$100
Notes: Doorstop is mounted on kickplate.		
State: 1133B.2.6		
Federal: -		
8 - 62 Door/Gate	Priority: 1	
Adjust door closer		\$100
Notes: Operating effort exceeds 5 lbs (5 lbs max).		
State: 1133B.2.5		
Federal: 4.13.11		
Provide or modify door kickplate		\$100
Notes: Doorstop is mounted on kickplate.		
State: 1133B.2.6		
Federal: -		

Floor Loge		
8 - 63 Door/Gate	Priority: 1	
Adjust door closer		\$100
Notes: Operating effort exceeds 5 lbs (5 lbs max).		
State: 1133B.2.5		
Federal: 4.13.11		
Provide or modify door kickplate		\$100
Notes: Doorstop is mounted on kickplate.		
State: 1133B.2.6		
Federal: -		
8 - 64 Door/Gate	Priority: 1	
Adjust door closer		\$100
Notes: Operating effort exceeds 5 lbs (5 lbs max).		
State: 1133B.2.5		
Federal: 4.13.11		
Provide or modify door kickplate		\$100
Notes: Doorstop is mounted on kickplate.		
State: 1133B.2.6		
Federal: -		
Install or modify permanent room signs		\$250
Notes: There is an exit sign but Braille is not provided.		
State: -		
Federal: 1117B.5.7, 4.30.6		
8 - 65 Door/Gate	Priority: 1	
Adjust door closer		\$100
Notes: Operating effort exceeds 5 lbs (5 lbs max).		
State: 1133B.2.5		
Federal: 4.13.11		
Provide or modify door kickplate		\$100
Notes: Doorstop is mounted on kickplate.		
State: 1133B.2.6		
Federal: -		

Floor	Loge	
8 - 66	Door/Gate	Priority: 1
Adjust	door closer	\$100
Notes:	Operating effort exceeds 5 lbs (5 lbs max	K).
State:	1133B.2.5	
Federal	4.13.11	
Provide	or modify door kickplate	\$100
Notes:	Doorstop is mounted on kickplate.	
State:	1133B.2.6	
Federal	: -	
8 - 67	Door/Gate	Priority: 1
Adjust	door closer	\$100
Notes:	Operating effort is 13 lbs (5 lbs max).	
State:	1133B.2.5	
Federal	4.13.11	
Provide	or modify door kickplate	\$100
Notes:	Doorstop is mounted on kickplate.	
State:	1133B.2.6	
Federal	-	
8 - 68	Door/Gate	Priority: 1
Adjust	door closer	\$100
Notes:	Operating effort is 14 lbs (5 lbs max). Do seconds min).	or closer has a sweep time of 2 seconds (3
State:	1133B.2.5, 1133B.2.5.1	
Federal	4.13.10, 4.13.11	
Provide	or modify door kickplate	\$100
Notes:	Doorstop is mounted on kickplate.	
State:	1133B.2.6	
Federal	: <u>-</u>	
Install o	or modify permanent room signs	\$250
Notes:	There is an exit sign but Braille is not pro	vided.
State:	-	
Federal	1117B.5.7, 4.30.6	

8 - 69 Door/Gate	Dulanih 4
	Priority: 1
Adjust door closer	\$100
Notes: Operating effort exceeds 5 lbs (5 lbs max).	
State: 1133B.2.5	
Federal: 4.13.11	
Provide or modify door kickplate	\$100
Notes: Doorstop is mounted on kickplate.	
State: 1133B.2.6	
Federal: -	
8 - 70 Door/Gate	Priority: 2
Adjust door closer	\$100
Notes: Operating effort is 13 lbs (5 lbs max).	
State: 1133B.2.5	
Federal: 4.13.11	
Provide additional strike edge clearance	\$3,000
Notes: Strike-edge clearance on swing-side is 10-1/2" (18" min).	
State: 1133B.2.4.3	
Federal: 4.13.6	
Provide additional strike edge clearance	\$3,000
Notes: Strike-edge clearance on push-side is 10-1/2" (12" min).	
State: 1133B.2.4.3	
Federal: 4.13.6	
Increase or provide maneuvering or clear floor area	\$2,500
Notes: Level space on swing-side is 54" (60" min).	
State: 1133B.2, 1133B.2.4.2, 1133B.7.5	
Federal: 4.13.6	

Floor Loge	
8 - 71 Door/Gate	Priority: 2
Adjust door closer	\$100
Notes: Operating effort is 11 lbs (5 lbs max).	
State: 1133B.2.5	
Federal: 4.13.11	
Provide additional strike edge clearance	\$3,000
Notes: Strike-edge clearance on swing-side is 10-1/2" (18" m	in).
State: 1133B.2.4.3	
Federal: 4.13.6	
Provide additional strike edge clearance	\$3,000
Notes: Strike-edge clearance on push-side is 10-1/2" (12" mi	n).
State: 1133B.2.4.3	
Federal: 4.13.6	
8 - 72 Door/Gate	Priority: 2
Adjust door closer	\$100
Notes: Operating effort is 16 lbs (5 lbs max).	
State: 1133B.2.5	
Federal: 4.13.11	
Provide additional strike edge clearance	\$3,000
Notes: Strike-edge clearance on push-side is 10" (12" min).	
State: 1133B.2.4.3	
Federal: 4.13.6	
Provide additional strike edge clearance	\$3,000
Notes: Level space on swing-side is 10" (18" min).	
State: 1133B.2.4.3	
0.0.0.	

Floor Loge	
8 - 73 Door/Gate	Priority: 2
Adjust door closer	\$100
Notes: Operating effort is 15 lbs (5 lbs max).	
State: 1133B.2.5	
Federal: 4.13.11	
Provide additional strike edge clearance	\$3,000
Notes: Strike-edge clearance on swing-side is 10-1/2" (18" min).
State: 1133B.2.4.3	
Federal: 4.13.6	
Provide additional strike edge clearance	\$3,000
Notes: Strike-edge clearance on push-side is 10-1/2" (12" min)	
State: 1133B.2.4.3	
Federal: 4.13.6	
8 - 74 Door/Gate	Priority: 2
Adjust door closer	\$100
Notes: Operating effort is 14 lbs (5 lbs max).	
State: 1133B.2.5	
Federal: 4.13.11	
Increase or provide maneuvering or clear floor area	\$2,500
Notes: Level space on swing-side is 49" (60" min).	
State: 1133B.2, 1133B.2.4.2, 1133B.7.5	
Federal: 4.13.6	
8 - 75 Door/Gate	Priority: 2
Adjust door closer	\$100
Notes: Operating effort is 10 lbs (5 lbs max).	
State: 1133B.2.5	
Federal: 4.13.11	
8 - 76 Door/Gate	Priority: 2
Adjust door closer	\$100
Notes: Operating effort is 10 lbs (5 lbs max).	
State: 1133B.2.5	
Federal: 4.13.11	

Floor L	oge		
10 - 1	Drinking Fountain	Priority: 3	
Replace	or reposition drinking fountain	\$3,	,500
Notes:	There are two identical drinking fountains. is 37" (36" max) above the finished floor. P	• • • • • • • • • • • • • • • • • • • •	eight
State:	1115B.4.6 #1, 1115B.4.6 #4, 1117B.4.6 #2		
Federal:	4.1.6, 4.15.2, 4.15.5		
10 - 2	Drinking Fountain	Priority: 3	
Replace	or reposition drinking fountain	\$3,	,500
Notes:	Depth is 13" (18" min). There are two drin height. Provide "hi-lo" drinking fountain.	king fountains but they are at the sam	ne
State:	1115B.4.6 #1, 1117B.4.6 #2		
Federal:	4.1.6, 4.15.5		
Replace	or adjust water controls	\$	500
Notes:	Control requires grasping and twisting.		
State:	1115B.4.6 #4		
Federal:	4.15.4		
Adjust w	vater stream	\$	100
Notes:	Bubbler directs water flow in a stream that	is 1" (4" min) high.	
State:	1115B.4.6 #5		
Federal:	4.15.3		

Floor L 13 - 1	Elevator Priority: 1	
Adjust o	r provide elevator signals and indicators	\$0
Notes:	Hallway lanterns are 60" (72" min) above the finished floor.	
State:	1116B.1.13	
Federal:	4.10.4 #1	
Enlarge	elevator	\$200,000
Notes:	Door width is 34" (36" min).	
State:	1116B.1.4	
Federal:	4.10.9	
Adjust e	levator controls and labeling	\$0
Notes:	Emergency stop button is not raised.	
State:	1116B.1.8	
Federal:	4.10.12 #3	
Reduce	gap between car and hall floors	\$0
Notes:	Gap between the car floor and the hall floor is 1-1/2" (1-1/4" max).	
State:	1116B.1.2	
Federal:	4.10.9	
Adjust e	levator operation	\$0
Notes:	Elevator comes to rest at 1-1/2" (1/2" max) of the floor surface.	
State:	1116B.1.2	
Federal:	4.10.2	
Adjust e	levator operation	\$0
Notes:	Optical, automatic door opening sensors are not provided. Door rerseconds (5 seconds min).	nains open for 2
State:	1116B.1.5, 1116B.1.7	
Federal:	4.10.6	
Adjust o	r provide elevator signals and indicators	\$0
Notes:	Numerals do not illuminate or provide audible signal sounds.	
State:	1116B.1.9	
Federal:	4.10.13	
Adjust e	levator controls and labeling	\$0
Notes:	Voice is required to use the communication system.	
State:	1116B.1.8	
Federal:	4.10.14	

13 - 2 Elevator Priority: 1	
Adjust or provide elevator signals and indicators	\$0
Notes: Hallway lanterns are 60" (72" min) above the finished floor.	
State: 1116B.1.13	
Federal: 4.10.4 #1	
Enlarge elevator	\$200,000
Notes: Door width is 34" (36" min).	
State: 1116B.1.4	
Federal: 4.10.9	
Adjust elevator controls and labeling	\$0
Notes: Emergency stop button is not raised.	
State: 1116B.1.8	
Federal: 4.10.12 #3	
Reduce gap between car and hall floors	\$0
Notes: Gap between the car floor and the hall floor is 1-1/2" (1-1/4" max).	
State: 1116B.1.2	
Federal: 4.10.9	
Adjust elevator operation	\$0
Notes: Elevator comes to rest at 1-1/2" (1/2" max) of the floor surface.	
State: 1116B.1.2	
Federal: 4.10.2	
Adjust elevator operation	\$0
Notes: Door remains fully open for 2 seconds (5 seconds min).	
State: 1116B.1.7	
Federal: 4.10.6	
Adjust elevator operation	\$0
Notes: Optical, automatic door opening sensors are not provided.	
State: 1116B.1.5	
Federal: 4.10.6	
Adjust or provide elevator signals and indicators	\$0
Notes: Numerals do not illuminate or provide audible signal sounds.	
State: 1116B.1.9	
Federal: 4.10.13	
Adjust elevator controls and labeling	\$0
Notes: Voice is required to use the communication system.	
State: 1116B.1.8	
Federal: 4.10.14	

Floor L	oge		
16 - 1	Transaction Counter	Priority: 2	
Provide	an accessible counter		\$4,000
Notes:	Concession stand counter is 44" (28" to 34" max) abo	ve the finished floor.	
State:	1122B.5		
Federal:	4.32.4		
16 - 2	Transaction Counter	Priority: 2	
Provide	an accessible counter		\$4,000
Notes:	Concession stand counter is 44" (28" to 34" max) abo	ve the finished floor.	
State:	1122B.5		
Federal:	4.00.4		

19 - I	Multiple User Restroom	Priority: 2
nstall si		\$100
Notes:	California signage on the door is centered at 62" (60" req) Raise signage.	above the finished floor.
State:	1115B.6	
Federal:	4.30.4	
Install si	ign	\$250
Notes:	Federal required signage is not provided on the latch side Symbol of Accessibility is not provided.	of the door. International
State: Federal:	1115B.6, 1117B.5.1 #1, 1117B.5.5 #3, 1117B.5.8.1.2 4.30.4	
Replace	or reposition dispensers or mirrors	\$200
Notes:	Mirrors are mounted so bottom of reflecting surface are 50 finished floor.	0" (40" max) above the
State:	1115B.8.1	
Federal:	4.19.6	
Replace	or reposition dispensers or mirrors	\$500
Notes:	Towel dispenser is 45-1/2" (40" max) and soap dispenser	is 40-1/2" (40" max)
	above the finished floor.	
State:	1115B.8.3	
State: Federal:	1115B.8.3	
Federal:	1115B.8.3	\$1,500
Federal:	1115B.8.3 4.23.7	
Federal: Modify l a	1115B.8.3 4.23.7 avatory/counter clearances	\$1,500 high.
Federal: Modify l a Notes:	1115B.8.3 4.23.7 avatory/counter clearances Clear space beneath the lavatory sink is 27-1/2" (29" min) 1115B.4.3 #2	
Federal: Modify I a Notes: State: Federal:	1115B.8.3 4.23.7 avatory/counter clearances Clear space beneath the lavatory sink is 27-1/2" (29" min) 1115B.4.3 #2	high.
Federal: Modify I a Notes: State: Federal:	1115B.8.3 4.23.7 avatory/counter clearances Clear space beneath the lavatory sink is 27-1/2" (29" min) 1115B.4.3 #2 4.19.2	high. \$500
Federal: Modify Ia Notes: State: Federal: Replace	1115B.8.3 4.23.7 avatory/counter clearances Clear space beneath the lavatory sink is 27-1/2" (29" min) 1115B.4.3 #2 4.19.2 or adjust water controls	high. \$500
Federal: Modify Ia Notes: State: Federal: Replace Notes: State:	1115B.8.3 4.23.7 avatory/counter clearances Clear space beneath the lavatory sink is 27-1/2" (29" min) 1115B.4.3 #2 4.19.2 or adjust water controls Sink faucet remains open for less than 10 seconds (10 seconds)	high. \$500
Federal: Modify Is Notes: State: Federal: Replace Notes: State: Federal:	1115B.8.3 4.23.7 avatory/counter clearances Clear space beneath the lavatory sink is 27-1/2" (29" min) 1115B.4.3 #2 4.19.2 or adjust water controls Sink faucet remains open for less than 10 seconds (10 seconds)	high. \$500
Federal: Modify Is Notes: State: Federal: Replace Notes: State: Federal:	1115B.8.3 4.23.7 avatory/counter clearances Clear space beneath the lavatory sink is 27-1/2" (29" min) 1115B.4.3 #2 4.19.2 or adjust water controls Sink faucet remains open for less than 10 seconds (10 seconds) 1115B.8.3 4.19.5, 4.27.4	high. \$500 conds min).
Federal: Modify Is Notes: State: Federal: Replace Notes: State: Federal:	1115B.8.3 4.23.7 avatory/counter clearances Clear space beneath the lavatory sink is 27-1/2" (29" min) 1115B.4.3 #2 4.19.2 or adjust water controls Sink faucet remains open for less than 10 seconds (10 seconds) 1115B.8.3 4.19.5, 4.27.4 water lines	high. \$500 conds min).
Federal: Modify In Notes: State: Federal: Replace Notes: State: Federal: Insulate Notes:	1115B.8.3 4.23.7 avatory/counter clearances Clear space beneath the lavatory sink is 27-1/2" (29" min) 1115B.4.3 #2 4.19.2 or adjust water controls Sink faucet remains open for less than 10 seconds (10 seconds) 1115B.8.3 4.19.5, 4.27.4 water lines Drain pipe is not insulated. 1115B.4.3 #4	high. \$500 conds min).
Federal: Modify Is Notes: State: Federal: Replace Notes: State: Federal: Insulate Notes: State: Federal:	1115B.8.3 4.23.7 avatory/counter clearances Clear space beneath the lavatory sink is 27-1/2" (29" min) 1115B.4.3 #2 4.19.2 or adjust water controls Sink faucet remains open for less than 10 seconds (10 seconds) 1115B.8.3 4.19.5, 4.27.4 water lines Drain pipe is not insulated. 1115B.4.3 #4 4.19.4	high. \$500 conds min).
Federal: Modify Is Notes: State: Federal: Replace Notes: State: Federal: Insulate Notes: State: Federal:	1115B.8.3 4.23.7 avatory/counter clearances Clear space beneath the lavatory sink is 27-1/2" (29" min) 1115B.4.3 #2 4.19.2 or adjust water controls Sink faucet remains open for less than 10 seconds (10 seconds) 1115B.8.3 4.19.5, 4.27.4 water lines Drain pipe is not insulated. 1115B.4.3 #4 4.19.4 or reposition urinal	\$500 conds min).
Federal: Modify Is Notes: State: Federal: Replace Notes: Federal: Insulate Notes: State: Federal: Replace	1115B.8.3 4.23.7 avatory/counter clearances Clear space beneath the lavatory sink is 27-1/2" (29" min) 1115B.4.3 #2 4.19.2 or adjust water controls Sink faucet remains open for less than 10 seconds (10 seconds) 1115B.8.3 4.19.5, 4.27.4 water lines Drain pipe is not insulated. 1115B.4.3 #4 4.19.4	\$500 conds min).

Floor L 19 - 1	Multiple User Restroom Priority: 2	
	stall partitions and doors	\$800
Notes:	Door width is 24-1/2" (32" min) for end-entry stall.	·
State:	1115B.3.1 #4.4	
Federal:	-	
Replace	or reposition fixtures	\$1,000
Notes:	Space from the wall to the centerline of the toilet is 17-1/2" (18" rec	a).
State:	1115B.7.1.3	<u> </u>
Federal:	4.17.3	
Modify s	stall partitions and doors	\$500
Notes:	Space from the edge of the toilet to the wall is 8-1/2" (32" min).	
State:	1115B.4.1 #1	
Federal:	4.17.3	
Modify s	stall partitions and doors	\$500
Notes:	Space in front of the toilet where the stall is end-entry is 33" (48" m	nin).
State:	1115B.3.1 #4.1	
Federal:	4.17.3	
Modify s	stall partitions and doors	\$500
Notes:	Stall width is 32" (60" min).	
State:	-	
Federal:	4.17.3	
Replace	toilet or adjust toilet seat height	\$200
Notes:	Toilet seat height is 16" (17" to 19" max) above the finished floor.	
State:	1115B.4.1 #4	
Federal:	4.16.3	
Repositi	ion toilet flush controls	\$750
Notes:	Flush control is not located on the wide side.	
State:	1115B.4.1 #5	
Federal:	4.16.5	
Replace	or reposition dispensers or mirrors	\$100
Notes:	Seat cover dispenser is 57" (40" max) above the finished floor.	
State:	1115B.8.3	
Federal:	4.23.7	

Floor I	-oge	
19 - 1	Multiple User Restroom Priority: 2	
Replace	or modify grab bars	\$700
Notes:	Grab bars are not provided.	
State:	1115B.4.1 #3, 1115B.4.1 #3.1, 1115B.4.1 #3.2, 1115B.7.1, 1115B.7.2 #4, 1115B.7.2 #5, 1115B.7.3	
Federal:	4.17.6	
Provide	or replace stall door hardware	\$200
Notes:	Stall door does not have U-shaped handles on the front or back.	
State:	1115B.3.1 #4.5	
Federal:	4.13.9	

Floor L	Loge	
		rity: 2
Install s	ign	\$100
Notes:	California signage on the door is centered at 63" (60" req) about the control of	ove the finished floor.
State:	1115B.6	
Federal:	4.30.4	
Install s	-	\$250
Notes:	Federal required signage is centered at 47-1/2" (60" req) on to door. Grade 2 Braille is not provided. International Symbol of provided. Raise signage.	
State:	1115B.6, 1117B.5.1 #1, 1117B.5.5 #3, 1117B.5.8.1.2	
Federal:		
	e or reposition dispensers or mirrors	\$500
Notes:	Towel dispenser is 40-1/2" (40" max) and sanitary napkin dispatore the finished floor.	penser is 54" (40" max)
State:	1115B.8.3	
Federal:	4.23.7	
Replace	e or adjust water controls	\$500
Notes:	Sink faucet remains open for less than 10 seconds (10 secon	ds min).
State:	1115B.8.3	
Federal:	4.19.5, 4.27.4	
Insulate	e water lines	\$100
Notes:	Drain pipe is not insulated.	
State:	1115B.4.3 #4	
Federal:	4.19.4	
Modify s	stall partitions and doors	\$800
Notes:	Stall door width is 24" (32" min) for end-entry stall.	
State:	1115B.3.1 #4.4	
Federal:	: -	
Replace	e or reposition fixtures	\$1,000
Notes:	Space from the wall to the centerline of the toilet is 15-1/4" (1	8" req).
State:	1115B.7.1.3	
Federal:	4.17.3	
Modify s	stall partitions and doors	\$500
Notes:	Space from the edge of the toilet to the wall is 8" (32" min).	
State:	1115B.4.1 #1	
Federal:	4.17.3	

Floor L	.oge		
19 - 2	Multiple User Restroom Prio	rity:2	
Modify s	stall partitions and doors		\$500
Notes:	Space in front of the toilet where the stall is end-entry is 33-1/	/2" (48" min).	
State:	1115B.3.1 #4.1		
Federal:	4.17.3		
Modify s	stall partitions and doors		\$500
Notes:	Stall width is 33-1/2" (60" min).		
State:	-		
Federal:	4.17.3		
Reposit	ion toilet flush controls		\$750
Notes:	Flush control is not located on the wide side.		
State:	1115B.4.1 #5		
Federal:	4.16.5		
Replace	or reposition dispensers or mirrors		\$100
Notes:	Seat cover dispenser is 56" (40" max) above the finished floo	r.	
State:	1115B.8.3		
Federal:	4.23.7		
Replace	or modify grab bars		\$700
Notes:	Grab bars are not provided.		
State:	1115B.4.1 #3, 1115B.4.1 #3.1, 1115B.4.1 #3.2, 1115B.7.1, 11115B.7.2 #5, 1115B.7.3	115B.7.2 #4,	
Federal:	4.17.6		
Provide	or replace stall door hardware		\$200
Notes:	Stall door does not have U-shaped handles on the front or ba	ck.	
State:	1115B.3.1 #4.5		
Federal:	4.13.9		

19 - 3	Multiple User Restroom Priority: 4	
Install s		\$250
Notes:	California required signage is not provided.	
State:	1115B.6	
Federal:	4.30.4	
nstall s	ign	\$100
Notes:	Federal required signage is centered at 47-1/2" (60" req) on the lat door. Raise signage.	ch side of the
State:	1115B.6, 1117B.5.1 #1	
Federal:	4.30.4	
Replace	or reposition dispensers or mirrors	\$200
Notes:	Mirrors are mounted so bottom of reflecting surface are 45-1/2" (40 finished floor.)" max) above the
State:	1115B.8.1	
Federal:	4.19.6	
•	or reposition dispensers or mirrors	· · · · · · · · · · · · · · · · · · ·
Notes:	Towel dispenser is 42" (40" max), sanitary napkin dispenser is 41" soap dispenser is 44-1/2" (40" max) above the finished floor.	\$750 (40" max) and
Notes: State:	Towel dispenser is 42" (40" max), sanitary napkin dispenser is 41" soap dispenser is 44-1/2" (40" max) above the finished floor. 1115B.8.3	· · · · · · · · · · · · · · · · · · ·
Notes: State: Federal:	Towel dispenser is 42" (40" max), sanitary napkin dispenser is 41" soap dispenser is 44-1/2" (40" max) above the finished floor. 1115B.8.3 4.23.7	(40" max) and
Notes: State: Federal: Modify I	Towel dispenser is 42" (40" max), sanitary napkin dispenser is 41" soap dispenser is 44-1/2" (40" max) above the finished floor. 1115B.8.3 4.23.7 avatory/counter clearances	(40" max) and
Notes: State: Federal: Modify I Notes:	Towel dispenser is 42" (40" max), sanitary napkin dispenser is 41" soap dispenser is 44-1/2" (40" max) above the finished floor. 1115B.8.3 4.23.7 avatory/counter clearances Clear space beneath the lavatory sink is 28-3/4" (29" min) high.	· · · · · · · · · · · · · · · · · · ·
Notes: State: Federal: Modify I Notes: State:	Towel dispenser is 42" (40" max), sanitary napkin dispenser is 41" soap dispenser is 44-1/2" (40" max) above the finished floor. 1115B.8.3 4.23.7 avatory/counter clearances Clear space beneath the lavatory sink is 28-3/4" (29" min) high. 1115B.4.3 #2	(40" max) and
Notes: State: Federal: Modify I Notes: State: Federal:	Towel dispenser is 42" (40" max), sanitary napkin dispenser is 41" soap dispenser is 44-1/2" (40" max) above the finished floor. 1115B.8.3 4.23.7 avatory/counter clearances Clear space beneath the lavatory sink is 28-3/4" (29" min) high. 1115B.4.3 #2 4.19.2	(40" max) and \$1,500
Notes: State: Federal: Modify I Notes: State: Federal: Replace	Towel dispenser is 42" (40" max), sanitary napkin dispenser is 41" soap dispenser is 44-1/2" (40" max) above the finished floor. 1115B.8.3 4.23.7 avatory/counter clearances Clear space beneath the lavatory sink is 28-3/4" (29" min) high. 1115B.4.3 #2 4.19.2 or adjust water controls	(40" max) and
Notes: State: Federal: Modify I Notes: State: Federal: Replace Notes:	Towel dispenser is 42" (40" max), sanitary napkin dispenser is 41" soap dispenser is 44-1/2" (40" max) above the finished floor. 1115B.8.3 4.23.7 avatory/counter clearances Clear space beneath the lavatory sink is 28-3/4" (29" min) high. 1115B.4.3 #2 4.19.2 or adjust water controls Sink faucet remains open for 3 seconds (10 seconds min).	(40" max) and
Notes: State: Federal: Modify I Notes: State: Federal: Replace Notes: State:	Towel dispenser is 42" (40" max), sanitary napkin dispenser is 41" soap dispenser is 44-1/2" (40" max) above the finished floor. 1115B.8.3 4.23.7 avatory/counter clearances Clear space beneath the lavatory sink is 28-3/4" (29" min) high. 1115B.4.3 #2 4.19.2 or adjust water controls Sink faucet remains open for 3 seconds (10 seconds min). 1115B.8.3	(40" max) and \$1,500
Notes: State: Federal: Modify I Notes: State: Federal: Replace Notes: State: Federal:	Towel dispenser is 42" (40" max), sanitary napkin dispenser is 41" soap dispenser is 44-1/2" (40" max) above the finished floor. 1115B.8.3 4.23.7 avatory/counter clearances Clear space beneath the lavatory sink is 28-3/4" (29" min) high. 1115B.4.3 #2 4.19.2 or adjust water controls Sink faucet remains open for 3 seconds (10 seconds min). 1115B.8.3 4.19.5, 4.27.4	(40" max) and \$1,500 \$500
Notes: State: Federal: Notes: State: Federal: Replace Notes: State: Federal:	Towel dispenser is 42" (40" max), sanitary napkin dispenser is 41" soap dispenser is 44-1/2" (40" max) above the finished floor. 1115B.8.3 4.23.7 avatory/counter clearances Clear space beneath the lavatory sink is 28-3/4" (29" min) high. 1115B.4.3 #2 4.19.2 or adjust water controls Sink faucet remains open for 3 seconds (10 seconds min). 1115B.8.3 4.19.5, 4.27.4 water lines	(40" max) and \$1,500
Notes: State: Federal: Modify I Notes: State: Federal: Replace Notes: State: Federal: Insulate Notes:	Towel dispenser is 42" (40" max), sanitary napkin dispenser is 41" soap dispenser is 44-1/2" (40" max) above the finished floor. 1115B.8.3 4.23.7 avatory/counter clearances Clear space beneath the lavatory sink is 28-3/4" (29" min) high. 1115B.4.3 #2 4.19.2 or adjust water controls Sink faucet remains open for 3 seconds (10 seconds min). 1115B.8.3 4.19.5, 4.27.4 water lines Drain pipe is insufficiently insulated.	(40" max) and \$1,500 \$500
Notes: State: Federal: Notes: State: Federal: Replace Notes: State: Federal: Insulate Notes: State:	Towel dispenser is 42" (40" max), sanitary napkin dispenser is 41" soap dispenser is 44-1/2" (40" max) above the finished floor. 1115B.8.3 4.23.7 avatory/counter clearances Clear space beneath the lavatory sink is 28-3/4" (29" min) high. 1115B.4.3 #2 4.19.2 or adjust water controls Sink faucet remains open for 3 seconds (10 seconds min). 1115B.8.3 4.19.5, 4.27.4 water lines Drain pipe is insufficiently insulated. 1115B.4.3 #4	(40" max) and \$1,500 \$500
Notes: State: Federal: Notes: State: Federal: Replace Notes: State: Federal: Insulate Notes: State: Federal:	Towel dispenser is 42" (40" max), sanitary napkin dispenser is 41" soap dispenser is 44-1/2" (40" max) above the finished floor. 1115B.8.3 4.23.7 avatory/counter clearances Clear space beneath the lavatory sink is 28-3/4" (29" min) high. 1115B.4.3 #2 4.19.2 or adjust water controls Sink faucet remains open for 3 seconds (10 seconds min). 1115B.8.3 4.19.5, 4.27.4 water lines Drain pipe is insufficiently insulated. 1115B.4.3 #4 4.19.4	\$1,500 \$100 \$100
Notes: State: Federal: Modify I Notes: State: Federal: Replace Notes: Federal: Insulate Notes: State: Federal: Replace	Towel dispenser is 42" (40" max), sanitary napkin dispenser is 41" soap dispenser is 44-1/2" (40" max) above the finished floor. 1115B.8.3 4.23.7 avatory/counter clearances Clear space beneath the lavatory sink is 28-3/4" (29" min) high. 1115B.4.3 #2 4.19.2 or adjust water controls Sink faucet remains open for 3 seconds (10 seconds min). 1115B.8.3 4.19.5, 4.27.4 water lines Drain pipe is insufficiently insulated. 1115B.4.3 #4 4.19.4 or reposition fixtures	\$1,500 \$1,000 \$1,000
State: Federal: Modify I Notes: State: Federal: Replace Notes: State: Federal: Insulate Notes: State: Federal:	Towel dispenser is 42" (40" max), sanitary napkin dispenser is 41" soap dispenser is 44-1/2" (40" max) above the finished floor. 1115B.8.3 4.23.7 avatory/counter clearances Clear space beneath the lavatory sink is 28-3/4" (29" min) high. 1115B.4.3 #2 4.19.2 or adjust water controls Sink faucet remains open for 3 seconds (10 seconds min). 1115B.8.3 4.19.5, 4.27.4 water lines Drain pipe is insufficiently insulated. 1115B.4.3 #4 4.19.4	\$1,500 \$1,000 \$1,000

Floor L	oge	
19 - 3	/lultiple User Restroom	Priority: 4
Modify s	tall partitions and doors	\$500
Notes:	Stall width is 59" (60" min).	
State:	-	
Federal:	4.17.3	
Replace	toilet or adjust toilet seat height	\$200
Notes:	Toilet seat height is 16" (17" to 19" max) above the finish	ed floor.
State:	1115B.4.1 #4	
Federal:	4.16.3	
Replace	or modify grab bars	\$350
Notes:	Side grab bar is positioned so the front end is located 51 wall.	" (52" min) from the back
State:	1115B.4.1 #3.1	
Federal:	4.17.6	
Provide	or replace stall door hardware	\$100
Notes:	Stall door does not have U-shaped handle on the back.	
State:	1115B.3.1 #4.5	
Federal:	4.13.9	
Provide	an additional front transfer stall	\$2,500
Notes:	Additional front transfer stall is not provided. Stall width is	s 30" (36" min).
State:	1115B.3.1 #5, 1115B.4.1 #3, 1115B.5	
Federal:	4.17.3	

Install sign \$100 Notes: California required signage is centered at 59" (60" req) above the finished floor. Raise signage. State: 1115B.6 Federal: 4.30.4 Install sign \$250 Notes: Federal required signage is not provided on the latch side of the door. State: 1115B.6, 1117B.5.1 #1 Federal: 4.30.4 Replace or reposition dispensers or mirrors \$200 Notes: Mirrors are mounted so bottom of reflecting surface are 45-1/2" (40" max) above the finished floor. State: 1115B.8.1 Federal: 4.19.6 Replace or reposition dispensers or mirrors \$500 Notes: Towel dispenser is 50" (40" max) and soap dispenser is 44-1/2" (40" max) above the finished floor. State: 1115B.8.3 Federal: 4.23.7 Replace or adjust water controls \$500 Notes: Sink faucet remains open for 2 seconds (10 seconds min).	Floor L	oge	
Notes: California required signage is centered at 59" (60" req) above the finished floor. Raise signage. State: 1115B.6 Federal: 4.30.4 Install sign \$250 Notes: Federal required signage is not provided on the latch side of the door. State: 1115B.6, 1117B.5.1 #1 Federal: 4.30.4 Replace or reposition dispensers or mirrors \$200 Notes: Mirrors are mounted so bottom of reflecting surface are 45-1/2" (40" max) above the finished floor. State: 1115B.8.1 Federal: 4.19.6 Replace or reposition dispensers or mirrors \$500 Notes: Towel dispenser is 50" (40" max) and soap dispenser is 44-1/2" (40" max) above the finished floor. State: 1115B.8.3 Federal: 4.23.7 Replace or adjust water controls \$500 Notes: Sink faucet remains open for 2 seconds (10 seconds min). State: 1115B.8.3 Federal: 4.19.5, 4.27.4 Insulate water lines \$100 Notes: Drain pipe is insufficiently insulated. State: 1115B.4.3 #4 Federal: 4.19.4 Replace or reposition urinal \$3,500 Notes: Flush control on urinal is 49" (44" max) above the finished floor. State: 1115B.4.2 #2 Federale: 4.18.2 Replace or reposition fixtures \$1,000 Notes: Space from the wall to the centerline of the toilet is 17" (18" req).			Priority: 4
Raise signage.	Install s	ign	\$100
Federal: 4.30.4 Install sign \$250 Notes: Federal required signage is not provided on the latch side of the door. State: 1115B.6, 1117B.5.1 #1 Federal: 4.30.4 Replace or reposition dispensers or mirrors \$200 Notes: Mirrors are mounted so bottom of reflecting surface are 45-1/2" (40" max) above the finished floor. State: 1115B.8.1 Federal: 4.19.6 Replace or reposition dispensers or mirrors \$500 Notes: Towel dispenser is 50" (40" max) and soap dispenser is 44-1/2" (40" max) above the finished floor. State: 1115B.8.3 Federal: 4.23.7 Replace or adjust water controls \$500 Notes: Sink faucet remains open for 2 seconds (10 seconds min). State: 1115B.8.3 Federal: 4.19.5, 4.27.4 Insulate water lines \$100 Notes: Drain pipe is insufficiently insulated. State: 1115B.4.3 #4 Federal: 4.19.4 Replace or reposition urinal \$3,500 Notes: Flush control on urinal is 49" (44" max) above the finished floor. State: 1115B.4.2 #2 Federal: 4.18.2 Replace or reposition fixtures \$1,000 Notes: Space from the wall to the centerline of the toilet is 17" (18" req).	Notes:		pove the finished floor.
Install sign \$250 Notes: Federal required signage is not provided on the latch side of the door. State: 1115B.6, 1117B.5.1 #1 Federal: 4.30.4 Replace or reposition dispensers or mirrors \$200 Notes: Mirrors are mounted so bottom of reflecting surface are 45-1/2" (40" max) above the finished floor. State: 1115B.8.1 Federal: 4.19.6 Replace or reposition dispensers or mirrors \$500 Notes: Towel dispenser is 50" (40" max) and soap dispenser is 44-1/2" (40" max) above the finished floor. State: 1115B.8.3 Federal: 4.23.7 Replace or adjust water controls \$500 Notes: Sink faucet remains open for 2 seconds (10 seconds min). State: 1115B.8.3 Federal: 4.19.5, 4.27.4 Insulate water lines \$100 Notes: Drain pipe is insufficiently insulated. State: 1115B.4.3 #4 Federal: 4.19.4 Replace or reposition urinal \$3,500 Notes: Flush control on urinal is 49" (44" max) above the finished floor. State: 1115B.4.2 #2 Federal: 4.18.2 Replace or reposition fixtures \$1,000 Notes: Space from the wall to the centerline of the toilet is 17" (18" req).	State:	1115B.6	
Notes: Federal required signage is not provided on the latch side of the door. State: 1115B.6, 1117B.5.1 #1 Federal: 4.30.4 Replace or reposition dispensers or mirrors \$200 Notes: Mirrors are mounted so bottom of reflecting surface are 45-1/2" (40" max) above the finished floor. State: 1115B.8.1 Federal: 4.19.6 Replace or reposition dispensers or mirrors \$500 Notes: Towel dispenser is 50" (40" max) and soap dispenser is 44-1/2" (40" max) above the finished floor. State: 1115B.8.3 Federal: 4.23.7 Replace or adjust water controls \$500 Notes: Sink faucet remains open for 2 seconds (10 seconds min). State: 1115B.8.3 Federal: 4.19.5, 4.27.4 Insulate water lines \$100 Notes: Drain pipe is insufficiently insulated. State: 1115B.4.3 #4 Federal: 4.19.4 Replace or reposition urinal \$3,500 Notes: Flush control on urinal is 49" (44" max) above the finished floor. State: 1115B.4.2 #2 Federal: 4.18.2 Replace or reposition fixtures \$1,000 Notes: Space from the wall to the centerline of the toilet is 17" (18" req).	Federal:	4.30.4	
State: 1115B.6, 1117B.5.1 #1 Federal: 4.30.4 Replace or reposition dispensers or mirrors \$200 Notes: Mirrors are mounted so bottom of reflecting surface are 45-1/2" (40" max) above the finished floor. State: 1115B.8.1 Federal: 4.19.6 Replace or reposition dispensers or mirrors \$500 Notes: Towel dispenser is 50" (40" max) and soap dispenser is 44-1/2" (40" max) above the finished floor. State: 1115B.8.3 Federal: 4.23.7 Replace or adjust water controls \$500 Notes: Sink faucet remains open for 2 seconds (10 seconds min). State: 1115B.8.3 Federal: 4.19.5, 4.27.4 Insulate water lines \$100 Notes: Drain pipe is insufficiently insulated. State: 1115B.4.3 #4 Federal: 4.19.4 Replace or reposition urinal \$3,500 Notes: Flush control on urinal is 49" (44" max) above the finished floor. State: 1115B.4.2 #2 Federal: 4.18.2 Replace or reposition fixtures \$1,000 Notes: Space fr	Install s	gn	\$250
Replace or reposition dispensers or mirrors \$200 Notes: Mirrors are mounted so bottom of reflecting surface are 45-1/2" (40" max) above the finished floor. State: 1115B.8.1 Federal: 4.19.6 Replace or reposition dispensers or mirrors \$500 Notes: Towel dispenser is 50" (40" max) and soap dispenser is 44-1/2" (40" max) above the finished floor. State: 1115B.8.3 Federal: 4.23.7 Replace or adjust water controls \$500 Notes: Sink faucet remains open for 2 seconds (10 seconds min). State: 1115B.8.3 Federal: 4.19.5, 4.27.4 Insulate water lines \$100 Notes: Drain pipe is insufficiently insulated. State: 1115B.4.3 #4 Federal: 4.19.4 Replace or reposition urinal \$3,500 Notes: Flush control on urinal is 49" (44" max) above the finished floor. State: 1115B.4.2 #2 Federal: 4.18.2 Replace or reposition fixtures \$1,000 Notes: Space from the wall to the centerline of the toilet is 17" (18" req). State: 1115B.7.1.3	Notes:	Federal required signage is not provided on the latch side	e of the door.
Replace or reposition dispensers or mirrors Notes: Mirrors are mounted so bottom of reflecting surface are 45-1/2" (40" max) above the finished floor. State: 1115B.8.1 Federal: 4.19.6 Replace or reposition dispensers or mirrors \$500 Notes: Towel dispenser is 50" (40" max) and soap dispenser is 44-1/2" (40" max) above the finished floor. State: 1115B.8.3 Federal: 4.23.7 Replace or adjust water controls \$500 Notes: Sink faucet remains open for 2 seconds (10 seconds min). State: 1115B.8.3 Federal: 4.19.5, 4.27.4 Insulate water lines \$100 Notes: Drain pipe is insufficiently insulated. State: 1115B.4.3 #4 Federal: 4.19.4 Replace or reposition urinal \$3,500 Notes: Flush control on urinal is 49" (44" max) above the finished floor. State: 1115B.4.2 #2 Federal: 4.18.2 Replace or reposition fixtures \$1,000 Notes: Space from the wall to the centerline of the toilet is 17" (18" req).	State:	1115B.6, 1117B.5.1 #1	
Notes: Mirrors are mounted so bottom of reflecting surface are 45-1/2" (40" max) above the finished floor. State: 1115B.8.1 Federal: 4.19.6 Replace or reposition dispensers or mirrors \$500 Notes: Towel dispenser is 50" (40" max) and soap dispenser is 44-1/2" (40" max) above the finished floor. State: 1115B.8.3 Federal: 4.23.7 Replace or adjust water controls \$500 Notes: Sink faucet remains open for 2 seconds (10 seconds min). State: 1115B.8.3 Federal: 4.19.5, 4.27.4 Insulate water lines \$100 Notes: Drain pipe is insufficiently insulated. State: 1115B.4.3 #4 Federal: 4.19.4 Replace or reposition urinal \$3,500 Notes: Flush control on urinal is 49" (44" max) above the finished floor. State: 1115B.4.2 #2 Federal: 4.18.2 Replace or reposition fixtures \$1,000 Notes: Space from the wall to the centerline of the toilet is 17" (18" req).	Federal:	4.30.4	
finished floor. State: 1115B.8.1 Federal: 4.19.6 Replace or reposition dispensers or mirrors \$500 Notes: Towel dispenser is 50" (40" max) and soap dispenser is 44-1/2" (40" max) above the finished floor. State: 1115B.8.3 Federal: 4.23.7 Replace or adjust water controls \$500 Notes: Sink faucet remains open for 2 seconds (10 seconds min). State: 1115B.8.3 Federal: 4.19.5, 4.27.4 Insulate water lines \$100 Notes: Drain pipe is insufficiently insulated. State: 1115B.4.3 #4 Federal: 4.19.4 Replace or reposition urinal \$3,500 Notes: Flush control on urinal is 49" (44" max) above the finished floor. State: 1115B.4.2 #2 Federal: 4.18.2 Replace or reposition fixtures \$1,000 Notes: Space from the wall to the centerline of the toilet is 17" (18" req).	Replace	or reposition dispensers or mirrors	\$200
Replace or reposition dispensers or mirrors \$500 Notes: Towel dispenser is 50" (40" max) and soap dispenser is 44-1/2" (40" max) above the finished floor. State: 1115B.8.3 Federal: 4.23.7 Replace or adjust water controls \$500 Notes: Sink faucet remains open for 2 seconds (10 seconds min). State: 1115B.8.3 Federal: 4.19.5, 4.27.4 Insulate water lines \$100 Notes: Drain pipe is insufficiently insulated. State: 1115B.4.3 #4 Federal: 4.19.4 Replace or reposition urinal \$3,500 Notes: Flush control on urinal is 49" (44" max) above the finished floor. State: 1115B.4.2 #2 Federal: 4.18.2 Replace or reposition fixtures \$1,000 Notes: Space from the wall to the centerline of the toilet is 17" (18" req). State: 1115B.7.1.3	Notes:		5-1/2" (40" max) above the
Replace or reposition dispensers or mirrors Notes: Towel dispenser is 50" (40" max) and soap dispenser is 44-1/2" (40" max) above the finished floor. State: 1115B.8.3 Federal: 4.23.7 Replace or adjust water controls \$500 Notes: Sink faucet remains open for 2 seconds (10 seconds min). State: 1115B.8.3 Federal: 4.19.5, 4.27.4 Insulate water lines \$100 Notes: Drain pipe is insufficiently insulated. State: 1115B.4.3 #4 Federal: 4.19.4 Replace or reposition urinal \$3,500 Notes: Flush control on urinal is 49" (44" max) above the finished floor. State: 1115B.4.2 #2 Federal: 4.18.2 Replace or reposition fixtures \$1,000 Notes: Space from the wall to the centerline of the toilet is 17" (18" req). State: 1115B.7.1.3	State:	1115B.8.1	
Notes: Towel dispenser is 50" (40" max) and soap dispenser is 44-1/2" (40" max) above the finished floor. State: 1115B.8.3 Federal: 4.23.7 Replace or adjust water controls \$500 Notes: Sink faucet remains open for 2 seconds (10 seconds min). State: 1115B.8.3 Federal: 4.19.5, 4.27.4 Insulate water lines \$100 Notes: Drain pipe is insufficiently insulated. State: 1115B.4.3 #4 Federal: 4.19.4 Replace or reposition urinal \$3,500 Notes: Flush control on urinal is 49" (44" max) above the finished floor. State: 1115B.4.2 #2 Federal: 4.18.2 Replace or reposition fixtures \$1,000 Notes: Space from the wall to the centerline of the toilet is 17" (18" req). State: 1115B.7.1.3	Federal:	4.19.6	
the finished floor. State: 1115B.8.3 Federal: 4.23.7 Replace or adjust water controls \$500 Notes: Sink faucet remains open for 2 seconds (10 seconds min). State: 1115B.8.3 Federal: 4.19.5, 4.27.4 Insulate water lines \$100 Notes: Drain pipe is insufficiently insulated. State: 1115B.4.3 #4 Federal: 4.19.4 Replace or reposition urinal \$3,500 Notes: Flush control on urinal is 49" (44" max) above the finished floor. State: 1115B.4.2 #2 Federal: 4.18.2 Replace or reposition fixtures \$1,000 Notes: Space from the wall to the centerline of the toilet is 17" (18" req). State: 1115B.7.1.3	Replace	or reposition dispensers or mirrors	\$500
Replace or adjust water controls \$500 Notes: Sink faucet remains open for 2 seconds (10 seconds min). State: 1115B.8.3 Federal: 4.19.5, 4.27.4 Insulate water lines \$100 Notes: Drain pipe is insufficiently insulated. State: 1115B.4.3 #4 Federal: 4.19.4 Replace or reposition urinal \$3,500 Notes: Flush control on urinal is 49" (44" max) above the finished floor. State: 1115B.4.2 #2 Federal: 4.18.2 Replace or reposition fixtures \$1,000 Notes: Space from the wall to the centerline of the toilet is 17" (18" req). State: 1115B.7.1.3	Notes:		14-1/2" (40" max) above
Replace or adjust water controls Notes: Sink faucet remains open for 2 seconds (10 seconds min). State: 1115B.8.3 Federal: 4.19.5, 4.27.4 Insulate water lines \$100 Notes: Drain pipe is insufficiently insulated. State: 1115B.4.3 #4 Federal: 4.19.4 Replace or reposition urinal \$3,500 Notes: Flush control on urinal is 49" (44" max) above the finished floor. State: 1115B.4.2 #2 Federal: 4.18.2 Replace or reposition fixtures \$1,000 Notes: Space from the wall to the centerline of the toilet is 17" (18" req). State: 1115B.7.1.3	State:	1115B.8.3	
Notes: Sink faucet remains open for 2 seconds (10 seconds min). State: 1115B.8.3 Federal: 4.19.5, 4.27.4 Insulate water lines \$100 Notes: Drain pipe is insufficiently insulated. State: 1115B.4.3 #4 Federal: 4.19.4 Replace or reposition urinal \$3,500 Notes: Flush control on urinal is 49" (44" max) above the finished floor. State: 1115B.4.2 #2 Federal: 4.18.2 Replace or reposition fixtures \$1,000 Notes: Space from the wall to the centerline of the toilet is 17" (18" req). State: 1115B.7.1.3	Federal:	4.23.7	
State: 1115B.8.3 Federal: 4.19.5, 4.27.4 Insulate water lines \$100 Notes: Drain pipe is insufficiently insulated. State: 1115B.4.3 #4 Federal: 4.19.4 Replace or reposition urinal \$3,500 Notes: Flush control on urinal is 49" (44" max) above the finished floor. State: 1115B.4.2 #2 Federal: 4.18.2 Replace or reposition fixtures \$1,000 Notes: Space from the wall to the centerline of the toilet is 17" (18" req). State: 1115B.7.1.3	Replace	or adjust water controls	\$500
Federal: 4.19.5, 4.27.4 Insulate water lines \$100 Notes: Drain pipe is insufficiently insulated. State: 1115B.4.3 #4 Federal: 4.19.4 Replace or reposition urinal \$3,500 Notes: Flush control on urinal is 49" (44" max) above the finished floor. State: 1115B.4.2 #2 Federal: 4.18.2 Replace or reposition fixtures \$1,000 Notes: Space from the wall to the centerline of the toilet is 17" (18" req). State: 1115B.7.1.3	Notes:	Sink faucet remains open for 2 seconds (10 seconds min).
Insulate water lines \$100 Notes: Drain pipe is insufficiently insulated. State: 1115B.4.3 #4 Federal: 4.19.4 Replace or reposition urinal \$3,500 Notes: Flush control on urinal is 49" (44" max) above the finished floor. State: 1115B.4.2 #2 Federal: 4.18.2 Replace or reposition fixtures \$1,000 Notes: Space from the wall to the centerline of the toilet is 17" (18" req). State: 1115B.7.1.3	State:	1115B.8.3	
Notes: Drain pipe is insufficiently insulated. State: 1115B.4.3 #4 Federal: 4.19.4 Replace or reposition urinal \$3,500 Notes: Flush control on urinal is 49" (44" max) above the finished floor. State: 1115B.4.2 #2 Federal: 4.18.2 Replace or reposition fixtures \$1,000 Notes: Space from the wall to the centerline of the toilet is 17" (18" req). State: 1115B.7.1.3	Federal:	4.19.5, 4.27.4	
State: 1115B.4.3 #4 Federal: 4.19.4 Replace or reposition urinal \$3,500 Notes: Flush control on urinal is 49" (44" max) above the finished floor. State: 1115B.4.2 #2 Federal: 4.18.2 Replace or reposition fixtures \$1,000 Notes: Space from the wall to the centerline of the toilet is 17" (18" req). State: 1115B.7.1.3	Insulate	water lines	\$100
Replace or reposition urinal \$3,500 Notes: Flush control on urinal is 49" (44" max) above the finished floor. State: 1115B.4.2 #2 Federal: 4.18.2 Replace or reposition fixtures \$1,000 Notes: Space from the wall to the centerline of the toilet is 17" (18" req). State: 1115B.7.1.3	Notes:	Drain pipe is insufficiently insulated.	
Replace or reposition urinal \$3,500 Notes: Flush control on urinal is 49" (44" max) above the finished floor. State: 1115B.4.2 #2 Federal: 4.18.2 Replace or reposition fixtures \$1,000 Notes: Space from the wall to the centerline of the toilet is 17" (18" req). State: 1115B.7.1.3	State:	1115B.4.3 #4	
Notes: Flush control on urinal is 49" (44" max) above the finished floor. State: 1115B.4.2 #2 Federal: 4.18.2 Replace or reposition fixtures \$1,000 Notes: Space from the wall to the centerline of the toilet is 17" (18" req). State: 1115B.7.1.3	Federal:	4.19.4	
State: 1115B.4.2 #2 Federal: 4.18.2 Replace or reposition fixtures \$1,000 Notes: Space from the wall to the centerline of the toilet is 17" (18" req). State: 1115B.7.1.3	Replace	or reposition urinal	\$3,500
Federal: 4.18.2 Replace or reposition fixtures \$1,000 Notes: Space from the wall to the centerline of the toilet is 17" (18" req). State: 1115B.7.1.3	Notes:	Flush control on urinal is 49" (44" max) above the finished	d floor.
Replace or reposition fixtures \$1,000 Notes: Space from the wall to the centerline of the toilet is 17" (18" req). State: 1115B.7.1.3	State:	1115B.4.2 #2	
Notes: Space from the wall to the centerline of the toilet is 17" (18" req). State: 1115B.7.1.3	Federal:	4.18.2	
Notes: Space from the wall to the centerline of the toilet is 17" (18" req). State: 1115B.7.1.3	Replace	or reposition fixtures	\$1,000
	Notes:	Space from the wall to the centerline of the toilet is 17" (1	8" req).
Federal: 4.17.3	State:	1115B.7.1.3	
	Federal:	4.17.3	

Floor L	oge	
19 - 4	Multiple User Restroom F	Priority: 4
Modify s	stall partitions and doors	\$500
Notes:	Stall width is 58-1/2" (60" min).	
State:	-	
Federal:	4.17.3	
Replace	toilet or adjust toilet seat height	\$200
Notes:	Toilet seat height is 16-1/2" (17" to 19" max) above the fini	ished floor.
State:	1115B.4.1 #4	
Federal:	4.16.3	
Replace	or modify grab bars	\$450
Notes:	Side grab bar is positioned so the front end is located 50-1 back wall. Space between the wall and the grab bar is 2" (,
State:	1115B.4.1 #3.1, 1115B.7.1	
Federal:	4.17.6	
Provide	or replace stall door hardware	\$100
Notes:	Stall door does not have U-shaped handle on the back.	
State:	1115B.3.1 #4.5	
Federal:	4.13.9	
Replace	or reposition dispensers or mirrors	\$100
Notes:	Seat cover dispenser is 40-1/2" (40" max) above the finish	ed floor.
State:	1115B.8.3	
Federal:	4.23.7	
Provide	an additional front transfer stall	\$2,500
Notes:	Front transfer stall is not provided.	
State:	1115B.3.1 #5, 1115B.4.1 #3, 1115B.5	
Federal:	4.17.3	

Floor L	oge	
19 - 5	Multiple User Restroom Priority:4	
Install si	ign	\$100
Notes:	California required signage is centered at 64" (60" req) above the finished flo Lower signage.	or.
State:	1115B.6	
Federal:	4.30.4	
Install si	ign	\$250
Notes:	Federal required signage is centered 47" (60" req) above the finished floor. International Symbol of Accessibility is not provided. Raise signage.	
State:	1115B.6, 1117B.5.1 #1, 1117B.5.5 #3, 1117B.5.8.1.2	
Federal:	4.30.4	
Replace	or reposition dispensers or mirrors	\$750
Notes:	Towel dispenser is 42" (40" max), sanitary napkin dispenser is 54" (40" max) soap dispenser is 42" (40" max) above the finished floor.	and
State:	1115B.8.3	
Federal:	4.23.7	
Replace	or reposition dispensers or mirrors	\$100
Notes:	Seat cover dispenser is 57-1/2" (40" max) above the finished floor.	
State:	1115B.8.3	
Federal:	4.23.7	
Insulate	water lines	\$100
Notes:	Drain pipe is insufficiently insulated.	
State:	1115B.4.3 #4	
Federal:	4.19.4	
Modify s	tall partitions and doors	\$500
Notes:	Stall width is 34" (60" min).	
State:	-	
Federal:	4.17.3	
Replace	or modify grab bars	\$700
Notes:	Grab bars are not provided.	
State:	1115B.4.1 #3, 1115B.4.1 #3.1, 1115B.4.1 #3.2, 1115B.7.1, 1115B.7.2 #4, 1115B.7.2 #5, 1115B.7.3	
Federal:	4.17.6	
Provide	or replace stall door hardware	\$200
Notes:	Stall door do not have U-shaped handles on the back or front. Stall door is no closing.	ot self-
State:	1115B.3.1 #4.5	
Federal:	4.13.9	

19 - 5	Multiple User Restroom	Priority: 4
Modify I	avatory/counter clearances	\$1,500
Notes:	Clear space beneath the lavatory sink is 28" (29" min) howl is 23-1/2" (27" min) when measured 8" from the from	•
State:	1115B.4.3 #2	
Federal:	4.19.2	
Modify s	tall partitions and doors	\$800
Notes:	Door width for end-entry stall is 23" (32" min).	
State:	1115B.3.1 #4.4	
Federal:	-	
Repositi	on toilet flush controls	\$750
Notes:	Flush control is not on the wide side.	
State:	1115B.4.1 #5	
Federal:	4.16.5	
Modify s	tall partitions and doors	\$500
Notes:	Space from the side of the toilet to the wall is 9" (32" min	n).
State:	1115B.4.1 #1	
Federal:	4.17.3	
Modify s	tall partitions and doors	\$500
Notes:	Space in front of the toilet is 31" (48" min).	
State:	1115B.3.1 #4.1	
Federal:	4.17.3	
Provide	an additional front transfer stall	\$2,500
Notes:	Front transfer stall is not provided.	
State:	1115B.3.1 #5, 1115B.4.1 #3, 1115B.5	
Federal:	4.17.3	

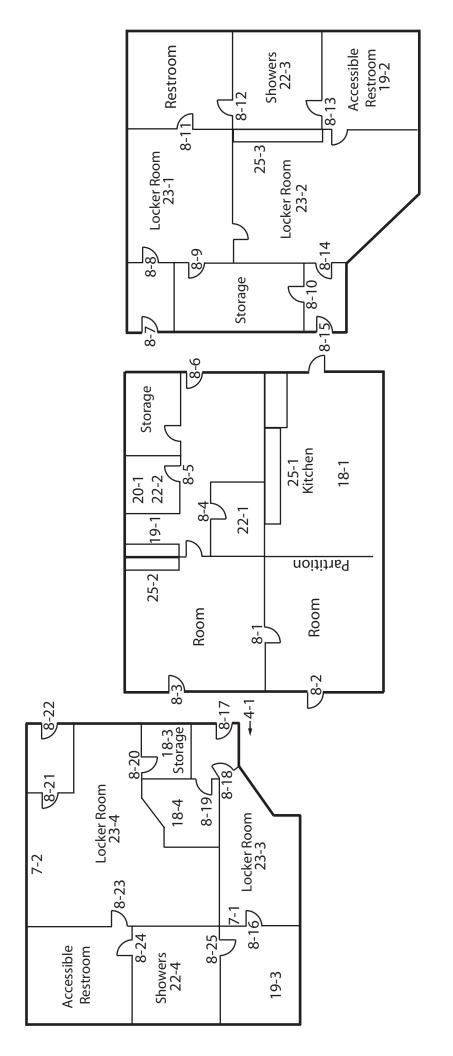
Floor L	.oge	
	Multiple User Restroom Priority: 2	
Install s	ign	\$250
Notes:	California required signage is centered at 64" (60" req) above the finished fle	oor.
State:	1115B.6	
Federal:	4.30.4	
Install s	ign	\$250
Notes:	Federal required signage is centered 47" (60" req) above the finished floor. International Symbol of Accessibility is not provided.	
State:	1115B.6, 1117B.5.1 #1, 1117B.5.5 #3, 1117B.5.8.1.2	
Federal:	4.30.4	
Replace	or reposition dispensers or mirrors	\$250
Notes:	Towel dispenser is 50" (40" max) above the finished floor.	
State:	1115B.8.3	
Federal:	4.23.7	
Replace	or reposition dispensers or mirrors	\$250
Notes:	Seat cover dispenser is 57" (40" max) above the finished floor.	
State:	1115B.8.3	
Federal:	4.23.7	
Insulate	water lines	\$100
Notes:	Drain pipe is insufficiently insulated.	
State:	1115B.4.3 #4	
Federal:	4.19.4	
Modify s	tall partitions and doors	\$500
Notes:	Stall width is 33" (60" min).	
State:	-	
Federal:	4.17.3	
Replace	or modify grab bars	\$350
Notes:	Rear grab bar is not provided. Side grab bar is positioned so the front end is (54" min) from the back wall. Space from the wall to the grab bar is 2-3/4" (1	
State:	1115B.4.1 #3.1, 1115B.4.1 #3.2, 1115B.7.1	
Federal:	4.17.6	
Provide	or replace stall door hardware	\$200
Notes:	Stall door do not have U-shaped handles on the back or front. Stall door is r closing.	not self-
State:	1115B.3.1 #4.5	
Federal:	4.13.9	

19 - 6	Multiple User Restroom	Priority: 2
	avatory/counter clearances	\$1,500
Notes:	Clear space beneath the lavatory sink is 28" (29" min) hig bowl is 23" (27" min) when measured 8" from the front edge	gh. The space under the
State:	1115B.4.3 #2	
Federal:	4.19.2	
Modify s	tall partitions and doors	\$800
Notes:	Door width for end-entry stall is 23" (32" min).	
State:	1115B.3.1 #4.4	
Federal:	_	
Repositi	on toilet flush controls	\$750
Notes:	Flush control is not on the wide side.	
State:	1115B.4.1 #5	
Federal:	4.16.5	
Modify s	tall partitions and doors	\$500
Notes:	Space from the side of the toilet to the wall is 10" (32" min	າ).
State:	1115B.4.1 #1	
Federal:	4.17.3	
Replace	or reposition dispensers or mirrors	\$250
Notes:	Mirror is mounted so bottom of reflecting surface is 49-1/2 finished floor.	2" (40" max) above the
State:	1115B.8.1	
Federal:	4.19.6	
Replace	or adjust water controls	\$500
Notes:	Water valve remains open for 1 second (10 seconds min)	
State:	1115B.8.3	
Federal:	4.19.5, 4.27.4	
Replace	or reposition urinal	\$3,500
Notes:	Urinal has flush control that is mounted 51" (44" max) about	ove the finished floor.
State:	1115B.4.2 #2	
Federal:	4.18.2	
Replace	or reposition fixtures	\$1,000
Notes:	Space from the wall to the centerline of the toilet is 16-1/2	." (18" req).
State:	1115B.7.1.3	
Endoral:	4.17.3	

Floor I	_oge		
19 - 6	Multiple User Restroom	Priority: 2	
Modify	stall partitions and doors		\$500
Notes:	Space in front of the toilet is 30" (48" min).		
State:	1115B.3.1 #4.1		
Federal:	4.17.3		
Provide	an additional front transfer stall		\$2,500
Notes:	Front transfer stall is not provided.		
State:	1115B.3.1 #5, 1115B.4.1 #3, 1115B.5		
Federal:	4.17.3		

Floor L	oge	
		Priority: 2
Install s	ign	\$100
Notes:	California required signage is centered at 64" (60" req) about Lower signage.	ove the finished floor.
State:	1115B.6	
Federal:	4.30.4	
Install s	ign	\$250
Notes:	Federal required signage is not provided on the latch side of Symbol of Accessibility is not provided.	of the door. International
State:	1115B.6, 1117B.5.1 #1, 1117B.5.5 #3, 1117B.5.8.1.2	
Federal:	4.30.4	
Replace	or reposition dispensers or mirrors	\$250
Notes:	Towel dispenser is 48" (40" max) above the finished floor.	
State:	1115B.8.3	
Federal:	4.23.7	
Replace	or reposition dispensers or mirrors	\$100
Notes:	Seat cover dispenser is 40-1/2" (40" max) above the finished	ed floor.
State:	1115B.8.3	
Federal:	4.23.7	
Insulate	water lines	\$100
Notes:	Drain pipe is insufficiently insulated.	
State:	1115B.4.3 #4	
Federal:	4.19.4	
Modify s	tall partitions and doors	\$500
Notes:	Stall width is 58-1/2" (60" min).	
State:	-	
Federal:	4.17.3	
Provide	or replace stall door hardware	\$100
Notes:	Stall door does not have U-shaped handle on the back. Sta	all door is not self-closing.
State:	1115B.3.1 #4.5	
Federal:	4.13.9	
Modify s	tall partitions and doors	\$800
Notes:	Door width for side-entry stall is 33" (34" min).	
State:	1115B.3.1 #4.4	
Federal:	-	

Floor I	oge	
19 - 7	Multiple User Restroom Priority: 2	
Reposit	on toilet flush controls	\$750
Notes:	Flush control is not on the wide side.	
State:	1115B.4.1 #5	
Federal:	4.16.5	
Replace	or adjust water controls	\$500
Notes:	Water valve remains open for 2 seconds (10 seconds min).	
State:	1115B.8.3	
Federal:	4.19.5, 4.27.4	
Provide	an additional front transfer stall	\$2,500
Notes:	Front transfer stall is not provided.	
State:	1115B.3.1 #5, 1115B.4.1 #3, 1115B.5	
Federal:	4.17.3	



Selland Arena Dressing Rooms - Arena Floor 700 M Street, Fresno

Floor Arena	
4 - 1 Walk	Priority: 2
Replace or reorient grate	\$2,000
Notes: Grating is 2.5" x 1.5" (1/2" max) in width.	
State: 1124B.4, 1133B.7.2	
Federal: 4.5.4	
7 - 1 Hazard	Priority: 2
Remove overhanging or protruding objects	\$100
Notes: Locker shelf protrudes 18" (4" max) and is 60" (not bet	ween 27" to 80") AFF.
State: 1133B.8.6.1	
Federal: 4.4.1	
7 - 2 Hazard	Priority: 2
Remove overhanging or protruding objects	\$100
Notes: Locker shelf protrudes 18" (4" max) and is 60" (not bet	ween 27" to 80") AFF.
State: 1133B.8.6.1	
Federal: 4.4.1	
8 - 1 Door/Gate	Priority: 2
Increase or provide maneuvering or clear floor area	\$2,500
Notes: Slope on the swing-side of the door is 9.3% (2% max).	
State: 1133B.2, 1133B.2.4.2, 1133B.7.5	
Federal: 4.13.6	
Provide additional strike edge clearance	\$3,000
Notes: The plane of the doorway is offset 9" (8" max).	
State: 1133B.2.5.3	
Federal: -	

Floor Ar	ena	
8 - 2 D	oor/Gate	Priority: 2
Install or	modify permanent room signs	\$250
Notes: 7	Γhere is an exit sign but Braille is not provided.	
State: 1	1011.3 #3	
Federal:	-	
	dditional strike edge clearance	\$3,000
Notes: 7	The plane of the doorway is offset 11" (8" max).	
State: 1	1133B.2.5.3	
Federal:	-	
	or adjust door hardware	\$300
	Door hardware requires grasping and twisting. Door han o 44") AFF.	rdware is centered 46" (30"
State: 1	1133B.2.5.2	
Federal: 4	1.13.9	
8 - 3 D	oor/Gate	Priority: 2
Install or	modify permanent room signs	\$250
Notes: 7	Γhere is an exit sign but Braille is not provided.	
State: 1	1011.3 #3	
Federal:		
8 - 4 D	oor/Gate	Priority: 2
Enlarge d	oor opening	\$3,500
Notes: V	Nidth of clear opening is 27" (32" min).	
	l133B.2.2, 1133B.2.3	
Federal: 4	¥.13.5	
	or adjust door hardware	\$300
Notes: [Doorknob requires grasping and twisting.	
	I133B.2.5.2	
Federal: 4		
Adjust do		\$100
	Operating effort is 9 lbs (5 lbs max).	
	l133B.2.5	
Federal: 4	l.13.11	

Floor Arena	
8 - 5 Door/Gate	Priority: 2
Enlarge door opening	\$3,500
Notes: Width of clear opening is 27" (32" min).	
State: 1133B.2.2, 1133B.2.3	
Federal: 4.13.5	
Replace or adjust door hardware	\$300
Notes: Doorknob requires grasping and twisting.	
State: 1133B.2.5.2	
Federal: 4.13.9	
Adjust door closer	\$100
Notes: Operating effort is 9 lbs (5 lbs max).	
State: 1133B.2.5	
Federal: 4.13.11	
8 - 6 Door/Gate	Priority: 2
Install or modify permanent room signs	\$250
Notes: There is an exit sign but Braille is not provided.	
State: 1011.3 #3	
Federal: -	
8 - 7 Door/Gate	Priority: 2
Adjust door closer	\$100
Notes: Operating effort is 10 lbs (5 lbs max).	
State: 1133B.2.5	
Federal: 4.13.11	
Provide or modify door kickplate	\$100
Notes: Doorstop is mounted on kickplate.	
State: 1133B.2.6	
Federal: -	
8 - 8 Door/Gate	Priority: 2
Provide or modify door kickplate	\$100
Notes: Doorstop is mounted on kickplate.	
State: 1133B.2.6	
Federal: -	

8 - 9	Door/Gate	Priority: 2
Enlarge	door opening	\$3,500
Notes:	Width of clear opening is 29" (32" min)	
State:	1133B.2.2, 1133B.2.3	
Federal	4.13.5	
Replace	e or adjust door hardware	\$300
Notes:	Doorknob requires grasping and twisti	ng.
State:	1133B.2.5.2	
Federal	4.13.9	
8 - 10	Door/Gate	Priority: 2
Replace	e or adjust door hardware	\$300
Notes:	Doorknob requires grasping and twisti	ng.
State:	1133B.2.5.2	
Federal	4.13.9	
8 - 11	Door/Gate	Priority: 2
Enlarge	door opening	\$3,500
Notes:	Width of clear opening is 30.5" (32" m	in).
State:	1133B.2.2, 1133B.2.3	
Federal	4.13.5	
Adjust (door closer	\$100
Notes:	Door closer has a sweep time of 2 sec	conds (3 seconds min).
State:	1133B.2.5.1	
Federal	4.13.10	
Provide	additional strike edge clearance	\$3,000
Notes:	Strike-edge clearance is not provided Leave the door open to remedy proble	due to pole obstruction that is 13" x 18". em.
State:	1133B.2.4.3	
Federal	4.13.6	
8 - 12	Door/Gate	Priority: 2
Install o	or modify permanent room signs	\$250
Notes:	Shower sign is not ADA compliant.	
State:	-	
Federal	: 1117B.5.7, 4.30.6	
Provide	additional strike edge clearance	\$3,000
Notes: State:	Strike-edge clearance on the push-sid 1133B.2.4.3	e is not provided due to shelf obstruction.
Federal	4.13.6	

Sample	Floor Arena			
Provide additional strike edge clearance \$3,000 Notes: Strike-edge clearance on swing-side is not provided (18" min). State: 1133B.2.4.3 Federal: 4.13.6 8-14 Door/Gate Priority:2 Increase or provide maneuvering or clear floor area \$2,500 Notes: There is 34" (48" min) between the doors in sequence. State: 1133B.2.4.4 Federal: 4.13.7 8-15 Door/Gate Priority:2 Adjust door closer \$100 Notes: Operating effort is 10 lbs (5 lbs max). State: 1133B.2.5 Federal: 4.13.11 Adjust door closer \$100 Notes: Door closer has a sweep time of 2 seconds (3 seconds min). State: 1133B.2.5.1 Federal: 4.13.10 8-16 Door/Gate Priority:2 Adjust door closer \$100 Notes: Operating effort is 7 lbs (5 lbs max). State: 1133B.2.5 Federal: 4.13.11 8-17 Door/Gate Priority:2 Adjust door closer \$100 Notes: Operating effort is 7 lbs (5 lbs max). State: 1133B.2.5 Federal: 4.13.11 8-17 Door/Gate Priority:2 Adjust door closer \$100 Notes: Operating effort is 7 lbs (5 lbs max). State: 1133B.2.5 Federal: 4.13.11 8-18 Door/Gate Priority:2 Adjust door closer \$100 Notes: Operating effort is 7 lbs (5 lbs max). State: 1133B.2.5 Federal: 4.13.11 Provide or modify door kickplate \$100 Notes: Doorstop is mounted on kickplate. State: 1133B.2.6 Federal: - Provide additional strike edge clearance \$3,000 Notes: Strike-edge clearance on push-side is 10.5" (12" min). Slope is 10.8% (2% max).		Priority: 2		
Notes: Strike-edge clearance on swing-side is not provided (18" min).		,	\$3,000	
Rederal: 4.13.6 Rederal: 4.13.6 Rederal: 4.13.6 Rederal: 4.13.6 Rederal: 4.13.6 Rederal: 4.13.6 Rederal: 4.13.7 Rederal: 4.13.1 Rederal: 4	-	vided (18" min).	. ,	
8 - 14 Door/Gate	State: 1133B.2.4.3			
Increase or provide maneuvering or clear floor area \$2,500	Federal: 4.13.6			
Notes: There is 34" (48" min) between the doors in sequence. State: 1133B.2.4.4 Federal: 4.13.7 8-15 Door/Gate Priority:2 Adjust door closer \$100 Notes: Operating effort is 10 lbs (5 lbs max). State: 1133B.2.5 Federal: 4.13.11 Adjust door closer \$100 Notes: Door closer has a sweep time of 2 seconds (3 seconds min). State: 1133B.2.5.1 Federal: 4.13.10 8-16 Door/Gate Priority:2 Adjust door closer \$100 Notes: Operating effort is 7 lbs (5 lbs max). State: 1133B.2.5 Federal: 4.13.11 8-17 Door/Gate Priority:2 Adjust door closer \$100 Notes: Operating effort is 7 lbs (5 lbs max). State: 1133B.2.5 Federal: 4.13.11 8-17 Door/Gate Priority:2 Adjust door closer \$100 Notes: Operating effort is 7 lbs (5 lbs max).	8 - 14 Door/Gate	Priority: 2		
State: 1133B.2.4.4 Federal: 4.13.7 8 - 15 Door/Gate Priority: 2 Adjust door closer \$100 Notes: Door closer has a sweep time of 2 seconds (3 seconds min). State: 1133B.2.5.1 Federal: 4.13.10 8 - 16 Door/Gate Priority: 2 Adjust door closer \$100 Notes: Operating effort is 7 lbs (5 lbs max). State: 1133B.2.5 Federal: 4.13.11 8 - 17 Door/Gate Priority: 2 Adjust door closer \$100 Notes: Operating effort is 7 lbs (5 lbs max). State: 1133B.2.5 Federal: 4.13.11 Provide or modify door kickplate \$100 Notes: Doorstop is mounted on kickplate. State: 1133B.2.6 <th co<="" td=""><td>Increase or provide maneuvering or clear floor area</td><td></td><td>\$2,500</td></th>	<td>Increase or provide maneuvering or clear floor area</td> <td></td> <td>\$2,500</td>	Increase or provide maneuvering or clear floor area		\$2,500
### Rederal: 4.13.7 8-15 Door/Gate	Notes: There is 34" (48" min) between the doors in sec	quence.		
8-15 Door/Gate Priority: 2 Adjust door closer \$100 Notes: Operating effort is 10 lbs (5 lbs max). State: 1133B.2.5 Federal: 4.13.11 Adjust door closer has a sweep time of 2 seconds (3 seconds min). State: 1133B.2.5.1 Federal: 4.13.10 8-16 Door/Gate Priority: 2 Adjust door closer \$100 Notes: Operating effort is 7 lbs (5 lbs max). State: 1133B.2.5 Federal: 4.13.11 Provide or modify door kickplate \$100 Notes: Doorstop is mounted on kickplate. \$100 Notes: Doorstop is mounted on kickplate. \$100 Notes: Doorstop is mounted on kickplate. \$100 Notes: Doorstop i	State: 1133B.2.4.4			
Adjust door closer \$100 Notes: Operating effort is 10 lbs (5 lbs max). State: 1133B.2.5 Federal: 4.13.11 Adjust door closer \$100 Notes: Door closer has a sweep time of 2 seconds (3 seconds min). State: 1133B.2.5.1 Federal: 4.13.10 8 - 16 Door/Gate Priority: 2 Adjust door closer \$100 Notes: Operating effort is 7 lbs (5 lbs max). State: 1133B.2.5 Federal: 4.13.11 8 - 17 Door/Gate Priority: 2 Adjust door closer \$100 Notes: Operating effort is 7 lbs (5 lbs max). State: 1133B.2.5 Federal: 4.13.11 Provide or modify door kickplate \$100 Notes: Doorstop is mounted on kickplate. State: 1133B.2.6 Federal: - Provide additional strike edge clearance \$3,000 Notes: Strike-edge clearance on push-side is 10.5" (12" min). Slope is 10.8% (2% max).	Federal: 4.13.7			
Notes: Operating effort is 10 lbs (5 lbs max). State: 1133B.2.5 Federal: 4.13.11 Adjust door closer \$100 Notes: Door closer has a sweep time of 2 seconds (3 seconds min). State: 1133B.2.5.1 Federal: 4.13.10 8 - 16 Door/Gate Priority:2 Adjust door closer \$100 Notes: Operating effort is 7 lbs (5 lbs max). State: 1133B.2.5 Federal: 4.13.11 8 - 17 Door/Gate Priority:2 Adjust door closer \$100 Notes: Operating effort is 7 lbs (5 lbs max). State: 1133B.2.5 Federal: 4.13.11 Provide or modify door kickplate \$100 Notes: Doorstop is mounted on kickplate. State: 1133B.2.6 Federal: - Provide additional strike edge clearance \$3,000 Notes: Strike-edge clearance on push-side is 10.5" (12" min). Slope is 10.8% (2% max).	8 - 15 Door/Gate	Priority: 2		
State: 1133B.2.5 Federal: 4.13.11 Adjust door closer \$100 Notes: Door closer has a sweep time of 2 seconds (3 seconds min). State: 1133B.2.5.1 Federal: 4.13.10 8 - 16 Door/Gate Priority:2 Adjust door closer \$100 Notes: 1133B.2.5 Federal: 4.13.11 Provide or modify door kickplate \$100 Notes: Doorstop is mounted on kickplate. State: 1133B.2.6 Federal: - Provide additional strike edge clearance \$3,000 Notes: Strike-edge clearance on push-side is 10.5" (12" min). Slope is 10.8% (2% max).	Adjust door closer		\$100	
Federal: 4.13.11 Adjust door closer \$100 Notes: Door closer has a sweep time of 2 seconds (3 seconds min). State: 1133B.2.5.1 Federal: 4.13.10 8 - 16 Door/Gate Priority:2 Adjust door closer \$100 Notes: Operating effort is 7 lbs (5 lbs max). State: 1133B.2.5 Federal: 4.13.11 8 - 17 Door/Gate Priority:2 Adjust door closer \$100 Notes: Operating effort is 7 lbs (5 lbs max). State: 1133B.2.5 Federal: 4.13.11 Provide or modify door kickplate \$100 Notes: Doorstop is mounted on kickplate. State: 1133B.2.6 Federal: - Provide additional strike edge clearance \$3,000 Notes: Strike-edge clearance on push-side is 10.5" (12" min). Slope is 10.8% (2% max).	Notes: Operating effort is 10 lbs (5 lbs max).			
Adjust door closer Notes: Door closer has a sweep time of 2 seconds (3 seconds min). State: 1133B.2.5.1 Federal: 4.13.10 8 - 16 Door/Gate Priority: 2 Adjust door closer \$100 Notes: Operating effort is 7 lbs (5 lbs max). State: 1133B.2.5 Federal: 4.13.11 8 - 17 Door/Gate Priority: 2 Adjust door closer \$100 Notes: Operating effort is 7 lbs (5 lbs max). State: 1133B.2.5 Federal: 4.13.11 8 - 17 Door/Gate Priority: 2 Adjust door closer \$100 Notes: Operating effort is 7 lbs (5 lbs max). State: 1133B.2.5 Federal: 4.13.11 Provide or modify door kickplate \$100 Notes: Doorstop is mounted on kickplate. State: 1133B.2.6 Federal: - Provide additional strike edge clearance \$3,000 Notes: Strike-edge clearance on push-side is 10.5" (12" min). Slope is 10.8% (2% max).	State: 1133B.2.5			
Notes: Door closer has a sweep time of 2 seconds (3 seconds min). State: 1133B.2.5.1 Federal: 4.13.10 8 - 16 Door/Gate Priority: 2 Adjust door closer \$100 Notes: Operating effort is 7 lbs (5 lbs max). State: 1133B.2.5 Federal: 4.13.11 8 - 17 Door/Gate Priority: 2 Adjust door closer \$100 Notes: Operating effort is 7 lbs (5 lbs max). State: 1133B.2.5 Federal: 4.13.11 Provide or modify door kickplate \$100 Notes: Doorstop is mounted on kickplate. State: 1133B.2.6 Federal: - Provide additional strike edge clearance \$3,000 Notes: Strike-edge clearance on push-side is 10.5" (12" min). Slope is 10.8% (2% max).	Federal: 4.13.11			
State: 1133B.2.5.1 Federal: 4.13.10 Priority: 2 Adjust door closer \$100 Notes: Operating effort is 7 lbs (5 lbs max). State: 1133B.2.5 Federal: 4.13.11 Priority:2 Adjust door closer \$100 Notes: Operating effort is 7 lbs (5 lbs max). State: 1133B.2.5 Federal: 4.13.11 Provide or modify door kickplate \$100 Notes: Doorstop is mounted on kickplate. State: 1133B.2.6 Federal: - Provide additional strike edge clearance \$3,000 Notes: Strike-edge clearance on push-side is 10.5" (12" min). Slope is 10.8% (2% max).	Adjust door closer		\$100	
Federal: 4.13.10 8 - 16 Door/Gate Priority: 2 Adjust door closer \$100 Notes: Operating effort is 7 lbs (5 lbs max). State: 1133B.2.5 Federal: 4.13.11 8 - 17 Door/Gate Priority: 2 Adjust door closer \$100 Notes: Operating effort is 7 lbs (5 lbs max). State: 1133B.2.5 Federal: 4.13.11 Provide or modify door kickplate \$100 Notes: Doorstop is mounted on kickplate. State: 1133B.2.6 Federal: - Provide additional strike edge clearance \$3,000 Notes: Strike-edge clearance on push-side is 10.5" (12" min). Slope is 10.8% (2% max).	Notes: Door closer has a sweep time of 2 seconds (3 s	seconds min).		
Adjust door closer \$100 Notes: Operating effort is 7 lbs (5 lbs max). State: 1133B.2.5 Federal: 4.13.11 8 - 17 Door/Gate Priority: 2 Adjust door closer \$100 Notes: Operating effort is 7 lbs (5 lbs max). State: 1133B.2.5 Federal: 4.13.11 Provide or modify door kickplate \$100 Notes: Doorstop is mounted on kickplate. State: 1133B.2.6 Federal: - Provide additional strike edge clearance \$3,000 Notes: Strike-edge clearance on push-side is 10.5" (12" min). Slope is 10.8% (2% max).	State: 1133B.2.5.1			
Adjust door closer \$100 Notes: Operating effort is 7 lbs (5 lbs max). State: 1133B.2.5 Federal: 4.13.11 3 - 17 Door/Gate Priority: 2 Adjust door closer \$100 Notes: Operating effort is 7 lbs (5 lbs max). State: 1133B.2.5 Federal: 4.13.11 Provide or modify door kickplate \$100 Notes: Doorstop is mounted on kickplate. State: 1133B.2.6 Federal: - Provide additional strike edge clearance \$3,000 Notes: Strike-edge clearance on push-side is 10.5" (12" min). Slope is 10.8% (2% max).	Federal: 4.13.10			
Notes: Operating effort is 7 lbs (5 lbs max). State: 1133B.2.5 Federal: 4.13.11 8 - 17 Door/Gate Priority: 2 Adjust door closer \$100 Notes: Operating effort is 7 lbs (5 lbs max). State: 1133B.2.5 Federal: 4.13.11 Provide or modify door kickplate \$100 Notes: Doorstop is mounted on kickplate. State: 1133B.2.6 Federal: - Provide additional strike edge clearance \$3,000 Notes: Strike-edge clearance on push-side is 10.5" (12" min). Slope is 10.8% (2% max).	8 - 16 Door/Gate	Priority: 2		
State: 1133B.2.5 Federal: 4.13.11 8 - 17 Door/Gate Priority: 2 Adjust door closer \$100 Notes: Operating effort is 7 lbs (5 lbs max). State: 1133B.2.5 Federal: 4.13.11 Provide or modify door kickplate \$100 Notes: Doorstop is mounted on kickplate. State: 1133B.2.6 Federal: - Provide additional strike edge clearance \$3,000 Notes: Strike-edge clearance on push-side is 10.5" (12" min). Slope is 10.8% (2% max).	Adjust door closer		\$100	
Federal: 4.13.11 8 - 17 Door/Gate Priority: 2 Adjust door closer \$100 Notes: Operating effort is 7 lbs (5 lbs max). State: 1133B.2.5 Federal: 4.13.11 Provide or modify door kickplate \$100 Notes: Doorstop is mounted on kickplate. State: 1133B.2.6 Federal: - Provide additional strike edge clearance \$3,000 Notes: Strike-edge clearance on push-side is 10.5" (12" min). Slope is 10.8% (2% max).	Notes: Operating effort is 7 lbs (5 lbs max).			
Adjust door closer \$100 Notes: Operating effort is 7 lbs (5 lbs max). State: 1133B.2.5 Federal: 4.13.11 Provide or modify door kickplate \$100 Notes: Doorstop is mounted on kickplate. State: 1133B.2.6 Federal: - Provide additional strike edge clearance \$3,000 Notes: Strike-edge clearance on push-side is 10.5" (12" min). Slope is 10.8% (2% max).	State: 1133B.2.5			
Adjust door closer Notes: Operating effort is 7 lbs (5 lbs max). State: 1133B.2.5 Federal: 4.13.11 Provide or modify door kickplate \$100 Notes: Doorstop is mounted on kickplate. State: 1133B.2.6 Federal: - Provide additional strike edge clearance \$3,000 Notes: Strike-edge clearance on push-side is 10.5" (12" min). Slope is 10.8% (2% max).	Federal: 4.13.11			
Notes: Operating effort is 7 lbs (5 lbs max). State: 1133B.2.5 Federal: 4.13.11 Provide or modify door kickplate \$100 Notes: Doorstop is mounted on kickplate. State: 1133B.2.6 Federal: - Provide additional strike edge clearance \$3,000 Notes: Strike-edge clearance on push-side is 10.5" (12" min). Slope is 10.8% (2% max).	8 - 17 Door/Gate	Priority: 2		
State: 1133B.2.5 Federal: 4.13.11 Provide or modify door kickplate \$100 Notes: Doorstop is mounted on kickplate. State: 1133B.2.6 Federal: - Provide additional strike edge clearance \$3,000 Notes: Strike-edge clearance on push-side is 10.5" (12" min). Slope is 10.8% (2% max).	Adjust door closer		\$100	
Federal: 4.13.11Provide or modify door kickplate\$100Notes:Doorstop is mounted on kickplate.State:1133B.2.6Federal:-Provide additional strike edge clearance\$3,000Notes:Strike-edge clearance on push-side is 10.5" (12" min). Slope is 10.8% (2% max).	Notes: Operating effort is 7 lbs (5 lbs max).			
Provide or modify door kickplate\$100Notes:Doorstop is mounted on kickplate.State:1133B.2.6Federal:-Provide additional strike edge clearance\$3,000Notes:Strike-edge clearance on push-side is 10.5" (12" min). Slope is 10.8% (2% max).	State: 1133B.2.5			
Notes: Doorstop is mounted on kickplate. State: 1133B.2.6 Federal: - Provide additional strike edge clearance \$3,000 Notes: Strike-edge clearance on push-side is 10.5" (12" min). Slope is 10.8% (2% max).	Federal: 4.13.11			
State: 1133B.2.6 Federal: - Provide additional strike edge clearance \$3,000 Notes: Strike-edge clearance on push-side is 10.5" (12" min). Slope is 10.8% (2% max).	Provide or modify door kickplate		\$100	
Federal:-Provide additional strike edge clearance\$3,000Notes:Strike-edge clearance on push-side is 10.5" (12" min). Slope is 10.8% (2% max).	Notes: Doorstop is mounted on kickplate.			
Provide additional strike edge clearance \$3,000 Notes: Strike-edge clearance on push-side is 10.5" (12" min). Slope is 10.8% (2% max).	State: 1133B.2.6			
Notes: Strike-edge clearance on push-side is 10.5" (12" min). Slope is 10.8% (2% max).	Federal: -			
	Provide additional strike edge clearance		\$3,000	
State: 1133B.2.4.3	Notes: Strike-edge clearance on push-side is 10.5" (12	2" min). Slope is 10.8% (2%	max).	
Federal: 4.13.6	Federal: 4.13.6			

Floor Arena			
8 - 18 Door/G	Sate	Priority: 2	
Install or modi	fy permanent room signs		\$250
Notes: There	is an exit sign but Braille is not provided.		
State: 1011.	3 #3		
Federal: -			
8 - 19 Door/G	Sate	Priority:4	
Adjust door cl	oser		\$100
Notes: Opera	iting effort is 7 lbs (5 lbs max).		
State: 1133E	3.2.5		
Federal: 4.13.1	1		
Provide or mo	dify door kickplate		\$100
Notes: Kickpl	ate is 7" (10" min) high.		
State: 1133E	3.2.6		
Federal: -			
8 - 20 Door/G	Sate	Priority:4	
Adjust door cl	oser		\$100
Notes: Opera	iting effort is 7 lbs (5 lbs max).		
State: 1133E	3.2.5		
Federal: 4.13.1	1		
Provide or mo	dify door kickplate		\$100
Notes: Kickpl	ate is 7" (10" min) high.		
State: 1133E	3.2.6		
Federal: -			

Notes: Operating effort is 7 lbs (5 lbs max). State: 1133B.2.5 Federal: 4.13.11 Provide or modify door kickplate \$100 Notes: Doorstop is mounted on kickplate. State: 1133B.2.6 Federal: - Provide additional strike edge clearance \$3,000 Notes: Strike-edge clearance on push-side is 4" (12" min). State: 1133B.2.4.3 Federal: 4.13.6 Provide additional strike edge clearance \$3,000 Notes: Strike-edge clearance on swing-side is 4" (18" min). State: 1133B.2.4.3 Federal: 4.13.6 Install or modify permanent room signs \$250 Notes: There is an exit sign but Braille is not provided. State: 1011.3 #3 Federal: - 8 - 22 Door/Gate Priority: 2 Adjust door closer \$100 Notes: Operating effort is 13 lbs (5 lbs max). State: 1133B.2.5 Federal: 4.13.11 Provide or modi	Floor Arena	
Notes: Operating effort is 7 lbs (5 lbs max).	8 - 21 Door/Gate	Priority: 2
State: 1133B.2.5 Federal: 4.13.11 Provide or modify door kickplate \$100 Notes: Doorstop is mounted on kickplate. State: 1133B.2.6 Federal: - Provide additional strike edge clearance \$3,000 Notes: Strike-edge clearance on push-side is 4" (12" min). State: 1133B.2.4.3 Federal: 4.13.6 Provide additional strike edge clearance \$3,000 Notes: Strike-edge clearance on swing-side is 4" (18" min). State: 1133B.2.4.3 Federal: 4.13.6 Install or modify permanent room signs \$250 Notes: There is an exit sign but Braille is not provided. State: 1011.3 #3 Federal: - 8 - 22 Door/Gate Priority:2 Adjust door closer \$100 Notes: Operating effort is 13 lbs (5 lbs max). State: 1133B.2.5 Federal: 4.13.11 Provide or modify door kickplate \$100 Notes:	Adjust door closer	\$100
Provide v modify door kickplate \$100 Notes: Doorstop is mounted on kickplate. State: 1133B.2.6 Federal: - Provide additional strike edge clearance \$3,000 Notes: Strike-edge clearance on push-side is 4" (12" min). State: 1133B.2.4.3 Federal: 4.13.6 Provide additional strike edge clearance \$3,000 Notes: Strike-edge clearance on swing-side is 4" (18" min). State: 1133B.2.4.3 Federal: 4.13.6 Install or modify permanent room signs \$250 Notes: There is an exit sign but Braille is not provided. State: 1011.3 #3 Federal: - 8-22 Door/Gate Priority: 2 Adjust door closer \$100 Notes: Operating effort is 13 lbs (5 lbs max). State: 1133B.2.5 Federal: 4.13.1 Provide or modify door kickplate \$100 Notes: Doorstop is mounted on kickplate. State: 1133B.2.6 Federal: - Provide additional strike edge clearance \$3,000 Notes: Strike-edge clearance \$3,000 Notes: \$1133B.2.4.3	Notes: Operating effort is 7 lbs (5 lbs max).	
Provide or modify door kickplate \$100 Notes: Doorstop is mounted on kickplate. State: 1133B.2.6 Federal: - Provide additional strike edge clearance \$3,000 Notes: Strike-edge clearance on push-side is 4" (12" min). State: 1133B.2.4.3 Federal: 4.13.6 Provide additional strike edge clearance \$3,000 Notes: Strike-edge clearance on swing-side is 4" (18" min). State: 1133B.2.4.3 Federal: 4.13.6 Install or modify permanent room signs \$250 Notes: There is an exit sign but Braille is not provided. State: 1011.3 #3 Federal: - 8-22 Door/Gate Priority:2 Adjust door closer \$100 Notes: Operating effort is 13 lbs (5 lbs max). State: 1133B.2.5 Federal: - Provide or modify door kickplate \$100 Notes: Doorstop is mounted on kickplate. State: 1133B.2.6 Federal:	State: 1133B.2.5	
Notes: Doorstop is mounted on kickplate. State: 1133B.2.6 Federal: - Provide additional strike edge clearance \$3,000 Notes: Strike-edge clearance on push-side is 4" (12" min). State: 1133B.2.4.3 Federal: 4.13.6 Provide additional strike edge clearance \$3,000 Notes: Strike-edge clearance on swing-side is 4" (18" min). State: 1133B.2.4.3 Federal: 4.13.6 Install or modify permanent room signs \$250 Notes: There is an exit sign but Braille is not provided. State: 1011.3 #3 Federal: - 8 - 22 Door/Gate Priority: 2 Adjust door closer \$100 Notes: Operating effort is 13 lbs (5 lbs max). State: 1133B.2.5 Federal: 4.13.11 Provide or modify door kickplate \$100 Notes: Doorstop is mounted on kickplate. State: 1133B.2.6 Federal: - Provide additional strike edge clearance \$3,000 Notes: Strike-edge clearance on swing-side is 6" (18" min). State: 1133B.2.4.3	Federal: 4.13.11	
State: 1133B.2.6 Federal: - Provide additional strike edge clearance \$3,000 Notes: Strike-edge clearance on push-side is 4" (12" min). State: 1133B.2.4.3 Federal: 4.13.6 Provide additional strike edge clearance \$3,000 Notes: Strike-edge clearance on swing-side is 4" (18" min). State: 1133B.2.4.3 Federal: 4.13.6 Install or modify permanent room signs \$250 Notes: There is an exit sign but Braille is not provided. State: 1011.3 #3 Federal: - 8 - 22 Door/Gate Priority: 2 Adjust door closer \$100 Notes: Operating effort is 13 lbs (5 lbs max). State: 1133B.2.5 Federal: 4.13.11 Provide or modify door kickplate \$100 Notes: Doorstop is mounted on kickplate. State: 1133B.2.6 Federal: - Provide additional strike edge clearance \$3,000 Notes: Strike-edge clearance on swing-side is 6" (18" min).	Provide or modify door kickplate	\$100
Federal: - Provide additional strike edge clearance \$3,000 Notes: Strike-edge clearance on push-side is 4" (12" min). State: 1133B.2.4.3 Federal: 4.13.6 Provide additional strike edge clearance \$3,000 Notes: Strike-edge clearance on swing-side is 4" (18" min). State: 1133B.2.4.3 Federal: 4.13.6 Install or modify permanent room signs \$250 Notes: There is an exit sign but Braille is not provided. State: 1011.3 #3 Federal: - 8 - 22 Door/Gate Priority: 2 Adjust door closer \$100 Notes: Operating effort is 13 lbs (5 lbs max). State: 1133B.2.5 Federal: 4.13.11 Provide or modify door kickplate \$100 Notes: Doorstop is mounted on kickplate. State: 1133B.2.6 Federal: - Provide additional strike edge clearance \$3,000 Notes: Strike-edge clearance on swing-side is 6" (18" m	Notes: Doorstop is mounted on kickplate.	
Provide additional strike edge clearance Notes: Strike-edge clearance on push-side is 4" (12" min). State: 1133B.2.4.3 Federal: 4.13.6 Provide additional strike edge clearance \$3,000 Notes: Strike-edge clearance on swing-side is 4" (18" min). State: 1133B.2.4.3 Federal: 4.13.6 Install or modify permanent room signs \$250 Notes: There is an exit sign but Braille is not provided. State: 1011.3 #3 Federal: - 8 - 22 Door/Gate Priority: 2 Adjust door closer \$100 Notes: Operating effort is 13 lbs (5 lbs max). State: 1133B.2.5 Federal: 4.13.11 Provide or modify door kickplate \$100 Notes: Doorstop is mounted on kickplate. State: 1133B.2.6 Federal: - Provide additional strike edge clearance \$3,000 Notes: Strike-edge clearance on swing-side is 6" (18" min). State: 1133B.2.4.3	State: 1133B.2.6	
Notes: Strike-edge clearance on push-side is 4" (12" min). State: 1133B.2.4.3 Federal: 4.13.6 Provide additional strike edge clearance \$3,000 Notes: Strike-edge clearance on swing-side is 4" (18" min). State: 1133B.2.4.3 Federal: 4.13.6 Install or modify permanent room signs \$250 Notes: There is an exit sign but Braille is not provided. State: 1011.3 #3 Federal: - 8 - 22 Door/Gate Priority: 2 Adjust door closer \$100 Notes: Operating effort is 13 lbs (5 lbs max). State: 1133B.2.5 Federal: 4.13.11 Provide or modify door kickplate \$100 Notes: Doorstop is mounted on kickplate. State: 1133B.2.6 Federal: - Provide additional strike edge clearance \$3,000 Notes: Strike-edge clearance on swing-side is 6" (18" min). State: 1133B.2.4.3	Federal: -	
State: 1133B.2.4.3 Federal: 4.13.6 Provide additional strike edge clearance \$3,000 Notes: Strike-edge clearance on swing-side is 4" (18" min). State: 1133B.2.4.3 Federal: 4.13.6 Install or modify permanent room signs \$250 Notes: There is an exit sign but Braille is not provided. State: 1011.3 #3 Federal: - 8 - 22 Door/Gate Priority: 2 Adjust door closer \$100 Notes: Operating effort is 13 lbs (5 lbs max). State: 1133B.2.5 Federal: 4.13.11 Provide or modify door kickplate \$100 Notes: Doorstop is mounted on kickplate. State: 1133B.2.6 Federal: Provide additional strike edge clearance \$3,000 Notes: Strike-edge clearance on swing-side is 6" (18" min). State: 1133B.2.4.3	Provide additional strike edge clearance	\$3,000
Federal: 4.13.6 Provide additional strike edge clearance \$3,000 Notes: Strike-edge clearance on swing-side is 4" (18" min). State: 1133B.2.4.3 Federal: 4.13.6 Install or modify permanent room signs \$250 Notes: There is an exit sign but Braille is not provided. State: 1011.3 #3 Federal: - 8 - 22 Door/Gate Priority: 2 Adjust door closer \$100 Notes: Operating effort is 13 lbs (5 lbs max). State: 1133B.2.5 Federal: 4.13.11 Provide or modify door kickplate \$100 Notes: Doorstop is mounted on kickplate. State: 1133B.2.6 Federal: - Provide additional strike edge clearance \$3,000 Notes: Strike-edge clearance on swing-side is 6" (18" min). State: 1133B.2.4.3	Notes: Strike-edge clearance on push-side is 4" (12" min).	
Provide additional strike edge clearance \$3,000 Notes: Strike-edge clearance on swing-side is 4" (18" min). State: 1133B.2.4.3 Federal: 4.13.6 Install or modify permanent room signs \$250 Notes: There is an exit sign but Braille is not provided. State: 1011.3 #3 Federal: - 8 - 22 Door/Gate Priority: 2 Adjust door closer \$100 Notes: Operating effort is 13 lbs (5 lbs max). State: 1133B.2.5 Federal: 4.13.11 Provide or modify door kickplate \$100 Notes: Doorstop is mounted on kickplate. State: 1133B.2.6 Federal: - Provide additional strike edge clearance \$3,000 Notes: Strike-edge clearance on swing-side is 6" (18" min). State: 1133B.2.4.3	State: 1133B.2.4.3	
Notes: Strike-edge clearance on swing-side is 4" (18" min). State: 1133B.2.4.3 Federal: 4.13.6 Install or modify permanent room signs \$250 Notes: There is an exit sign but Braille is not provided. State: 1011.3 #3 Federal: - 8 - 22 Door/Gate Priority: 2 Adjust door closer \$100 Notes: Operating effort is 13 lbs (5 lbs max). State: 1133B.2.5 Federal: 4.13.11 Provide or modify door kickplate \$100 Notes: Doorstop is mounted on kickplate. State: 1133B.2.6 Federal: - Provide additional strike edge clearance \$3,000 Notes: Strike-edge clearance on swing-side is 6" (18" min). State: 1133B.2.4.3	Federal: 4.13.6	
State: 1133B.2.4.3 Federal: 4.13.6 Install or modify permanent room signs \$250 Notes: There is an exit sign but Braille is not provided. State: 1011.3 #3 Federal: - 8 - 22 Door/Gate Priority:2 Adjust door closer \$100 Notes: Operating effort is 13 lbs (5 lbs max). State: 1133B.2.5 Federal: 4.13.11 Provide or modify door kickplate \$100 Notes: Doorstop is mounted on kickplate. State: 1133B.2.6 Federal: - Provide additional strike edge clearance \$3,000 Notes: Strike-edge clearance on swing-side is 6" (18" min). State: 1133B.2.4.3	Provide additional strike edge clearance	\$3,000
Install or modify permanent room signs \$250 Notes: There is an exit sign but Braille is not provided. State: 1011.3 #3 Federal: - 8 - 22 Door/Gate Priority: 2 Adjust door closer \$100 Notes: Operating effort is 13 lbs (5 lbs max). State: 1133B.2.5 Federal: 4.13.11 Provide or modify door kickplate \$100 Notes: Doorstop is mounted on kickplate. State: 1133B.2.6 Federal: - Provide additional strike edge clearance \$3,000 Notes: Strike-edge clearance on swing-side is 6" (18" min). State: 1133B.2.4.3	Notes: Strike-edge clearance on swing-side is 4" (18" min).	
Install or modify permanent room signs Notes: There is an exit sign but Braille is not provided. State: 1011.3 #3 Federal: - 8 - 22 Door/Gate Priority: 2 Adjust door closer \$100 Notes: Operating effort is 13 lbs (5 lbs max). State: 1133B.2.5 Federal: 4.13.11 Provide or modify door kickplate \$100 Notes: Doorstop is mounted on kickplate. State: 1133B.2.6 Federal: - Provide additional strike edge clearance \$3,000 Notes: Strike-edge clearance on swing-side is 6" (18" min). State: 1133B.2.4.3	State: 1133B.2.4.3	
Notes: There is an exit sign but Braille is not provided. State: 1011.3 #3 Federal: - 8 - 22 Door/Gate Priority: 2 Adjust door closer \$100 Notes: Operating effort is 13 lbs (5 lbs max). State: 1133B.2.5 Federal: 4.13.11 Provide or modify door kickplate \$100 Notes: Doorstop is mounted on kickplate. State: 1133B.2.6 Federal: - Provide additional strike edge clearance \$3,000 Notes: Strike-edge clearance on swing-side is 6" (18" min). State: 1133B.2.4.3	Federal: 4.13.6	
State: 1011.3 #3 Federal: - 8 - 22 Door/Gate Priority: 2 Adjust door closer \$100 Notes: Operating effort is 13 lbs (5 lbs max). State: 1133B.2.5 Federal: 4.13.11 Provide or modify door kickplate \$100 Notes: Doorstop is mounted on kickplate. State: 1133B.2.6 Federal: - Provide additional strike edge clearance \$3,000 Notes: Strike-edge clearance on swing-side is 6" (18" min). State: 1133B.2.4.3	Install or modify permanent room signs	\$250
Federal: - 8 - 22 Door/Gate Priority: 2 Adjust door closer \$100 Notes: Operating effort is 13 lbs (5 lbs max). State: 1133B.2.5 Federal: 4.13.11 Provide or modify door kickplate \$100 Notes: Doorstop is mounted on kickplate. State: 1133B.2.6 Federal: - Provide additional strike edge clearance \$3,000 Notes: Strike-edge clearance on swing-side is 6" (18" min). State: 1133B.2.4.3	Notes: There is an exit sign but Braille is not provided.	
Adjust door closer \$100 Notes: Operating effort is 13 lbs (5 lbs max). State: 1133B.2.5 Federal: 4.13.11 Provide or modify door kickplate \$100 Notes: Doorstop is mounted on kickplate. State: 1133B.2.6 Federal: - Provide additional strike edge clearance \$3,000 Notes: Strike-edge clearance on swing-side is 6" (18" min). State: 1133B.2.4.3	State: 1011.3 #3	
Adjust door closer Notes: Operating effort is 13 lbs (5 lbs max). State: 1133B.2.5 Federal: 4.13.11 Provide or modify door kickplate \$100 Notes: Doorstop is mounted on kickplate. State: 1133B.2.6 Federal: - Provide additional strike edge clearance \$3,000 Notes: Strike-edge clearance on swing-side is 6" (18" min). State: 1133B.2.4.3	Federal: -	
Notes: Operating effort is 13 lbs (5 lbs max). State: 1133B.2.5 Federal: 4.13.11 Provide or modify door kickplate \$100 Notes: Doorstop is mounted on kickplate. State: 1133B.2.6 Federal: - Provide additional strike edge clearance \$3,000 Notes: Strike-edge clearance on swing-side is 6" (18" min). State: 1133B.2.4.3	8 - 22 Door/Gate	Priority: 2
State: 1133B.2.5 Federal: 4.13.11 Provide or modify door kickplate \$100 Notes: Doorstop is mounted on kickplate. State: 1133B.2.6 Federal: - Provide additional strike edge clearance \$3,000 Notes: Strike-edge clearance on swing-side is 6" (18" min). State: 1133B.2.4.3	Adjust door closer	\$100
Federal: 4.13.11 Provide or modify door kickplate \$100 Notes: Doorstop is mounted on kickplate. State: 1133B.2.6 Federal: - Provide additional strike edge clearance \$3,000 Notes: Strike-edge clearance on swing-side is 6" (18" min). State: 1133B.2.4.3	Notes: Operating effort is 13 lbs (5 lbs max).	
Provide or modify door kickplate \$100 Notes: Doorstop is mounted on kickplate. State: 1133B.2.6 Federal: - Provide additional strike edge clearance \$3,000 Notes: Strike-edge clearance on swing-side is 6" (18" min). State: 1133B.2.4.3	State: 1133B.2.5	
Notes: Doorstop is mounted on kickplate. State: 1133B.2.6 Federal: - Provide additional strike edge clearance \$3,000 Notes: Strike-edge clearance on swing-side is 6" (18" min). State: 1133B.2.4.3	Federal: 4.13.11	
State: 1133B.2.6 Federal: - Provide additional strike edge clearance \$3,000 Notes: Strike-edge clearance on swing-side is 6" (18" min). State: 1133B.2.4.3	Provide or modify door kickplate	\$100
Federal: - Provide additional strike edge clearance \$3,000 Notes: Strike-edge clearance on swing-side is 6" (18" min). State: 1133B.2.4.3	Notes: Doorstop is mounted on kickplate.	
Provide additional strike edge clearance \$3,000 Notes: Strike-edge clearance on swing-side is 6" (18" min). State: 1133B.2.4.3	State: 1133B.2.6	
Notes: Strike-edge clearance on swing-side is 6" (18" min). State: 1133B.2.4.3	Federal: -	
State: 1133B.2.4.3	Provide additional strike edge clearance	\$3,000
	Notes: Strike-edge clearance on swing-side is 6" (18" min).	
Federal: 4.13.6	State: 1133B.2.4.3	
	Federal: 4.13.6	

Floor Arena	
8 - 23 Door/Gate	Priority: 2
Provide additional strike edge clearance	\$3,000
Notes: Strike-edge clearance on swing-side is 0" (18" min) due	to pole obstruction.
State: 1133B.2.4.3	
Federal: 4.13.6	
Enlarge door opening	\$3,500
Notes: Width of clear opening is 31" (32" min).	
State: 1133B.2.2, 1133B.2.3	
Federal: 4.13.5	
8 - 24 Door/Gate	Priority: 2
Adjust door closer	\$100
Notes: Operating effort is 7 lbs (5 lbs max).	
State: 1133B.2.5	
Federal: 4.13.11	
Provide additional strike edge clearance	\$3,000
Notes: Strike-edge clearance on swing-side is 16" (18" min).	
State: 1133B.2.4.3	
Federal: 4.13.6	
Provide additional strike edge clearance	\$3,000
Notes: Strike-edge clearance on push-side is not provided (12'	' min) due to drainage gap.
State: 1133B.2.4.3	
<u>Federal</u> : 4.13.6	
8 - 25 Door/Gate	Priority: 2
Adjust door closer	\$100
Notes: Operating effort is 7 lbs (5 lbs max).	
State: 1133B.2.5	
Federal: 4.13.11	
Provide additional strike edge clearance	\$3,000
Notes: Strike-edge clearance on push-side is not provided (12'	' min) due to drainage gap.
State: 1133B.2.4.3	
Federal: 4.13.6	

Notes: The center of the grip of the operating light switch is 50" (48" absolute) AFF. State: 1117B.6 #5.5.2 Federal: 4.27.3	\$250
Notes: The center of the grip of the operating light switch is 50" (48" absolute) AFF. State: 1117B.6 #5.5.2 Federal: 4.27.3	\$250
State: 1117B.6 #5.5.2 Federal: 4.27.3	
Federal: 4.27.3	
* -	
Reposition controls and outlets \$2	\$250
Notes: The center of electrical outlet is 10" (15" to 48") AFF.	
State: 117B.6 #5.5.2	
Federal: 4.27.3	
18 - 2 Room Priority: 2	
Reposition controls and outlets \$2	\$250
Notes: The center of electrical outlet is 13" (15" to 48") AFF.	
State: 117B.6 #5.5.2	
Federal: 4.27.3	
18 - 3RoomPriority: 2	
Reposition controls and outlets \$2	\$250
Notes: The center of the grip of the operating light switch is 46" (48" absolute) AFF.	
State: 1117B.6 #5.5.2	
Federal: 4.27.3	
18 - 4 Room Priority: 2	
Reposition controls and outlets \$2	\$250
Notes: The center of electrical outlet is 13" (15" to 48") AFF.	
State: 117B.6 #5.5.2	
Federal: 4.27.3	

19 - 1 Multiple User Restroom Priority: 2	
Install sign	\$250
Notes: California required signage not provided on the door.	
State: 1115B.6	
Federal: 4.30.4	
Install sign	\$250
Notes: Federal required signage not provided on the latch side of the door. ISA not provided.	
State: 1115B.6, 1117B.5.1 #1, 1117B.5.5 #3, 1117B.5.8.1.2	
Federal: 4.30.4	
Increase or provide maneuvering or clear floor area	\$2,500
Notes: 60" min. turning area is not provided in the toilet room.	
State: 1115B.3.1 #1	
Federal: 4.23.3	
Replace or reposition dispensers or mirrors	\$200
Notes: Mirror is mounted so bottom of reflecting surface is 45" (40" max) AFF.	
State: 1115B.8.1	
Federal: 4.19.6	
Insulate water lines	\$100
Notes: Hot water pipe is not insulated.	
State: 1115B.4.3 #4	
Federal: 4.19.4	
Reposition controls and outlets	\$250
Notes: The center of the grip of light switch is 52" (48" max.) AFF.	
State: 1117B.6 #5	
Federal: -	
Replace or reposition fixtures	\$1,000
Notes: Space from the wall to the centerline of the toilet is 23" (18" absolute).	
State: 1115B.7.1.3	
Federal: 4.17.3	
Modify stall partitions and doors	\$500
Notes: Space from the wall to the edge of the toilet is 27" (32" min).	
State: 1115B.4.1 #1	
Federal: 4.17.3	

Floor Arena	
19 - 1 Multiple User Restroom	Priority: 2
Modify stall partitions and doors	\$500
Notes: Compartment width is 58" (60" min).	
State: -	
Federal: 4.17.3	
Replace or modify grab bars	\$700
Notes: Grab bars are not provided.	
State: 1115B.4.1 #3	
Federal: 4.17.6	

Floor A	Arena	
19 - 2	Multiple User Restroom Priority: 2	
Install s	ign	\$250
Notes:	California required signage not provided on the door.	
State:	1115B.6	
Federal:	4.30.4	
Install s	ign	\$250
Notes:	Federal required signage not provided on the latch side of the door. Is provided.	SA not
State:	1115B.6, 1117B.5.1 #1, 1117B.5.5 #3, 1117B.5.8.1.2	
Federal:	4.30.4	
Insulate	water lines	\$100
Notes:	Hot water pipe is not insulated.	
State:	1115B.4.3 #4	
Federal:	4.19.4	
Repositi	ion controls and outlets	\$250
Notes:	The center of the grip of light switch is 53.5" (48" max.) AFF.	
State:	1117B.6 #5	
Federal:	_	
Replace	or reposition fixtures	\$1,000
Notes:	Space from the wall to the centerline of the toilet is 19" (18" absolute)	
State:	1115B.7.1.3	
Federal:	4.17.3	
Replace	or modify grab bars	\$200
Notes:	Bars are centered 33-1/4" (33" absolute) AFF.	
State:	1115B.4.1 #3	
Federal:	4.17.6	
Replace	or reposition urinal	\$3,500
Notes:	Urinal is 18" (17" max) from the floor to the lip.	
State:	1115B.4.2 #1	
Federal:	4.18.2	
Modify s	stall partitions and doors	\$500
Notes:	Door width is 32" (34" min) for end-entry stall. Strike-edge clearance is	s not provided
State:	1115B.3.1 #4.4	
Federal:	-	

Floor	Arena	
19 - 2	Multiple User Restroom	Priority: 2
Widen o	orridor	\$10,000
Notes:	In the accessible restroom, the corridor from shower is 32" (44" min) wide.	the restroom in to the accessible
State:	1115B.3.1 #4.5	
Federal:	4.17.1	
19 - 3	Multiple User Restroom	Priority:4
Replace	or reposition urinal	\$3,500
Notes:	Urinal is 17.5" (17" max) from the floor to the	lip.
State:	1115B.4.2 #1	
Federal:	4.18.2	

Floor A	rena	
20 - 1	Single User Restroom Priority: 4	
Increase	or provide maneuvering or clear floor area	\$2,500
Notes:	30" x 48" min. clear floor space for wheelchair clearance is not provided. Turarea is 24.5 " (60" min).	rning
State:	1115B.3.2 #1, 1115B.7.2	
Federal:	4.17.3, 4.23.3	
Install si	gn	\$250
Notes:	California required signage not provided on the door.	
State:	1115B.6	
Federal:	4.30.4	
Install si	gn	\$250
Notes:	Federal required signage not provided on the latch side of the door. ISA not provided.	
State:	1115B.6, 1117B.5.1 #1, 1117B.5.5 #3, 1117B.5.8.1.2	
Federal:	4.30.4	
Modify I	avatory/counter clearances	\$3,500
Notes:	Height of lavatory countertop is 34.5" (34" max) AFF.	
State:	1115B.4.3 #2	
Federal:	4.19.2	
Repositi	on controls and outlets	\$250
Notes:	The center of the grip of the operating light switch is 54" (48" absolute) AFF.	
State:	1117B.6 #5	
Federal:	-	
Repositi	on controls and outlets	\$250
Notes:	The center of the electrical outlet is 53.25" (15" to 48") AFF.	
State:	1117B.6 #5	
Federal:	-	
Replace	or reposition fixtures	\$1,000
Notes:	Space from the wall to the fixture is 10.5" (28" min).	
State:	1115B.4.1 #1	
Federal:	4.17.3	
Replace	or reposition fixtures	\$1,000
Notes:	Space from the wall to the centerline of the water closet is 16" (18" absolute).
State:	1115B.4.1 #1	
Federal:	<i>4</i> 17 3	

Floor A	rena	
20 - 1	Single User Restroom	Priority: 4
Replace	or modify grab bars	\$700
Notes:	Grab bars are not provided.	
State:	1115B.4.1 #3	
Federal:	4.17.6	
22 - 1	Bathing Facility	Priority: 2
Replace	or modify grab bars	\$700
Notes:	Grab bars are not provided.	
State:	1115B.4.4.8 #2	
Federal:	4.21.2	
Replace	or modify door threshold	\$1,000
Notes:	Threshold is 3" (1/2" max) high.	
State:	1115B.4.4.2	
Federal:	-	
Provide	an accessible shower	\$350
Notes:	Shower seat is not provided.	
State:	1115B.4.4.8 #1	
Federal:	4.21.3	
Replace	or adjust water controls	\$500
Notes:	otes: Water control valve is centered 46" (40" max) AFF. Water control requires more than 5 lbs to operate. Showerhead unit is mounted 83" (48" max) AFF. Hose is not provided.	
State:	1115B.4.4.4, 1115B.4.4.5	
Federal:	4.21.6, 4.27.4	

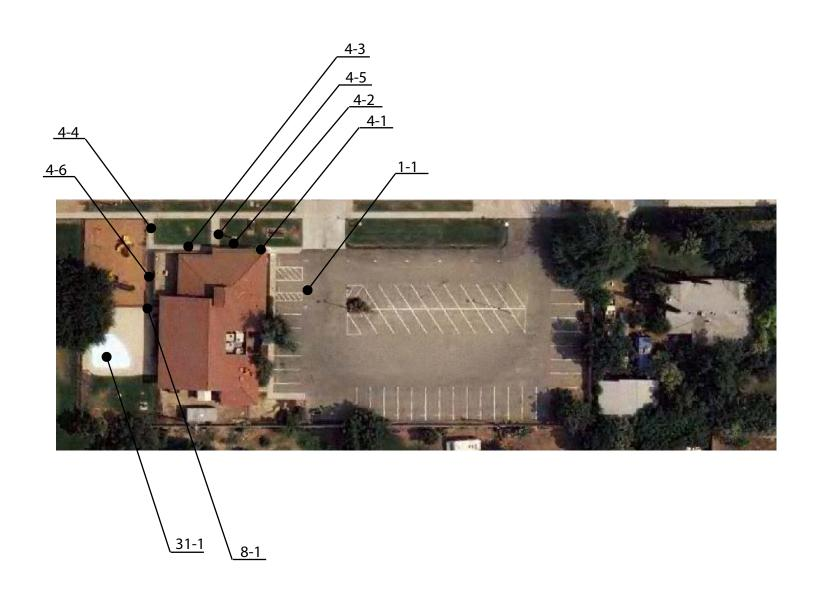
22 - 2	Bathing Facility Pr	iority: 4
	or modify grab bars	\$700
Notes:	Grab bars are not provided.	
State:	1115B.4.4.8 #2	
Federal:	4.21.2	
Replace	or modify door threshold	\$1,000
Notes:	Threshold is 3" (1/2" max) high.	
State:	1115B.4.4.2	
Federal:	-	
Provide	an accessible shower	\$350
Notes:	Shower seat is not provided.	
State:	1115B.4.4.8 #1	
Federal:	4.21.3	
Replace	or adjust water controls	\$500
Notes:	Water control valve is centered 43.5" (40" max) AFF. Water than 5 lbs to operate. Showerhead unit is mounted 79" (48" provided.	•
State:	1115B.4.4.4, 1115B.4.4.5	
Federal:	4.21.6, 4.27.4	
22 - 3	Bathing Facility Pr	iority: 2
Replace	or modify grab bars	\$350
Notes:	Grab bars are mounted 32" (33" to 36") AFF. Raise grab ba	ars.
State:	1115B.4.4.8 #2	
Federal:	4.21.4	
Provide	an accessible shower	\$350
Notes: State:	Clearance from the shower seat to adjacent wall surface is 1-3/4" (1" to 1-1/2"). Seat does not extend the full depth of stall. Relocate shower seat to the side wall. 1115B.4.4.8 #1	
Federal:		*
	or reposition dispensers or mirrors	\$250
Notes:	The diverter control is mounted 50" (40" max) AFF.	
State: Federal:	1115B.4.4.9 -	
	or reorient grate	\$2,000
Replace	There is a gap that is 5.5"W and 4" D (used as a drainage) alongside the shower. Add metal plates to cover the gap.	
Replace Notes:	Add metal plates to cover the gan	-
	Add metal plates to cover the gap. 115B.4.4.7	-

Floor A	Arena	
22 - 4	Bathing Facility	Priority: 2
	or modify grab bars	\$350
Notes:	Grab bars are mounted 32.5" (33" to 36") AFF. Rais	e grab bars.
State:	1115B.4.4.8 #2	
Federal:	4.21.4	
Provide	an accessible shower	\$350
Notes:	Clearance from the shower seat to adjacent wall surf Seat does not extend the full depth of stall. Relocate Top of shower seat is 18.25" (18" absolute) AFF.	
State:	1115B.4.4.8 #1	
Federal:	4.21.3	
Replace	or reorient grate	\$2,000
Notes:	There is a gap that is 5.5"W and 4" D (used as a drain Add metal plates to cover the gap.	inage) alongside the shower.
State:	115B.4.4.7	
Federal:	-	
23 - 1	Locker Room	Priority: 2
Provide	or replace stall door hardware	\$100
Notes:	Mounted clothing hooks are higher than 48" (48" max	x) AFF.
State:	1117B.8	
Federal:	A4.27	
Provide	accessible lockers	\$500
Notes:	Mounted shelves are mounted 72" (48" max for front approach) AFF.	approach, 54" max for side
State:	1118B.5	
Federal:		
23 - 2	Locker Room	Priority: 2
Provide	or replace stall door hardware	\$100
Notes:	Mounted clothing hooks are higher than 48" (48" max	x) AFF.
State:	1117B.8	
Federal:	A4.27	
Provide	accessible lockers	\$500
Notes:	Mounted shelves are mounted 72" (48" max for front approach) AFF.	approach, 54" max for side
State:	1118B.5	
Federal:	-	

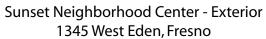
Floor Arena		
23 - 3 Locker Ro	Dom Priority:	2
Provide or replace	e stall door hardware	\$100
Notes: Mounted	clothing hooks are higher than 48" (48" max) AFF.	
State: 1117B.8		
Federal: A4.27		
Provide accessibl	e lockers	\$500
Notes: Mounted approach	shelves are mounted 72" (48" max for front approach, 50) AFF.	4" max for side
State: 1118B.5		
Federal: -		
23 - 4 Locker Ro	oom Priority:	2
Provide or replace	e stall door hardware	\$100
Notes: Mounted	clothing hooks are higher than 48" (48" max) AFF.	
State: 1117B.8		
Federal: A4.27		
Provide accessibl	le lockers	\$500
Notes: Mounted approach	shelves are mounted 72" (48" max for front approach, 50) AFF.	4" max for side
State: 1118B.5		
Federal: -		
25 - 1 Kitchen	Priority:	2
Provide an access	sible counter	\$4,000
	es: Countertop is 35.5" (34" max) AFF. Base cabinet directly under the sink is not designed for repositioning or are removable to provide clearance for wheelchair.	
State: 1115B.4.7	7 #1	
Federal: 1115B.4.	7 #1	
Modify lavatory/co	ounter clearances	\$3,500
Notes: Sink cour	ntertop is 35.5" (34" max) AFF. Sink depth is 7" (6.5" ma	x) deep.
State: 1115B.4.7	7 #1	
Federal: 4.24.2, 4.	24.4	
Provide an access	sible counter	\$4,000
Notes: There are AFF.	e 2 microwaves with controls mounted at 68" (54" max fo	or side approach)
State: -		
Federal: 1115B.4.7	7 #1	

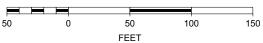
Selland Dressing Rooms

Floor Arena 25 - 2 Kitchen Priority: 2 Provide an accessible counter \$4,000 Sink countertop is 35.5" (34" max) AFF. Base cabinet directly under the sink is not Notes: designed for repositioning or are removable to provide clearance for wheelchair. 1115B.4.7 #1 State: Federal: 1115B.4.7 #1 25 - 3 Kitchen Priority: 2 Provide an accessible counter \$4,000 Base cabinet directly under the sink is not designed for repositioning or are Notes: removable to provide clearance for wheelchair. 1115B.4.7 #1 State: Federal: -









Sunset Neighborhood Center

Exterio		
		iority: 1
Install s	_	\$100
Notes:	The words 'NO PARKING' are not painted in the two access	aisles.
State:	1129B.3 #1, 1129B.3 #2	
Federal:	-	
Provide	or modify accessible spaces	\$150
Notes:	ISA are painted in the parking stalls. Repaint the three ISAs	•
State:	1129B.4	
Federal:	4.6.4	
Install s	ign for unauthorized parking	\$400
Notes:	Tow-away signage is not provided.	
State:	1129B.4, 1133B.8.6.3	
Federal:	-	
Regrade	surface	\$5,400
Notes:	Cross slopes in the three accessible stalls range from 2% to 4.2% (2% max).	
State:	1129B.3 #4	
Federal:	4.6.3	
Regrade	surface	\$3,600
Notes:	Slopes in the two access aisles range from 2.2% to 5.5% (2	% max).
State:	1129B.3 #4	
Federal:	4.6.3	
Provide	or modify accessible spaces	\$750
Notes:	Stall length for all three stalls are 17'3" (18 feet min). Stall w stall is 8'10" (9 feet min).	idth for one accessible
State:	1129B.4 #1	
Federal:	4.6.3	
Install s	ign	\$250
Notes:	Additional "Minimum Fine \$250" sign/language are not provi	ded.
State:	1129B.4	
Federal:	-	
4 - 1	Walk Pri	iority: 4
	surface	\$80
Notes:	Cross slope ranges from 2.1% to 2.3% (2% max) for a dista feet.	nce of 2'. Cost per linea
State:	1133B.7.1.3	

Sunset Neighborhood Center

4 - 2	Walk	Priority: 4
	e surface	\$320
Notes:		to 2.2% (2% max) for a distance of 8'. Cost per linear
State:	1133B.7.1.3	
Federal	: 4.3.7	
4 - 3	Walk	Priority: 1
Regrad	e surface	\$800
Notes:	Cross slope ranges from 2.1% linear feet.	to 2.9% (2% max) for a distance of 19'6". Cost per
State:	1133B.7.1.3	
Federal	: 4.3.7	
4 - 4	Walk	Priority: 1
Regrad	e surface	\$720
Notes:	Running slope ranges from 5.1% to 6.53% (5% max) for a distance of 17'4". Cost per linear feet.	
State:	1133B.7.3	
Federal	: 4.3.7	
4 - 5	Walk	Priority: 1
Regrad	e surface	\$720
Notes:	Running slope ranges from 5.1 linear feet.	% to 7% (2% max) for a distance of 18'. Cost per
State:	1133B.7.3	
Federal	: 4.3.7	
. cac.a.		
4 - 6	Walk	Priority: 1

Install warning curb

\$200

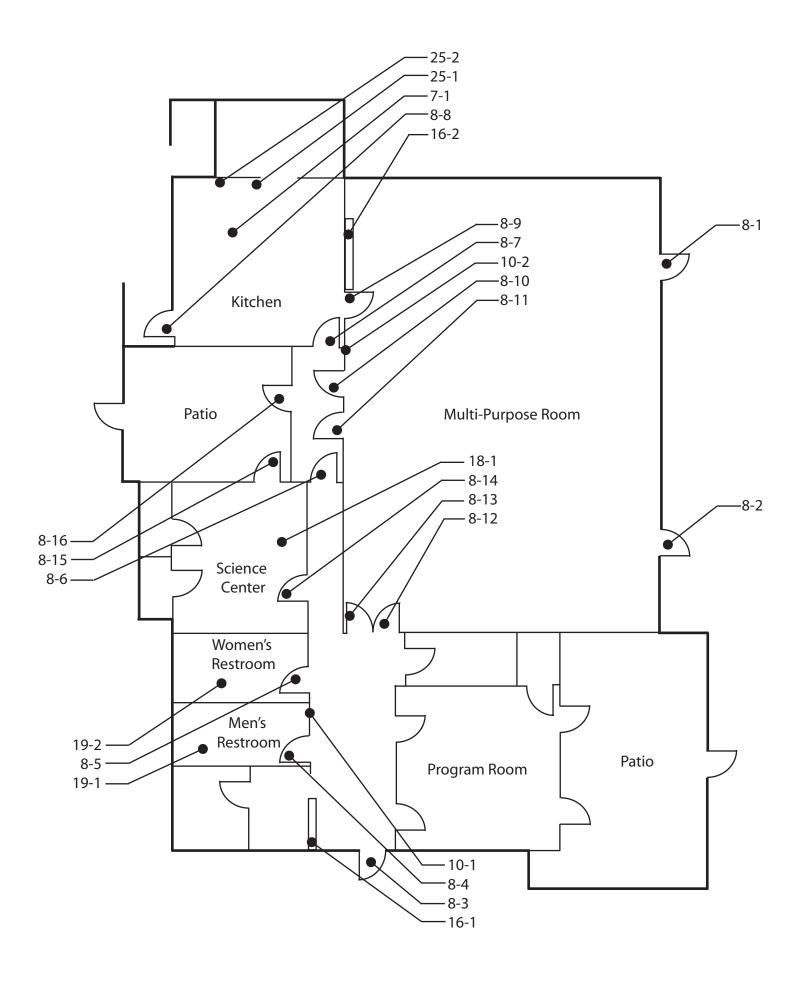
Notes: Drop exceeds 4" at playground. Refill engineered fibar in the children's playground.

State: 1133B.8.1

Federal: -

Sunset Neighborhood Center

Exterior	
8 - 1 Door/Gate	Priority: 2
Replace or adjust door hardware	\$300
Notes: Center of door hardware is 45" (30" to 44") AFF.	
State: 1133B.2.5.2	
Federal: 4.13.9	
Provide or modify door kickplate	\$100
Notes: Door is a fenced gate, therefore kickplate is not provided.	
State: 1133B.2.6	
Federal: -	
Provide additional strike edge clearance	\$3,000
Notes: Strike-edge clearance on swing-side is not provided.	
State: 1133B.2.4.3	
Federal: 4.13.6	
31 - 1 Swimming Pool / Wading Pools / Spas (int. or ext.)	Priority: 4
Provide an accessible method for entering the pool	\$3,500
Notes: Accessible ramp is not provided into the wading pool.	
State: 1133B.5.5.1	
Federal: 15.8.6.2	



Sunset Neighborhood Center

Floor 1 7 - 1 Hazard	Priority: 4
Remove overhanging or protruding objects	\$100
Notes: Hood in the kitchen is 76-7/8" (80" min) high.	Ψ100
State: 1133B.8.2, 1133B.8.6.2	
Federal: 4.4.2	
8 - 1 Door/Gate	Priority: 2
Replace or modify door threshold	\$300
Notes: Threshold is 3/4" (1/2" max) high.	
State: 1133B.2.4.1	
Federal: 4.13.8	
Enlarge door opening	\$3,500
Notes: Height of clear opening is 78" (80" min) due to	door closer.
State: 1008.11, 1133B.2.2	
Federal: 4.4.2	
Adjust door closer	\$100
Notes: Operating effort is 12 lbs (5 lbs max). Unsure	if it is a fire door.
State: 1133B.2.5	
Federal: 4.13.11	
Increase or provide maneuvering or clear floor area	\$2,500
Notes: Slope on the swing-side of door is 4.6% (2% n	nax).
State: 1133B.2, 1133B.2.4.2, 1133B.7.5	
Federal: 4.13.6	
Provide additional strike edge clearance	\$3,000
Notes: Strike-edge clearance on swing-side is 13-1/2	" (24" min) for exterior doors.
State: 1133B.2.4.3	
Federal: 4.13.6	
Install or modify permanent room signs	\$250
Notes: There is an exit sign but Braille is not provided	d.
State: -	
Federal: 1117B.5.7, 4.30.6	

Floor 1		
8 - 2	Door/Gate Priority: 2	
Replace	or modify door threshold	\$300
Notes:	Threshold is 3/4" (1/2" max) high.	
State:	1133B.2.4.1	
Federal:	4.13.8	
Enlarge	door opening	\$3,500
Notes:	Height of clear opening is 77" (80" min) due to door closer.	
State:	1008.11, 1133B.2.2	
Federal:	4.4.2	
Adjust d	oor closer	\$100
Notes:	Operating effort is 8 lbs (5 lbs max).	
State:	1133B.2.5	
Federal:	4.13.11	
Increase	or provide maneuvering or clear floor area	\$2,500
Notes:	Slope on the swing-side of door is 4.7% (2% max).	
State:	1133B.2, 1133B.2.4.2, 1133B.7.5	
Federal:	4.13.6	
Provide	additional strike edge clearance	\$3,000
Notes:	Strike-edge clearance on swing-side is 13-1/2" (24" min) for exterior doors	•
State:	1133B.2.4.3	
Federal:	4.13.6	
Install o	r modify permanent room signs	\$250
Notes:	There is an exit sign but Braille is not provided.	
State:	-	
Federal:	1117B.5.7, 4.30.6	

Floor 1	
8 - 3 Door/Gate Priority:	:1
Replace or modify door threshold	\$300
Notes: Threshold is 1" (1/2" max) high.	
State: 1133B.2.4.1	
Federal: 4.13.8	
Enlarge door opening	\$3,500
Notes: Height of clear opening is 78-3/4" (80" min) due to door closer.	
State: 1008.11, 1133B.2.2	
Federal: 4.4.2	
Adjust door closer	\$100
Notes: Operating effort is 13 lbs (5 lbs max).	
State: 1133B.2.5	
Federal: 4.13.11	
Increase or provide maneuvering or clear floor area	\$2,500
Notes: Slope on the swing-side of door is 3.4% (2% max).	
State: 1133B.2, 1133B.2.4.2, 1133B.7.5	
Federal: 4.13.6	
Install or modify permanent room signs	\$250
Notes: There is an exit sign but Braille is not provided.	
State: -	
Federal: 1117B.5.7, 4.30.6	
Provide sign(s) indicating accessible entries and facilities	\$100
Notes: ISA not provided.	
State: 1117B.5.8.1.2, 1127B.3	
Federal: 4.13.6	

Floor 1	
8 - 4 Door/Gate Priori	ty: 2
Enlarge door opening	\$3,500
Notes: Height of clear opening is 77-3/4" (80" min) due to door closer.	
State: 1008.11, 1133B.2.2	
Federal: 4.4.2	
Adjust door closer	\$100
Notes: Operating effort is 13 lbs (5 lbs max).	
State: 1133B.2.5	
Federal: 4.13.11	
Increase or provide maneuvering or clear floor area	\$2,500
Notes: Level space on the swing-side is 45" (60" min).	
State: 1133B.2, 1133B.2.4.2, 1133B.7.5	
Federal: 4.13.6	
8 - 5 Door/Gate Prioris	ty: 2
Enlarge door opening	\$3,500
Notes: Height of clear opening is 78-1/4" (80" min) due to door closer.	
State: 1008.11, 1133B.2.2	
Fodoral, 4.4.9	
Federal: 4.4.2	
Adjust door closer	\$100
	\$100
Adjust door closer	\$100
Adjust door closer Notes: Operating effort is 6 lbs (5 lbs max).	\$100
Adjust door closer Notes: Operating effort is 6 lbs (5 lbs max). State: 1133B.2.5	\$100 \$2,500
Adjust door closer Notes: Operating effort is 6 lbs (5 lbs max). State: 1133B.2.5 Federal: 4.13.11	·
Adjust door closer Notes: Operating effort is 6 lbs (5 lbs max). State: 1133B.2.5 Federal: 4.13.11 Increase or provide maneuvering or clear floor area	·

Floor 1 8 - 6	Door/Gate	Priority: 2
	door opening	\$3,500
Notes:	Height of clear opening is 77-1/4" (80" min) due to do	<u> </u>
State:	1008.11, 1133B.2.2	
Federal:	·	
Adjust d	oor closer	\$100
Notes:	Operating effort is 12 lbs (5 lbs max).	
State:	1133B.2.5	
Federal:	4.13.11	
Provide	additional strike edge clearance	\$3,000
Notes:	Strike-edge clearance on the push-side is 6-1/2" (12"	min).
State:	1133B.2.4.3	
Federal:	4.13.6	
8 - 7	Door/Gate	Priority: 2
Enlarge	door opening	\$3,500
Notes:	Height of clear opening is 78" (80" min) due to door cl	loser.
State:	1008.11, 1133B.2.2	
Federal:	4.4.2	
Adjust d	oor closer	\$100
Notes:	Operating effort is 6 lbs (5 lbs max).	
State:	1133B.2.5	
Federal:	4.13.11	
Replace	or adjust door hardware	\$300
Notes:	Doorknob requires grasping and twisting.	
State:	1133B.2.5.2	
Federal:	4.13.9	
Provide	additional strike edge clearance	\$75
Notes:	Strike-edge clearance on swing-side is 6-1/2" (18" min Relocate fire extinguisher.	n) due to fire extinguisher.
State:	1133B.2.4.3	
Federal:	4.13.6	

Floor 1		
8 - 8	Door/Gate Priority:	4
Enlarge	door opening	\$3,500
Notes:	Height of clear opening is 78-1/8" (80" min) due to door closer.	
State:	1008.11, 1133B.2.2	
Federal:	4.4.2	
Adjust d	loor closer	\$100
Notes:	Operating effort is 6 lbs (5 lbs max).	
State:	1133B.2.5	
Federal:	4.13.11	
Replace	or adjust door hardware	\$300
Notes:	Doorknob requires grasping and twisting.	
State:	1133B.2.5.2	
Federal:	4.13.9	
Replace	or modify door threshold	\$300
Notes:	Threshold is 3/4" (1/2" max) high.	
State:	1133B.2.4.1	
Federal:	4.13.8	
Increase	e or provide maneuvering or clear floor area	\$2,500
Notes:	Slope on swing-side is 2.4% (2% max).	
State:	1133B.2, 1133B.2.4.2, 1133B.7.5	
Federal:	4.13.6	
Provide	additional strike edge clearance	\$3,000
Notes:	Strike-edge clearance on push-side is 3-1/2" (12" min) due to mou	unted sink.
State:	1133B.2.4.3	
Federal:	4.13.6	
Install o	r modify permanent room signs	\$250
Notes:	There is an exit sign but Braille is not provided.	
State:	-	
Federal:	1117B.5.7, 4.30.6	

Floor			
8 - 9	Door/Gate	Priority: 2	
Enlarge	door opening	\$3,50	00
Notes:	Height of clear opening is 79-1/8" (80" min) due to door of	closer.	
State:	1008.11, 1133B.2.2		
Federal	4.4.2		
Adjust	loor closer	\$10	00
Notes:	Operating effort is 7 lbs (5 lbs max).		
State:	1133B.2.5		
Federal	4.13.11		
Replace	or adjust door hardware	\$30	00
Notes:	Doorknob requires grasping and twisting.		
State:	1133B.2.5.2		
Federal	4.13.9		
Provide	additional strike edge clearance	\$3,00	00
Notes:	Strike-edge clearance on swing-side is 14-1/2" (12" min)	due to drinking fountain.	
State:	1133B.2.4.3		
Federal	4.13.6		
8 - 10	Door/Gate	Priority: 2	
Enlarge	door opening	\$3,50	00
Notes:	Height of clear opening is 77-1/4" (80" min) due to door of	closer.	
State:	1008.11, 1133B.2.2		
Federal	4.4.2		
Install c	r modify permanent room signs	\$25	50
Notes:	There is an exit sign but Braille is not provided.		
State:	-		
Federal	1117B.5.7, 4.30.6		

Floor 1	
8 - 11 Door/Gate	Priority: 2
Enlarge door opening	\$3,500
Notes: Height of clear opening is 77" (80" min) due	to door closer.
State: 1008.11, 1133B.2.2	
Federal: 4.4.2	
Install or modify permanent room signs	\$250
Notes: There is an exit sign but Braille is not provide	led.
State: -	
Federal: 1117B.5.7, 4.30.6	
Replace or adjust door hardware	\$300
Notes: Thumblatch requires pinching.	
State: 1133B.2.5.2	
Federal: 4.13.9	
Adjust door closer	\$100
Notes: Operating effort is 7 lbs (5 lbs max).	
State: 1133B.2.5	
<u>Federal</u> : 4.13.11	
8 - 12 Door/Gate	Priority: 2
Enlarge door opening	\$3,500
Notes: Height of clear opening is 77-1/8" (80" min)	due to door closer.
State: 1008.11, 1133B.2.2	
Federal: 4.4.2	
8 - 13 Door/Gate	Priority: 2
Enlarge door opening	\$3,500
Notes: Height of clear opening is 78-1/2" (80" min)	due to door closer.
State: 1008.11, 1133B.2.2	
Federal: 4.4.2	
Adjust door closer	\$100
Notes: Operating effort is 6 lbs (5 lbs max).	
State: 1133B.2.5	
Federal: 4.13.11	

State: 1133B.2.5.2 Federal: 4.13.9 Provide additional strike edge clearance \$75 Notes: Strike-edge clearance on swing-side is 2" (18" min) due to fixed workstation. Move workstation further to the left, so that an 18" strike-edge clearance is provided. State: 1133B.2.4.3 Federal: 4.13.6 8 - 15 Door/Gate Priority: 4 Enlarge door opening \$3,500 Notes: Height of clear opening is 79" (80" min) due to door closer. State: 1008.11, 1133B.2.2 Federal: 4.4.2 Adjust door closer \$100 Notes: Operating effort is 14 lbs (5 lbs max). State: 1133B.2.5 Federal: 4.13.11 Replace or adjust door hardware \$300 Notes: Doorknob requires grasping and twisting. State: 1133B.2.5.2 Federal: 4.13.9 Replace or modify door threshold \$300 Notes: Threshold is 3/4" (1/2" max) high. State: 1133B.2.4.1 Federal: 4.13.8 Provide additional strike edge clearance \$75 Notes: Strike-edge clearance on push-side is not provided due to bookshelf obstruction. Relocate bookshelf.	Floor 1		
Notes: Doorknob requires grasping and twisting. State: 1133B.2.5.2 Federal: 4.13.9 Provide additional strike edge clearance \$75 Notes: Strike-edge clearance on swing-side is 2" (18" min) due to fixed workstation. Move workstation further to the left, so that an 18" strike-edge clearance is provided. State: 1133B.2.4.3 Federal: 4.13.6 8 - 15 Door/Gate Priority: 4 Enlarge door opening \$3,500 Notes: Height of clear opening is 79" (80" min) due to door closer. State: 1008.11, 1133B.2.2 Federal: 4.4.2 Adjust door closer \$100 Notes: Operating effort is 14 lbs (5 lbs max). State: 1133B.2.5 Federal: 4.13.11 Replace or adjust door hardware \$300 Notes: Doorknob requires grasping and twisting. State: 1133B.2.5.2 Federal: 4.13.9 Replace or modify door threshold \$300 Notes: Threshold is 3/4" (1/2" max) high. State: 1133B.2.4.1 Federal: 4.13.8 Provide additional strike edge clearance \$75 Notes: Strike-edge clearance on push-side is not provided due to bookshelf obstruction. Relocate bookshelf.	8 - 14	Door/Gate	Priority:2
State: 1133B.2.5.2 Federal: 4.13.9 Provide additional strike edge clearance \$75 Notes: Strike-edge clearance on swing-side is 2" (18" min) due to fixed workstation. Move workstation further to the left, so that an 18" strike-edge clearance is provided. State: 1133B.2.4.3 Federal: 4.13.6 8 - 15 Door/Gate Priority:4 Enlarge door opening \$3,500 Notes: Height of clear opening is 79" (80" min) due to door closer. State: 1008.11, 1133B.2.2 Federal: 4.4.2 Adjust door closer \$100 Notes: Operating effort is 14 lbs (5 lbs max). State: 1133B.2.5 Federal: 4.13.11 Replace or adjust door hardware \$300 Notes: Doorknob requires grasping and twisting. State: 1133B.2.5.2 Federal: 4.13.9 Replace or modify door threshold \$300 Notes: Threshold is 3/4" (1/2" max) high. State: 1133B.2.4.1 Federal: 4.13.8 Provide additional strike edge clearance \$75 Notes: Strike-edge clearance on push-side is not provided due to bookshelf obstruction. Relocate bookshelf.	Replace	or adjust door hardware	\$300
Provide additional strike edge clearance \$75 Notes: Strike-edge clearance on swing-side is 2" (18" min) due to fixed workstation. Move workstation further to the left, so that an 18" strike-edge clearance is provided. State: 1133B.2.4.3 Federal: 4.13.6 8 - 15 Door/Gate Priority: 4 Enlarge door opening \$3,500 Notes: Height of clear opening is 79" (80" min) due to door closer. State: 1008.11, 1133B.2.2 Federal: 4.4.2 Adjust door closer \$100 Notes: Operating effort is 14 lbs (5 lbs max). State: 1133B.2.5 Federal: 4.13.11 Replace or adjust door hardware \$300 Notes: Doorknob requires grasping and twisting. State: 1133B.2.5.2 Federal: 4.13.9 Replace or modify door threshold \$300 Notes: Threshold is 3/4" (1/2" max) high. State: 1133B.2.4.1 Federal: 4.13.8 Provide additional strike edge clearance \$75 Notes: Strike-edge clearance on push-side is not provided due to bookshelf obstruction. Relocate bookshelf.	Notes:	Doorknob requires grasping and twisting.	
Provide additional strike edge clearance \$75 Notes: Strike-edge clearance on swing-side is 2" (18" min) due to fixed workstation. Move workstation further to the left, so that an 18" strike-edge clearance is provided. State: 1133B.2.4.3 Federal: 4.13.6 8 - 15 Door/Gate Priority: 4 Enlarge door opening \$3,500 Notes: Height of clear opening is 79" (80" min) due to door closer. State: 1008.11, 1133B.2.2 Federal: 4.4.2 Adjust door closer \$100 Notes: Operating effort is 14 lbs (5 lbs max). State: 1133B.2.5 Federal: 4.13.11 Replace or adjust door hardware \$300 Notes: Doorknob requires grasping and twisting. State: 1133B.2.5.2 Federal: 4.13.9 Replace or modify door threshold \$300 Notes: Threshold is 3/4" (1/2" max) high. State: 1133B.2.4.1 Federal: 4.13.8 Provide additional strike edge clearance \$75 Notes: Strike-edge clearance on push-side is not provided due to bookshelf obstruction. Relocate bookshelf.	State:	1133B.2.5.2	
Notes: Strike-edge clearance on swing-side is 2" (18" min) due to fixed workstation. Move workstation further to the left, so that an 18" strike-edge clearance is provided. State: 1133B.2.4.3 Federal: 4.13.6 8 - 15 Door/Gate Priority: 4 Enlarge door opening \$3,500 Notes: Height of clear opening is 79" (80" min) due to door closer. State: 1008.11, 1133B.2.2 Federal: 4.4.2 Adjust door closer \$100 Notes: Operating effort is 14 lbs (5 lbs max). State: 1133B.2.5 Federal: 4.13.11 Replace or adjust door hardware \$300 Notes: Doorknob requires grasping and twisting. State: 1133B.2.5.2 Federal: 4.13.9 Replace or modify door threshold \$300 Notes: Threshold is 3/4" (1/2" max) high. State: 1133B.2.4.1 Federal: 4.13.8 Provide additional strike edge clearance \$75 Notes: Strike-edge clearance on push-side is not provided due to bookshelf obstruction. Relocate bookshelf.	Federal:	4.13.9	
workstation further to the left, so that an 18" strike-edge clearance is provided. State: 1133B.2.4.3 Federal: 4.13.6 8 - 15 Door/Gate Priority: 4 Enlarge door opening \$3,500 Notes: Height of clear opening is 79" (80" min) due to door closer. State: 1008.11, 1133B.2.2 Federal: 4.4.2 Adjust door closer \$100 Notes: Operating effort is 14 lbs (5 lbs max). State: 1133B.2.5 Federal: 4.13.11 Replace or adjust door hardware \$300 Notes: Doorknob requires grasping and twisting. State: 1133B.2.5.2 Federal: 4.13.9 Replace or modify door threshold \$300 Notes: Threshold is 3/4" (1/2" max) high. State: 1133B.2.4.1 Federal: 4.13.8 Provide additional strike edge clearance \$75 Notes: Strike-edge clearance on push-side is not provided due to bookshelf obstruction. Relocate bookshelf. State: 1133B.2.4.3	Provide	additional strike edge clearance	\$75
Federal: 4.13.6 8-15 Door/Gate Priority:4 Enlarge door opening \$3,500 Notes: Height of clear opening is 79" (80" min) due to door closer. State: 1008.11, 1133B.2.2 Federal: 4.4.2 Adjust door closer \$100 Notes: Operating effort is 14 lbs (5 lbs max). State: 1133B.2.5 Federal: 4.13.11 Replace or adjust door hardware \$300 Notes: Doorknob requires grasping and twisting. State: 1133B.2.5.2 Federal: 4.13.9 Replace or modify door threshold \$300 Notes: Threshold is 3/4" (1/2" max) high. State: 1133B.2.4.1 Federal: 4.13.8 Provide additional strike edge clearance \$75 Notes: Strike-edge clearance on push-side is not provided due to bookshelf obstruction. Relocate bookshelf.	Notes:	• • • • • • • • • • • • • • • • • • • •	
B-15 Door/Gate Priority:4 Enlarge door opening \$3,500 Notes: Height of clear opening is 79" (80" min) due to door closer. State: 1008.11, 1133B.2.2 Federal: 4.4.2 Adjust door closer \$100 Notes: Operating effort is 14 lbs (5 lbs max). State: 1133B.2.5 Federal: 4.13.11 Replace or adjust door hardware \$300 Notes: Doorknob requires grasping and twisting. State: 1133B.2.5.2 Federal: 4.13.9 Replace or modify door threshold \$300 Notes: Threshold is 3/4" (1/2" max) high. State: 1133B.2.4.1 Federal: 4.13.8 Provide additional strike edge clearance \$75 Notes: Strike-edge clearance on push-side is not provided due to bookshelf obstruction. Relocate bookshelf.	State:	1133B.2.4.3	
Enlarge door opening \$3,500 Notes: Height of clear opening is 79" (80" min) due to door closer. State: 1008.11, 1133B.2.2 Federal: 4.4.2 Adjust door closer \$100 Notes: Operating effort is 14 lbs (5 lbs max). State: 1133B.2.5 Federal: 4.13.11 Replace or adjust door hardware \$300 Notes: Doorknob requires grasping and twisting. State: 1133B.2.5.2 Federal: 4.13.9 Replace or modify door threshold \$300 Notes: Threshold is 3/4" (1/2" max) high. State: 1133B.2.4.1 Federal: 4.13.8 Provide additional strike edge clearance \$75 Notes: Strike-edge clearance on push-side is not provided due to bookshelf obstruction. Relocate bookshelf. State: 1133B.2.4.3	Federal:	4.13.6	
Notes: Height of clear opening is 79" (80" min) due to door closer. State: 1008.11, 1133B.2.2 Federal: 4.4.2 Adjust door closer \$100 Notes: Operating effort is 14 lbs (5 lbs max). State: 1133B.2.5 Federal: 4.13.11 Replace or adjust door hardware \$300 Notes: Doorknob requires grasping and twisting. State: 1133B.2.5.2 Federal: 4.13.9 Replace or modify door threshold \$300 Notes: Threshold is 3/4" (1/2" max) high. State: 1133B.2.4.1 Federal: 4.13.8 Provide additional strike edge clearance \$75 Notes: Strike-edge clearance on push-side is not provided due to bookshelf obstruction. Relocate bookshelf. State: 1133B.2.4.3	8 - 15	Door/Gate	Priority: 4
State: 1008.11, 1133B.2.2 Federal: 4.4.2 Adjust door closer \$100 Notes: Operating effort is 14 lbs (5 lbs max). State: 1133B.2.5 Federal: 4.13.11 Replace or adjust door hardware \$300 Notes: Doorknob requires grasping and twisting. State: 1133B.2.5.2 Federal: 4.13.9 Replace or modify door threshold \$300 Notes: Threshold is 3/4" (1/2" max) high. State: 1133B.2.4.1 Federal: 4.13.8 Provide additional strike edge clearance \$75 Notes: Strike-edge clearance on push-side is not provided due to bookshelf obstruction. Relocate bookshelf. State: 1133B.2.4.3	Enlarge	door opening	\$3,500
Adjust door closer \$100 Notes: Operating effort is 14 lbs (5 lbs max). State: 1133B.2.5 Federal: 4.13.11 Replace or adjust door hardware \$300 Notes: Doorknob requires grasping and twisting. State: 1133B.2.5.2 Federal: 4.13.9 Replace or modify door threshold \$300 Notes: Threshold is 3/4" (1/2" max) high. State: 1133B.2.4.1 Federal: 4.13.8 Provide additional strike edge clearance \$75 Notes: Strike-edge clearance on push-side is not provided due to bookshelf obstruction. Relocate bookshelf.	Notes:	Height of clear opening is 79" (80" min) due to door clos	er.
Adjust door closer \$100 Notes: Operating effort is 14 lbs (5 lbs max). State: 1133B.2.5 Federal: 4.13.11 Replace or adjust door hardware \$300 Notes: Doorknob requires grasping and twisting. State: 1133B.2.5.2 Federal: 4.13.9 Replace or modify door threshold \$300 Notes: Threshold is 3/4" (1/2" max) high. State: 1133B.2.4.1 Federal: 4.13.8 Provide additional strike edge clearance \$75 Notes: Strike-edge clearance on push-side is not provided due to bookshelf obstruction. Relocate bookshelf. State: 1133B.2.4.3	State:	1008.11, 1133B.2.2	
Notes: Operating effort is 14 lbs (5 lbs max). State: 1133B.2.5 Federal: 4.13.11 Replace or adjust door hardware \$300 Notes: Doorknob requires grasping and twisting. State: 1133B.2.5.2 Federal: 4.13.9 Replace or modify door threshold \$300 Notes: Threshold is 3/4" (1/2" max) high. State: 1133B.2.4.1 Federal: 4.13.8 Provide additional strike edge clearance \$75 Notes: Strike-edge clearance on push-side is not provided due to bookshelf obstruction. Relocate bookshelf. State: 1133B.2.4.3	Federal:	4.4.2	
State: 1133B.2.5 Federal: 4.13.11 Replace or adjust door hardware \$300 Notes: Doorknob requires grasping and twisting. State: 1133B.2.5.2 Federal: 4.13.9 Replace or modify door threshold \$300 Notes: Threshold is 3/4" (1/2" max) high. State: 1133B.2.4.1 Federal: 4.13.8 Provide additional strike edge clearance \$75 Notes: Strike-edge clearance on push-side is not provided due to bookshelf obstruction. Relocate bookshelf. State: 1133B.2.4.3	Adjust o	oor closer	\$100
Federal: 4.13.11 Replace or adjust door hardware \$300 Notes: Doorknob requires grasping and twisting. State: 1133B.2.5.2 Federal: 4.13.9 Replace or modify door threshold \$300 Notes: Threshold is 3/4" (1/2" max) high. State: 1133B.2.4.1 Federal: 4.13.8 Provide additional strike edge clearance \$75 Notes: Strike-edge clearance on push-side is not provided due to bookshelf obstruction. Relocate bookshelf. State: 1133B.2.4.3	Notes:	Operating effort is 14 lbs (5 lbs max).	
Replace or adjust door hardware Notes: Doorknob requires grasping and twisting. State: 1133B.2.5.2 Federal: 4.13.9 Replace or modify door threshold \$300 Notes: Threshold is 3/4" (1/2" max) high. State: 1133B.2.4.1 Federal: 4.13.8 Provide additional strike edge clearance \$75 Notes: Strike-edge clearance on push-side is not provided due to bookshelf obstruction. Relocate bookshelf. State: 1133B.2.4.3	State:	1133B.2.5	
Notes: Doorknob requires grasping and twisting. State: 1133B.2.5.2 Federal: 4.13.9 Replace or modify door threshold \$300 Notes: Threshold is 3/4" (1/2" max) high. State: 1133B.2.4.1 Federal: 4.13.8 Provide additional strike edge clearance \$75 Notes: Strike-edge clearance on push-side is not provided due to bookshelf obstruction. Relocate bookshelf. State: 1133B.2.4.3	Federal:	4.13.11	
State: 1133B.2.5.2 Federal: 4.13.9 Replace or modify door threshold \$300 Notes: Threshold is 3/4" (1/2" max) high. State: 1133B.2.4.1 Federal: 4.13.8 Provide additional strike edge clearance \$75 Notes: Strike-edge clearance on push-side is not provided due to bookshelf obstruction. Relocate bookshelf. State: 1133B.2.4.3	Replace		\$300
Replace or modify door threshold \$300 Notes: Threshold is 3/4" (1/2" max) high. State: 1133B.2.4.1 Federal: 4.13.8 Provide additional strike edge clearance \$75 Notes: Strike-edge clearance on push-side is not provided due to bookshelf obstruction. Relocate bookshelf. State: 1133B.2.4.3	Notes:	Doorknob requires grasping and twisting.	
Replace or modify door threshold \$300 Notes: Threshold is 3/4" (1/2" max) high. State: 1133B.2.4.1 Federal: 4.13.8 Provide additional strike edge clearance \$75 Notes: Strike-edge clearance on push-side is not provided due to bookshelf obstruction. Relocate bookshelf. State: 1133B.2.4.3	State:	1133B.2.5.2	
Notes: Threshold is 3/4" (1/2" max) high. State: 1133B.2.4.1 Federal: 4.13.8 Provide additional strike edge clearance \$75 Notes: Strike-edge clearance on push-side is not provided due to bookshelf obstruction. Relocate bookshelf. State: 1133B.2.4.3	Federal:	4.13.9	
State: 1133B.2.4.1 Federal: 4.13.8 Provide additional strike edge clearance \$75 Notes: Strike-edge clearance on push-side is not provided due to bookshelf obstruction. Relocate bookshelf. State: 1133B.2.4.3	Replace	or modify door threshold	\$300
Provide additional strike edge clearance \$75 Notes: Strike-edge clearance on push-side is not provided due to bookshelf obstruction. Relocate bookshelf. State: 1133B.2.4.3	Notes:	Threshold is 3/4" (1/2" max) high.	
Provide additional strike edge clearance Notes: Strike-edge clearance on push-side is not provided due to bookshelf obstruction. Relocate bookshelf. State: 1133B.2.4.3	State:	1133B.2.4.1	
Notes: Strike-edge clearance on push-side is not provided due to bookshelf obstruction. Relocate bookshelf. State: 1133B.2.4.3	Federal:	4.13.8	
Relocate bookshelf. State: 1133B.2.4.3	Provide	additional strike edge clearance	\$75
	Notes:	· · · · · · · · · · · · · · · · · · ·	to bookshelf obstruction.
Federal: 4.13.6	State:	1133B.2.4.3	
	Federal:	4.13.6	

Floor 1	D: " 1	
8 - 16 Door/Gate	Priority: 4	
Enlarge door opening		\$3,500
Notes: Height of clear opening is 78" (80" min) due to door	closer.	
State: 1008.11, 1133B.2.2		
Federal: 4.4.2		• • • •
Adjust door closer		\$100
Notes: Door is chained lock, therefore it was not surveyed.		
State: 1133B.2.5		
Federal: 4.13.11		
Replace or adjust door hardware		\$300
Notes: Thumblatch requires pinching.		
State: 1133B.2.5.2		
Federal: 4.13.9		
Replace or modify door threshold		\$300
Notes: Threshold is 3/4" (1/2" max) high.		
State: 1133B.2.4.1		
Federal: 4.13.8		
Install or modify permanent room signs		\$250
Notes: There is an exit sign but Braille is not provided.		
State: -		
Federal: 1117B.5.7, 4.30.6		
10 - 1 Drinking Fountain	Priority: 4	
Provide wing walls or textured floor surface		\$750
Notes: Wing walls are not provided.		
State: 1115B.4.6 #3		
Federal: 4.15.5		
Replace or reposition drinking fountain		\$3,500
Notes: Hi-low fountain is not provided.		
State: 1115B.4.6 #1		
Federal: 4.1.6		

Floor 1		
10 - 2	Drinking Fountain	Priority: 3
Replace	or reposition drinking fountain	\$3,500
Notes:	Hi-low fountain is not provided. Height is 4-1/2" 19"). Toe clearance is 4-1/2" (9" min) high.	' (27" min). Depth is 14-1/2" (18" to
State:	1115B.4.6, 1115B.4.6 #1, 1115B.4.6 #2, 1117E	3.4.6 #2
Federal:	4.1.6, 4.15.2, 4.15.5	
Replace	or adjust water controls	\$500
Notes:	Operating effort is 6 lbs (5 lbs max).	
State:	1115B.4.6 #4	
Federal:	4.15.4	
16 - 1	Transaction Counter	Priority: 2
Provide	an accessible counter	\$4,000
Notes:	Transaction counter is 42-1/8" (34" max) AFF.	
State:	1122B.5	
Federal:	4.32.4	
16 - 2	Transaction Counter	Priority: 2
Provide	an accessible counter	\$4,000
Notes:	Transaction counter is 43" (34" max) AFF.	
State:	1122B.5	
Federal:	4.32.4	
18 - 1	Room	Priority: 4
Reposit	ion controls and outlets	\$250
Notes:	The center of the grip of the operating handle of	of light switch is 50-1/2" (48") AFF.
State:	1117B.6 #5.5.2	
Federal:	4.27.3	
Adjust s	helving, storage, or work space	\$75
Notes:	Currently, there is not an accessible workstatio underneath the workstation. If one toolbox is re clearance dimensions, it can provide an acces	elocated to provide the correct knee
State:	1122B.3, 1122B.4	
State.	11220.3, 11220.4	


Floor 1		
19 - 1	Multiple User Restroom	Priority: 2
Widen c	orridor	\$10,000
Notes:	Entry corridor is 42" (44" min) wide.	
State:	1115B.3.1 #4.5	
Federal:	4.17.1	
Install si	gn	\$250
Notes:	California required signage is not provided on the door.	
State:	1115B.6	
Federal:	4.30.4	
Install si	gn	\$250
Notes:	Federal required signage is not provided on the latch si provided.	de of the door. ISA not
State:	1115B.6, 1117B.5.1 #1, 1117B.5.5 #3, 1117B.5.8.1.2	
Federal:	4.30.4	
Replace	or reposition dispensers or mirrors	\$250
Notes:	Towel dispenser is 59" (40" max) AFF.	
State:	1115B.8.3	
Federal:	4.23.7	
Modify I	avatory/counter clearances	\$1,500
Notes:	Space under the bowl is 25" (27" min) when measured	8" from the front edge.
State:	1115B.4.3 #2	
Federal:	4.19.2	
Insulate	water lines	\$100
Notes:	Drain pipes are not insulated.	
State:	1115B.4.3 #4	
Federal:	4.19.4	
Replace	or reposition urinal	\$3,500
Notes:	Urinal is 21" (17" max) from the floor to the lip, with the min) from the wall.	rim projecting 13-1/4" (14"
State:	1115B.4.2 #1	
Federal:	4.18.2	
Replace	or reposition urinal	\$3,500
Notes:	Space in front of the urinal is 30" x 41" (30" x 48" min).	
State:	-	
Federal:	4.18.3	

19 - 1	Multiple User Restroom	Priority: 2
	on controls and outlets	\$250
Notes:	Center of the grip of the operating handle of light switch is	s 50" (48") AFF.
State:	1117B.6 #5	
Federal:	-	
Replace	or reposition fixtures	\$1,000
Notes:	Space from the wall to the centerline of the toilet is 20" (1	8" req).
State:	1115B.7.1.3	
Federal:	4.17.3	
Modify s	tall partitions and doors	\$500
Notes:	Space from the edge of the toilet to the wall is 12" (32" mi	in).
State:	1115B.4.1 #1	
Federal:	4.17.3	
Modify s	tall partitions and doors	\$500
Notes:	Compartment is 38" (60" min) wide.	
State:	-	
Federal:	4.17.3	
Replace	toilet or adjust toilet seat height	\$200
Notes:	Toilet seat height is 15-3/4" (17" to 19") AFF.	
State:	1115B.4.1 #4	
Federal:	4.16.3	
Repositi	on toilet flush controls	\$750
Notes:	Flush control is not on the wide side.	
State:	1115B.4.1 #5	
Federal:	4.16.5	
Replace	or reposition dispensers or mirrors	\$100
Notes:	Seat cover dispenser is 52" (40" max) AFF.	
State:	1115B.8.3	
Federal:	4.23.7	
Replace	or modify grab bars	\$700
Notes:	Bars are centered at 33-1/4" (33" req) AFF. Rear grab ba cannot withstand 250 lbs load.	r is not provided. Grab bar
State:	1115B.4.1 #3, 1115B.4.1 #3.2, 1115B.7.2 #4	
Federal:	4.17.6	

Floor 1		
19 - 2	Multiple User Restroom	Priority: 2
Widen o	orridor	\$10,000
Notes:	Entry corridor is 42-1/2" (44" min) wide.	
State:	1115B.3.1 #4.5	
Federal:	4.17.1	
Install s	ign	\$250
Notes:	California required signage is not provided on the door.	
State:	1115B.6	
Federal:	4.30.4	
Install s	ign	\$250
Notes:	Federal required signage is not provided on the latch si provided.	de of the door. ISA not
State:	1115B.6, 1117B.5.1 #1, 1117B.5.5 #3, 1117B.5.8.1.2	
Federal:	4.30.4	
Replace	or reposition dispensers or mirrors	\$500
Notes:	Towel dispenser is 54-1/2" (40" max) AFF. Soap disper	nser is 42" (40" max) AFF.
State:	1115B.8.3	
Federal:	4.23.7	
Modify I	avatory/counter clearances	\$1,500
Notes:	Space under the bowl is 25" (27" min) when measured	8" from the front edge.
State:	1115B.4.3 #2	
Federal:	4.19.2	
Insulate	water lines	\$100
Notes:	Drain pipes are not insulated.	
State:	1115B.4.3 #4	
Federal:	4.19.4	
Reposit	on controls and outlets	\$250
Notes:	Center of the grip of the operating handle of light switch	is 49-3/4" (48") AFF.
State:	1117B.6 #5	
Federal:	-	
Replace	or reposition fixtures	\$1,000
Notes:	Space from the wall to the centerline of the toilet is 19-7	7/8" (18" req).
State:	1115B.7.1.3	
Federal:	4.17.3	

Floor 1		
19 - 2	Multiple User Restroom Prio	ority: 2
Modify s	stall partitions and doors	\$500
Notes:	Space from the edge of the toilet to the wall is 14-3/4" (32" m	nin).
State:	1115B.4.1 #1	
Federal:	4.17.3	
Modify s	stall partitions and doors	\$500
Notes:	Compartment is 41-1/2" (60" min) wide.	
State:	-	
Federal:	4.17.3	
Replace	toilet or adjust toilet seat height	\$200
Notes:	Toilet seat height is 16-5/8" (17" to 19") AFF.	
State:	1115B.4.1 #4	
Federal:	4.16.3	
Reposit	on toilet flush controls	\$750
Notes:	Flush control is not on the wide side.	
State:	1115B.4.1 #5	
Federal:	4.16.5	
Replace	or reposition dispensers or mirrors	\$100
Notes:	Seat cover dispenser is 52" (40" max) AFF.	
State:	1115B.8.3	
Federal:	4.23.7	
Replace	or modify grab bars	\$450
Notes:	Bars are centered at 32-5/8" (33" req) AFF. Rear grab bar is	not provided.
State:	1115B.4.1 #3, 1115B.4.1 #3.2	
Federal:	4.17.6	
Provide	or replace stall door hardware	\$100
Notes:	U-shaped handle not provided on the back of compartment of	loor.
State:	1115B.3.1 #4.5	
Federal:	4.13.9	
Provide	or replace stall door hardware	\$100
Notes:	Latch is mounted at 44-3/4" (30" to 40") AFF.	
State:	1115B.3.1 #4.5	
Federal:	4.13.9	

Floor 1		
25 - 1	Kitchen	Priority: 2
Modify I	avatory/counter clearances	\$3,500
Notes:	Clear space beneath the sink is 23-1/2" (29" min) high. Sideep. Sink countertop is 36-5/8" (34" max) AFF.	ink is 11-1/4" (6-1/2" max)
State:	1115B.4.7 #1	
Federal:	4.24.2, 4.24.3, 4.24.4	
Insulate	water lines	\$100
Notes:	Drain pipes are not insulated.	
State:	1115B.4.7 #1	
Federal:	4.24.6	
Replace	or reposition dispensers or mirrors	\$250
Notes:	Soap dispenser is 50-1/2" (40" max)AFF.	
State:	1115B.9.2	
Federal:	4.23.7	
25 - 2	Kitchen	Priority: 4
Modify I	avatory/counter clearances	\$3,500
Notes:	Clear space beneath the sink is 17-1/2" (19" min) deep. S	Sink is 7" (6-1/2" max) deep
State:	1115B.4.7 #1	
Federal:	4.24.3, 4.24.4	
Insulate	water lines	\$100
Notes:	Drain pipes are not insulated.	
State:	1115B.4.7 #1	
Federal:	4.24.6	
Replace	or reposition dispensers or mirrors	\$300
Notes:	Soap dispenser is 46" (40" max)AFF. Towel dispenser is	65" (40" max) AFF.
State:	1115B.9.2	
	4 22 7	
Federal:	4.23.7	
	or adjust water controls	\$500
	or adjust water controls	\$500
Replace		\$500



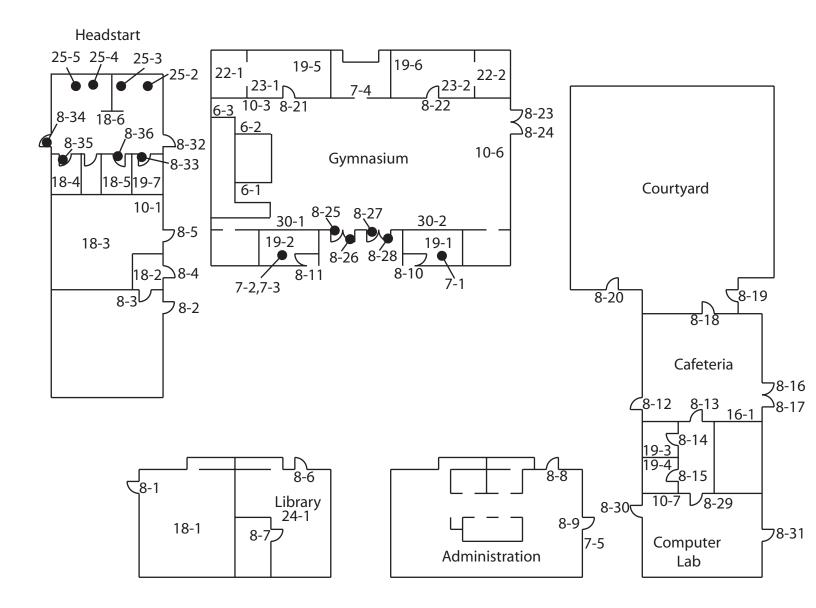
Ted Willis Community Center - Exterior 770 North San Pablo, Fresno

Exterior	
1 - 1 Parking Area	Priority: 1
Install sign	\$150
Notes: The words 'NO PARKING' are not painted in the access	ss aisles.
State: 1129B.3 #1, 1129B.3 #2	
Federal: -	
Provide or modify accessible spaces	\$250
Notes: International Symbol of Accessibility signages are not	provided.
State: 1129B.4	
Federal: 4.6.4	
Install sign for unauthorized parking	\$400
Notes: Warning sign is not provided.	
State: 1129B.4, 1133B.8.6.3	
Federal: -	
Regrade surface	\$14,400
Notes: Slopes in 8 accessible parking spaces range from 2.39	% to 3.5% (2% max).
State: 1129B.3 #4	
Federal: 4.6.3	
Provide or modify accessible spaces	\$1,250
Notes: Stall length is 17' (18' min).	
State: 1129B.4 #1	
Federal: 4.6.3	
Provide or modify accessible access aisles	\$750
Notes: 5 Access aisles are not provided.	
State: 1129B.3 #1, 1129B.4 #1	
Federal: 4.6.3	
3 - 1 Curb Ramp	Priority: 1
Provide detectable warning strip	\$1,000
Notes: Detectable warnings are not provided.	
State: 1127B.5 #7	
Federal: 4.7.7	

Exterior		
3 - 2 Curb Ramp	Priority: 1	
Provide detectable warning strip	· · · · · · · · · · · · · · · · · · ·	\$0
Notes: Detectable warnings are not provided.		
State: 1127B.5 #7		
Federal: 4.7.7		
Install, replace or modify curb ramp		\$2,500
Notes: Slope is 8.6% (8.33% max).		
State: 1127B.5 #3		
Federal: 4.8.2		
3 - 3 Curb Ramp	Priority: 1	
Provide detectable warning strip		\$1,000
Notes: Detectable warnings are not provided.		
State: 1127B.5 #7		
Federal: 4.7.7		
4 - 1 Walk	Priority: 1	
Repair surface		\$250
Notes: Surface level changes exceed 1-1/2" (1/4" max) due	to uneven pavement.	
State: 1133B.7.4		
Federal: 4.5.2		
10 - 4 Drinking Fountain	Priority: 3	
Replace or reposition drinking fountain		\$3,500
Notes: Height is 25-1/4" (27" min). "Hi-lo" fountain is not pro-	vided.	
State: 1115B.4.6 #1, 1115B.4.6 #2		
Federal: 4.1.6, 4.15.5		
Replace or adjust water controls		\$500
Notes: Operating effort is 8 lbs (5 lbs max).		
State: 1115B.4.6 #4		
Federal: 4.15.4		
Provide wing walls or textured floor surface		\$750
Notes: Drinking fountain is not positioned in an alcove.		
State: 1115B.4.6 #3		
Federal: 4.15.5		
	Priority: 3	
11 - 1 Telephone		
Increase or provide maneuvering or clear floor area	-	\$2,500
Increase or provide maneuvering or clear floor area Notes: Slope in front of the telephone is 3.4% (2% max).		\$2,500
Increase or provide maneuvering or clear floor area		\$2,500

Federal: 306.3 Regrade surface \$1,800 Notes: Slope is 3.7% (2% max). State: 1133B.5.3.1 Federal: 4.8.6 32 - 3 Picnic Area Priority: C Provide an accessible table \$1,000 Notes: Knee space under the tabletop is 13" (19" min) deep. Knee space is 29" (30" min) wide. Toe clearance is not provided.	Exterio	or and a second		
Notes: Knee space under the tabletop is 18-3/4" (19" min) deep. Toe clearance is not provided. State: - Federal: 306.3 Regrade \$1,800 Notes: Slope is 3.7% (2% max). State: 1133B.5.3.1 Federal: 4.8.6 32-2 Picnic Area Priority: C Provide a accessible table \$1,000 Notes: Knee space under the tabletop is 18-3/4" (19" min) deep. Toe clearance is not provided. State: - Federal: 4.8.6 \$1,800 Notes: Slope is 3.7% (2% max). State: 1.33B.5.3.1 Federal: 4.8.6 32-3 Picnic Area Priority: C Provide an accessible table \$1,000 Notes: Knee space under the tabletop is 13" (19" min) deep. Knee space is 29" (30" min) wide. Toe clearance is not provided. State: - Federal: 306.3 Regrade \$1,800 Notes: Slope is 3.7% (2% max). State: 1,380	32 - 1	Picnic Area	Priority: C	
State: -	Provide	an accessible table	\$1,	,000
Federal: 306.3 Regrade surface \$1,800 Notes: Slope is 3.7% (2% max). State: 1133B.5.3.1 Federal: 4.8.6 32 - 2 Picnic Area Priority: C Provide an accessible table \$1,000 Notes: Knee space under the tabletop is 18-3/4" (19" min) deep. Toe clearance is not provided. State: - Federal: 306.3 Regrade surface \$1,800 Notes: Slope is 3.7% (2% max). State: 1133B.5.3.1 Federal: 4.8.6 32 - 3 Picnic Area Priority: C Provide an accessible table \$1,000 Notes: Knee space under the tabletop is 13" (19" min) deep. Knee space is 29" (30" min) wide. Toe clearance is not provided. State: - Federal: 306.3 Regrade surface \$1,800 Notes: Slope is 3.7% (2% max). State: 11,33B.5.3.1 Federal: 4.8.6 34-1 Fixed Bench Priority: 4 Provide accessible fixed bench <td< td=""><td>Notes:</td><td>. , , , ,</td><td>o. Toe clearance is not</td><td></td></td<>	Notes:	. , , , ,	o. Toe clearance is not	
Regrade surface \$1,800 Notes: Slope is 3.7% (2% max). State: 1133B.5.3.1 Federal: 4.8.6 Prioric Area Priority: C Provide an accessible table \$1,000 Notes: Knee space under the tabletop is 18-3/4" (19" min) deep. Toe clearance is not provided. State: - - Federal: 306.3 Regrade surface \$1,800 Notes: Slope is 3.7% (2% max). State: 1133B.5.3.1 Federal: 4.8.6 Provide an accessible table \$1,000 Notes: Knee space under the tabletop is 13" (19" min) deep. Knee space is 29" (30" min) wide. Toe clearance is not provided. State: - Federal: 306.3 Regrade surface \$1,800 Notes: Slope is 3.7% (2% max). State: 11,800 Priority: C Priority: 12 Priority: 2		-		
Notes: Slope is 3.7% (2% max). State: 1133B.5.3.1 Federal: 4.8.6 32 - 2 Picnic Area Priority: C Provide an accessible table \$1,000 Notes: Knee space under the tabletop is 18-3/4" (19" min) deep. Toe clearance is not provided. State: - Federal: 306.3 Regrade surface \$1,800 Notes: Slope is 3.7% (2% max). State: 1133B.5.3.1 Federal: 4.8.6 32 - 3 Picnic Area Priority: C Provide an accessible table \$1,000 Notes: Knee space under the tabletop is 13" (19" min) deep. Knee space is 29" (30" min) wide. Toe clearance is not provided. State: - Federal: 306.3 Regrade surface \$1,800 Notes: Slope is 3.7% (2% max). State: - Federal: 4.8.6 34 - 1 Fixed Bench Priority: 4 Provide accessible fixed bench \$900 Notes: Bench does not provide back support. Armrests are not provided.				
State: 1133B.5.3.1 Federal: 4.8.6 Provide an accessible table \$1,000 Notes: Knee space under the tabletop is 18-3/4" (19" min) deep. Toe clearance is not provided. State: - Federal: 306.3 Regrade surface \$1,800 Notes: Slope is 3.7% (2% max). State: 1133B.5.3.1 Federal: 4.8.6 32 - 3 Picnic Area Priority: C Provide an accessible table \$1,000 Notes: Knee space under the tabletop is 13" (19" min) deep. Knee space is 29" (30" min) wide. Toe clearance is not provided. State: - Federal: 306.3 Regrade surface \$1,800 Notes: Slope is 3.7% (2% max). State: 1133B.5.3.1 Federal: 4.8.6 34-1 Fixed Bench Priority: 4 Provide accessible fixed bench \$900 Notes: Bench does not provide back support. Armrests are not provided.			\$1,	,800
Federal: 4.8.6 32 - 2 Picnic Area Priority: C Provide an accessible table \$1,000 Notes: Knee space under the tabletop is 18-3/4" (19" min) deep. Toe clearance is not provided. State:				
Prionic Area Priority: C Provide an accessible table \$1,000 Notes: Knee space under the tabletop is 18-3/4" (19" min) deep. Toe clearance is not provided. State: - Federal: 306.3 Regrade surface \$1,800 Notes: Slope is 3.7% (2% max). State: 1133B.5.3.1 Federal: 4.8.6 Priority: C Provide an accessible table \$1,000 Notes: Knee space under the tabletop is 13" (19" min) deep. Knee space is 29" (30" min) wide. Toe clearance is not provided. State: - Federal: 306.3 Regrade surface \$1,800 Notes: Slope is 3.7% (2% max). State: 1133B.5.3.1 Federal: 4.8.6 34-1 Fixed Bench Priority:4 Provide accessible fixed bench \$900 Notes: Bench does not provide back support. Armrests are not provided.				
Provide an accessible table \$1,000 Notes: Knee space under the tabletop is 18-3/4" (19" min) deep. Toe clearance is not provided. State: - Federal: 306.3 Regrade surface \$1,800 Notes: Slope is 3.7% (2% max). State: 1133B.5.3.1 Federal: 4.8.6 32 - 3 Picnic Area Priority: C Provide an accessible table \$1,000 Notes: Knee space under the tabletop is 13" (19" min) deep. Knee space is 29" (30" min) wide. Toe clearance is not provided. State: - Federal: 306.3 Regrade surface \$1,800 Notes: Slope is 3.7% (2% max). State: 1133B.5.3.1 Federal: 4.8.6 34 - 1 Fixed Bench Priority: 4 Provide accessible fixed bench \$900 Notes: Bench does not provide back support. Armrests are not provided.	Federal	4.8.6		
Notes: Knee space under the tabletop is 18-3/4" (19" min) deep. Toe clearance is not provided. State: - Federal: 306.3 Regrade surface \$1,800 Notes: Slope is 3.7% (2% max). State: 1133B.5.3.1 Federal: 4.8.6 32-3 Picnic Area Priority: C Provide an accessible table \$1,000 Notes: Knee space under the tabletop is 13" (19" min) deep. Knee space is 29" (30" min) wide. Toe clearance is not provided. State: - Federal: 306.3 Regrade surface \$1,800 Notes: Slope is 3.7% (2% max). State: 1133B.5.3.1 Federal: 4.8.6 34-1 Fixed Bench Priority: 4 Provide accessible fixed bench \$900 Notes: Bench does not provide back support. Armrests are not provided.	32 - 2	Picnic Area	Priority: C	
State: -	Provide	an accessible table	\$1,	,000
Federal: 306.3 Regrade surface \$1,800 Notes: Slope is 3.7% (2% max). State: 1133B.5.3.1 Federal: 4.8.6 Priority: C Provide an accessible table \$1,000 Notes: Knee space under the tabletop is 13" (19" min) deep. Knee space is 29" (30" min) wide. Toe clearance is not provided. State: - Federal: 306.3 Regrade surface \$1,800 Notes: Slope is 3.7% (2% max). State: 1133B.5.3.1 Federal: 4.8.6 34 - 1 Fixed Bench Priority: 4 Provide accessible fixed bench \$900 Notes: Bench does not provide back support. Armrests are not provided. State: -	Notes:	. , , , ,	o. Toe clearance is not	
Regrade surface \$1,800 Notes: Slope is 3.7% (2% max). State: 1133B.5.3.1 Federal: 4.8.6 Priority: C Provide an accessible table \$1,000 Notes: Knee space under the tabletop is 13" (19" min) deep. Knee space is 29" (30" min) wide. Toe clearance is not provided. State: - Federal: 306.3 Regrade surface \$1,800 Notes: Slope is 3.7% (2% max). State: 1133B.5.3.1 Federal: 4.8.6 34 - 1 Fixed Bench Priority: 4 Provide accessible fixed bench \$900 Notes: Bench does not provide back support. Armrests are not provided. State: -	State:	-		
Notes: Slope is 3.7% (2% max). State: 1133B.5.3.1 Federal: 4.8.6 32 - 3 Picnic Area Priority: C Provide an accessible table \$1,000 Notes: Knee space under the tabletop is 13" (19" min) deep. Knee space is 29" (30" min) wide. Toe clearance is not provided. State: - Federal: 306.3 Regrade surface \$1,800 Notes: Slope is 3.7% (2% max). State: 1133B.5.3.1 Federal: 4.8.6 34 - 1 Fixed Bench Priority: 4 Provide accessible fixed bench \$900 Notes: Bench does not provide back support. Armrests are not provided.	Federal:	306.3		
State: 1133B.5.3.1 Federal: 4.8.6 Priority: C Provide an accessible table \$1,000 Notes: Knee space under the tabletop is 13" (19" min) deep. Knee space is 29" (30" min) wide. Toe clearance is not provided. State: - Federal: 306.3 Regrade surface \$1,800 Notes: Slope is 3.7% (2% max). State: 1133B.5.3.1 Federal: 4.8.6 34 - 1 Fixed Bench Priority:4 Provide accessible fixed bench \$900 Notes: Bench does not provide back support. Armrests are not provided. State: -	Regrade	e surface	\$1,	,800
Federal: 4.8.6 32 - 3 Picnic Area Priority: C Provide an accessible table \$1,000 Notes: Knee space under the tabletop is 13" (19" min) deep. Knee space is 29" (30" min) wide. Toe clearance is not provided. State: - Federal: 306.3 Regrade surface \$1,800 Notes: Slope is 3.7% (2% max). State: 1133B.5.3.1 Federal: 4.8.6 34 - 1 Fixed Bench Priority: 4 Provide accessible fixed bench \$900 Notes: Bench does not provide back support. Armrests are not provided. State: -	Notes:	Slope is 3.7% (2% max).		
Priority: C Provide an accessible table \$1,000 Notes: Knee space under the tabletop is 13" (19" min) deep. Knee space is 29" (30" min) wide. Toe clearance is not provided. State: - Federal: 306.3 Regrade surface \$1,800 Notes: Slope is 3.7% (2% max). State: 1133B.5.3.1 Federal: 4.8.6 34 - 1 Fixed Bench Priority: 4 Provide accessible fixed bench \$900 Notes: Bench does not provide back support. Armrests are not provided. State: -	State:	1133B.5.3.1		
Provide an accessible table \$1,000 Notes: Knee space under the tabletop is 13" (19" min) deep. Knee space is 29" (30" min) wide. Toe clearance is not provided. State: - Federal: 306.3 Regrade surface \$1,800 Notes: Slope is 3.7% (2% max). State: 1133B.5.3.1 Federal: 4.8.6 34 - 1 Fixed Bench Priority: 4 Provide accessible fixed bench \$900 Notes: Bench does not provide back support. Armrests are not provided. State: -	Federal:	4.8.6		
Notes: Knee space under the tabletop is 13" (19" min) deep. Knee space is 29" (30" min) wide. Toe clearance is not provided. State: - Federal: 306.3 Regrade surface \$1,800 Notes: Slope is 3.7% (2% max). State: 1133B.5.3.1 Federal: 4.8.6 34 - 1 Fixed Bench Priority: 4 Provide accessible fixed bench \$900 Notes: Bench does not provide back support. Armrests are not provided. State: -	32 - 3	Picnic Area	Priority: C	
wide. Toe clearance is not provided. State: - Federal: 306.3 Regrade surface \$1,800 Notes: Slope is 3.7% (2% max). State: 1133B.5.3.1 Federal: 4.8.6 34 - 1 Fixed Bench Priority: 4 Provide accessible fixed bench \$900 Notes: Bench does not provide back support. Armrests are not provided. State: -	Provide	an accessible table	\$1,	000
Regrade surface \$1,800 Notes: Slope is 3.7% (2% max). State: 1133B.5.3.1 Federal: 4.8.6 34 - 1 Fixed Bench Priority: 4 Provide accessible fixed bench \$900 Notes: Bench does not provide back support. Armrests are not provided. State: -	Notes:		nee space is 29" (30" mi	in)
Regrade surface \$1,800 Notes: Slope is 3.7% (2% max). State: 1133B.5.3.1 Federal: 4.8.6 34 - 1 Fixed Bench Priority: 4 Provide accessible fixed bench \$900 Notes: Bench does not provide back support. Armrests are not provided. State: -	State:	-		
Notes: Slope is 3.7% (2% max). State: 1133B.5.3.1 Federal: 4.8.6 34 - 1 Fixed Bench Priority: 4 Provide accessible fixed bench \$900 Notes: Bench does not provide back support. Armrests are not provided. State: -	Federal:	306.3		
State: 1133B.5.3.1 Federal: 4.8.6 34 - 1 Fixed Bench Priority: 4 Provide accessible fixed bench \$900 Notes: Bench does not provide back support. Armrests are not provided. State: -	Regrade	e surface	\$1,	,800
Federal: 4.8.6 34 - 1 Fixed Bench Priority: 4 Provide accessible fixed bench \$900 Notes: Bench does not provide back support. Armrests are not provided. State: -	Notes:	Slope is 3.7% (2% max).		
34 - 1 Fixed BenchPriority: 4Provide accessible fixed bench\$900Notes:Bench does not provide back support. Armrests are not provided.State:-	State:	1133B.5.3.1		
Provide accessible fixed bench \$900 Notes: Bench does not provide back support. Armrests are not provided. State: -	Federal:	4.8.6		
Notes: Bench does not provide back support. Armrests are not provided. State: -	34 - 1	Fixed Bench	Priority: 4	
State: -	Provide	accessible fixed bench	\$	900
	Notes:	Bench does not provide back support. Armrests are not	provided.	
Federal: -	State:	-		
	Federal:	-		

Exterio	r	
34 - 2	Fixed Bench	Priority: 4
Provide	accessible fixed bench	\$900
Notes:	Armrests are not provided. Front edge of sea above the finished floor.	at height is 19-1/2" (17" to 19" max)
State:	-	
Federal:	-	
34 - 3	Fixed Bench	Priority:4
Provide	accessible fixed bench	\$900
Notes:	Bench does not provide back support. Armre height is 21" (17" to 19" max) above the finish	
State:	-	
Federal:	-	
Increase	or provide maneuvering or clear floor are	a \$2,500
Notes:	30" x 48" clear floor space for companion sea the bench pads.	ating is not provided at either ends of
State:	-	
Federal:	-	



Floor 1		
6 - 1	Stairway	Priority:2
Install tr	ead striping	\$30
Notes:	Indicator strips are not provided.	
State:	1133B.4.4	
Federal:	-	
Replace	stairs	\$0
Notes:	Width of stair run is 36" (44" min).	
State:	1007.3, 1009.1	
Federal:	-	
Install o	r modify handrails	\$2,000
Notes:	Handrail with continuous gripping surfaces is only provided at the bottom of stair run are not provided. Handrail top (34" to 38") above stair nosing.	
State:	1133B.4.1.1, 1133B.4.2.1, 1133B.4.2.2	
Federal:	4.9.4, 4.9.4 #2, 4.9.4 #5	
Install o	r modify handrails	\$0
Notes:	Handrail diameter is 2" (1-1/4" to 1-1/2"). Handrails are 2 wall.	2-1/4" (1-1/2" max) from the
State:	1133B.4.2.5, 1133B.4.2.6	
Federal:	4.26.2, 4.9.4 #3	

Floor 1		
6 - 2	Stairway	Priority:2
Install tr	ead striping	\$30
Notes:	Indicator strips are not provided.	
State:	1133B.4.4	
Federal:	-	
Replace	stairs	\$0
Notes:	Width of stair run is 36" (44" min).	
State:	1007.3, 1009.1	
Federal:	-	
Install o	r modify handrails	\$2,000
Notes:	Handrail with continuous gripping surfaces is only provid at the bottom of stair run are not provided. Handrail top s (34" to 38") above stair nosing.	
State:	1133B.4.1.1, 1133B.4.2.1, 1133B.4.2.2	
Federal:	4.9.4, 4.9.4 #2, 4.9.4 #5	
Install o	r modify handrails	\$0
Notes:	Handrail diameter is 2" (1-1/4" to 1-1/2"). Handrails are 2 wall.	2-1/4" (1-1/2" max) from the
State:	1133B.4.2.5, 1133B.4.2.6	
Federal:	4.26.2, 4.9.4 #3	

Ted C. Willis Community Center (TWC)

Floor 1		
	Stairway	Priority: 2
Install to	read striping	\$30
Notes:	Indicator strips are not provided.	
State:	1133B.4.4	
Federal:	-	
Replace	stairs	\$0
Notes:	Width of stair run is 36" (44" min).	
State:	1007.3, 1009.1	
Federal:	-	
Install o	r modify handrails	\$2,000
Notes:	• •	ces is only provided on one side. Extensions ed. Handrail top surface is mounted 32-1/2"
State:	1133B.4.1.1, 1133B.4.2.1, 1133B.4.2.2	
Federal:	4.9.4, 4.9.4 #2, 4.9.4 #5	
Install o	r modify handrails	\$0
Notes:	Handrail diameter is 2" (1-1/4" to 1-1/2") wall.). Handrails are 2-1/4" (1-1/2" max) from the
State:	1133B.4.2.5, 1133B.4.2.6	
Federal:	4.26.2, 4.9.4 #3	
7 - 1	Hazard	Priority: 2
Remove	overhanging or protruding objects	\$100
Notes:	Paper towel dispenser protrudes 10" (4" 80") above the finished floor.	max) and is 42-1/2" (not between 27" to
State:	1133B.8.6.1	
Federal:	4.4.1	
7 - 2	Hazard	Priority: 2
Remove	overhanging or protruding objects	\$100
Notes:	Paper towel dispenser protrudes 10" (4" 80") above the finished floor.	max) and is 44-1/2" (not between 27" to
State:	1133B.8.6.1	
Federal:	4.4.1	
7 - 3	Hazard	Priority: 2
Remove	overhanging or protruding objects	\$100
Notes:	Paper towel dispenser protrudes 10" (4" above the finished floor.	max) and is 54" (not between 27" to 80")
State:	1133B.8.6.1	

Page 7

Floor '			
7 - 4	Hazard	Priority: 2	
Remove	overhanging or protruding objects		\$100
Notes:	Grating over thermostat protrudes 7" (4" max) and is 49 80") above the finished floor.	-3/4" (not between 2	7" to
State:	1133B.8.6.1		
Federal:	4.4.1		
7 - 5	Hazard	Priority: 2	
Remove	overhanging or protruding objects		\$100
Notes:	Mounted black box protrudes 14" (4" max) and is 39" (nabove the finished floor.	ot between 27" to 80)")
State:	1133B.8.6.1		
Federal:	4.4.1		
8 - 1	Door/Gate	Priority: 4	
Provide	sign(s) indicating accessible entries and facilities		\$100
Notes:	Directional signage to indicate the location of accessible International Symbol of Accessibility is not provided.	e entry is not provide	d.
State:	1117B.5, 1117B.5.1.2, 1117B.5.8.1.2, 1127B.3		
Federal:	4.13.6, 4.3.16		
Enlarge	door opening		\$3,500
Notes:	Width of clear opening is 31" (32" min).		
State:	1133B.2.2, 1133B.2.3		
Federal:	4.13.5		
Adjust of	loor closer		\$100
Notes:	Operating effort is 13 lbs (5 lbs max).		
State:	1133B.2.5		
Federal:	4.13.11		
Provide	additional strike edge clearance		\$3,000
Notes:	Strike-edge clearance on push-side is 2" (12" min).		
State:	1133B.2.4.3		
Federal:	4.13.6		

Floor 1			
8 - 2 D	oor/Gate	Priority: 4	
	ign(s) indicating accessible entries and facilities		\$100
	Directional signage to indicate the location of accessible nternational Symbol of Accessibility is not provided.	e entry is not provided.	
State:	1117B.5, 1117B.5.1.2, 1117B.5.8.1.2, 1127B.3		
Federal:	4.13.6, 4.3.16		
Adjust do	or closer		\$100
Notes:	Operating effort is 6 lbs (5 lbs max).		
State:	1133B.2.5		
Federal:	4.13.11		
Provide o	r modify door kickplate		\$100
Notes:	Doorstop is mounted on kickplate.		
State:	1133B.2.6		
Federal:	-		
Replace of	or modify door threshold		\$300
Notes:	Threshold is 1-1/2" (1/2" max) high.		
State:	1133B.2.4.1		
Federal:	4.13.8		
8 - 3 D	oor/Gate	Priority: 4	
Adjust do	or closer		\$100
Notes:	Operating effort is 7 lbs (5 lbs max).		
State:	1133B.2.5		
Federal:	4.13.11		
Provide o	r modify door kickplate		\$100
Notes:	Kickplate is 9" (10"min) high.		
State:	1133B.2.6		
Federal:	-		
Provide a	dditional strike edge clearance	\$:	3,000
Notes:	Strike-edge clearance on swing-side is 2" (18" min).		
State:	1133B.2.4.3		
Federal:	4.13.6		
Replace of	or adjust door hardware		\$300
Notes:	Doorknob requires grasping and twisting.		
State:	1133B.2.5.2		
	4.13.9		

Floor 1	
8 - 4 Door/Gate	Priority: 4
Provide or modify door kickplate	\$100
Notes: Doorstop is mounted on kickplate.	
State: 1133B.2.6	
Federal: -	
Provide additional strike edge clearance	\$3,000
Notes: Strike-edge clearance on push-side is 6" (12" min).	
State: 1133B.2.4.3	
Federal: 4.13.6	
Increase or provide maneuvering or clear floor area	\$2,500
Notes: Level space on push-side is 42" (48" min).	
State: 1133B.2, 1133B.2.4.2, 1133B.7.5	
Federal: 4.13.6	
8 - 5 Door/Gate	Priority: 2
Provide sign(s) indicating accessible entries and facilities	\$100
Notes: Directional signage to indicate the location of accessible International Symbol of Accessibility is not provided.	e entry is not provided.
State: 1117B.5, 1117B.5.1.2, 1117B.5.8.1.2, 1127B.3	
Federal: 4.13.6, 4.3.16	
Provide or modify door kickplate	\$100
Notes: Doorstop is mounted on kickplate.	
State: 1133B.2.6	
Federal: -	
Replace or modify door threshold	\$300
Notes: Threshold is 1-1/2" (1/2" max) high.	
State: 1133B.2.4.1	
Federal: 4.13.8	
Replace or adjust door hardware	\$300
Notes: Thumblatch requires pinching.	
State: 1133B.2.5.2	
Federal: 4.13.9	
8 - 6 Door/Gate	Priority: 4
Adjust door closer	\$100
Notes: Operating effort is 10 lbs (5 lbs max).	
State: 1133B.2.5	
Federal: 4.13.11	

Floor 1	
8 - 7 Door/Gate	Priority: 2
rovide additional strike edge clearance	\$3,000
otes: Strike-edge clearance on swing-side is 5-1/2" (18" min).	
tate: 1133B.2.4.3	
ederal: 4.13.6	
B - 8 Door/Gate	Priority:4
rovide sign(s) indicating accessible entries and facilities	\$100
otes: Directional signage to indicate the location of accessible International Symbol of Accessibility is not provided.	entry is not provided.
tate: 1117B.5, 1117B.5.1.2, 1117B.5.8.1.2, 1127B.3	
ederal: 4.13.6, 4.3.16	
djust door closer	\$100
otes: Operating effort is 7 lbs (5 lbs max).	
tate: 1133B.2.5	
ederal: 4.13.11	
rovide additional strike edge clearance	\$3,000
otes: Strike-edge clearance on push-side is 6" (12" min).	
tate: 1133B.2.4.3	
ederal: 4.13.6	
eplace or adjust door hardware	\$300
otes: Doorknob requires grasping and twisting.	
tate: 1133B.2.5.2	
ederal: 4.13.9	
8 - 9 Door/Gate	Priority: 4
djust door closer	\$100
otes: Operating effort is 10 lbs (5 lbs max).	
tate: 1133B.2.5	
ederal: 4.13.11	
rovide or modify door kickplate	\$100
otes: Doorstop is mounted on kickplate.	
tate: 1133B.2.6	
ederal: -	
eplace or adjust door hardware	\$300
otes: Doorknob requires grasping and twisting.	
otes: Doorknob requires grasping and twisting. tate: 1133B.2.5.2	

Floor 1		
8 - 10	Door/Gate	Priority: 2
Adjust o	oor closer	\$100
Notes:	Operating effort is 19 lbs (5 lbs max). Door closer ha seconds min).	s a sweep time of 2 seconds (3
State:	1133B.2.5, 1133B.2.5.1	
Federal:	4.13.10, 4.13.11	
Provide	or modify door kickplate	\$100
Notes:	Doorstop is mounted on kickplate.	
State:	1133B.2.6	
Federal:	-	
Increase	or provide maneuvering or clear floor area	\$2,500
Notes:	Level space on swing-side is 44" (60" min).	
State:	1133B.2, 1133B.2.4.2, 1133B.7.5	
Federal:	4.13.6	
8 - 11	Door/Gate	Priority: 2
Adjust o	oor closer	\$100
Notes:	Operating effort is 13 lbs (5 lbs max). Door closer ha seconds min).	s a sweep time of 2 seconds (3
State:	1133B.2.5, 1133B.2.5.1	
Federal:	4.13.10, 4.13.11	
Provide	or modify door kickplate	\$100
Notes:	Doorstop is mounted on kickplate.	
State:	1133B.2.6	
Federal:	-	
Increase	or provide maneuvering or clear floor area	\$2,500
Notes:	Level space on swing-side is 44" (60" min).	
State:	1133B.2, 1133B.2.4.2, 1133B.7.5	
Federal:	4.13.6	
Increase	or provide maneuvering or clear floor area	\$2,500
Notes:	Level space on push-side is 46-1/2" (48" min).	
State:	1133B.2, 1133B.2.4.2, 1133B.7.5	
	4.13.6	

Floor 1		
8 - 12	Door/Gate	Priority: 2
Provide	sign(s) indicating accessible entries and facilities	\$100
Notes:	Directional signage to indicate the location of accessible International Symbol of Accessibility is not provided.	entry is not provided.
State: Federal:	1117B.5, 1117B.5.1.2, 1117B.5.8.1.2, 1127B.3 4.13.6, 4.3.16	
Enlarge	door opening	\$3,500
Notes:	Width of clear opening is 29" (32" min).	
State:	1133B.2.2, 1133B.2.3	
Federal:	4.13.5	
Adjust d	oor closer	\$100
Notes:	Operating effort is 7 lbs (5 lbs max).	
State:	1133B.2.5	
Federal:	4.13.11	
Provide	or modify door kickplate	\$100
Notes:	Doorstop is mounted on kickplate.	
State:	1133B.2.6	
Federal:	-	
Install o	r modify permanent room signs	\$250
Notes:	Braille is not provided.	
State:	-	
Federal:	1117B.5.7, 4.30.6	
Replace	or reposition dispensers or mirrors	\$250
Notes:	Clothing hook is 66-1/2" (48" max) above the finished flo	or.
State:	1117B.8	
Federal:	-	

Floor 1	
8 - 13 Door/Gate	Priority: 2
Adjust door closer	\$100
Notes: Operating effort is 8 lbs (5 lbs max).	
State: 1133B.2.5	
Federal: 4.13.11	
Provide additional strike edge clearance	\$3,000
Notes: Strike-edge clearance on push-side is 7" (12" min).	
State: 1133B.2.4.3	
Federal: 4.13.6	
Replace or adjust door hardware	\$300
Notes: Doorknob requires grasping and twisting.	
State: 1133B.2.5.2	
Federal: 4.13.9	
8 - 14 Door/Gate	Priority: 2
Adjust door closer	\$100
Notes: Operating effort is 7 lbs (5 lbs max).	
State: 1133B.2.5	
Federal: 4.13.11	
8 - 15 Door/Gate	Priority: 2
Adjust door closer	\$100
Notes: Operating effort is 7 lbs (5 lbs max).	
State: 1133B.2.5	
Federal: 4.13.11	

Floor 1	
8 - 16 Door/Gate	Priority: 2
Enlarge door opening	\$3,500
Notes: Width of clear opening is 29" (32" min).	
State: 1133B.2.2, 1133B.2.3	
Federal: 4.13.5	
Adjust door closer	\$100
Notes: Operating effort is 11 lbs (5 lbs max).	
State: 1133B.2.5	
Federal: 4.13.11	
Provide or modify door kickplate	\$100
Notes: Doorstop is mounted on kickplate.	
State: 1133B.2.6	
Federal: -	
Install or modify permanent room signs	\$250
Notes: Braille is not provided.	
State: -	
Federal: 1117B.5.7, 4.30.6	
8 - 17 Door/Gate	Priority: 2
Enlarge door opening	\$3,500
Notes: Width of clear opening is 29" (32" min).	
State: 1133B.2.2, 1133B.2.3	
Federal: 4.13.5	
Adjust door closer	\$100
Notes: Operating effort is 11 lbs (5 lbs max).	
State: 1133B.2.5	
Federal: 4.13.11	
Provide or modify door kickplate	\$100
Notes: Doorstop is mounted on kickplate.	
State: 1133B.2.6	
Federal: -	
Install or modify permanent room signs	\$250
Notes: Braille is not provided.	
State: -	

Floor 1		
8 - 18 Door/Gate	Priority: 2	
Enlarge door opening		\$3,500
Notes: Width of clear opening is 28" (32" min).		
State: 1133B.2.2, 1133B.2.3		
Federal: 4.13.5		
Adjust door closer		\$100
Notes: Operating effort is 11 lbs (5 lbs max).		
State: 1133B.2.5		
Federal: 4.13.11		
Install or modify permanent room signs		\$250
Notes: Braille is not provided.		
State: -		
Federal: 1117B.5.7, 4.30.6		
8 - 19 Door/Gate	Priority: 2	
Provide or modify door kickplate		\$100
Notes: Kickplate is not provided. Door is a fenced gate.		
State: 1133B.2.6		
Federal: -		
Replace or adjust door hardware		\$300
Notes: Doorknob requires grasping and twisting.		
State: 1133B.2.5.2		
Federal: 4.13.9		
8 - 20 Door/Gate	Priority: 2	
Provide or modify door kickplate		\$100
Notes: Kickplate is not provided. Door is a fenced gate.		
State: 1133B.2.6		
Federal: -		
Replace or adjust door hardware		\$300
Notes: Doorknob requires grasping and twisting.		
State: 1133B.2.5.2		
Federal: 4.13.9		

Floor 1	
8 - 21 Door/Gate	Priority: 2
Adjust door closer	\$100
Notes: Operating effort is 15 lbs (5 lbs max).	
State: 1133B.2.5	
Federal: 4.13.11	
Provide or modify door kickplate	\$100
Notes: Doorstop is mounted on kickplate.	
State: 1133B.2.6	
Federal: -	
Increase or provide maneuvering or clear floor area	\$2,500
Notes: Level space on swing-side is 44" (60" min).	
State: 1133B.2, 1133B.2.4.2, 1133B.7.5	
Federal: 4.13.6	
8 - 22 Door/Gate	Priority: 2
Adjust door closer	\$100
Notes: Operating effort is 13 lbs (5 lbs max).	
State: 1133B.2.5	
State: 1133B.2.5 Federal: 4.13.11	
	\$100
Federal: 4.13.11	\$100
Federal: 4.13.11 Provide or modify door kickplate	\$100
Federal: 4.13.11 Provide or modify door kickplate Notes: Doorstop is mounted on kickplate.	\$100
Federal: 4.13.11 Provide or modify door kickplate Notes: Doorstop is mounted on kickplate. State: 1133B.2.6	\$100 \$2,500
Federal: 4.13.11 Provide or modify door kickplate Notes: Doorstop is mounted on kickplate. State: 1133B.2.6 Federal: -	·
Federal: 4.13.11 Provide or modify door kickplate Notes: Doorstop is mounted on kickplate. State: 1133B.2.6 Federal: - Increase or provide maneuvering or clear floor area	·

Priority: 2	
	\$3,500
	\$100
	\$100
Priority: 2	
	\$3,500
	\$100
	\$100

Floor 1		
8 - 25 Door/Gate	Priority: 2	
Enlarge door opening	\$3	,500
Notes: Width of clear opening is 29" (32" min).		
State: 1133B.2.2, 1133B.2.3		
Federal: 4.13.5		
Adjust door closer	\$	100
Notes: Operating effort is 9 lbs (5 lbs max).		
State: 1133B.2.5		
Federal: 4.13.11		
Provide or modify door kickplate	\$	100
Notes: Doorstop is mounted on kickplate.		
State: 1133B.2.6		
Federal: -		
Install or modify permanent room signs	\$	250
Notes: Braille is not provided.		
State: -		
Federal: 1117B.5.7, 4.30.6		
8 - 26 Door/Gate	Priority: 2	
	A -	E 00
Enlarge door opening	\$3	,500
Enlarge door opening Notes: Width of clear opening is 29" (32" min).	\$3	,500
	\$3	,500
Notes: Width of clear opening is 29" (32" min).	\$3	,500
Notes: Width of clear opening is 29" (32" min). State: 1133B.2.2, 1133B.2.3		3100
Notes: Width of clear opening is 29" (32" min). State: 1133B.2.2, 1133B.2.3 Federal: 4.13.5		
Notes: Width of clear opening is 29" (32" min). State: 1133B.2.2, 1133B.2.3 Federal: 4.13.5 Adjust door closer		
Notes: Width of clear opening is 29" (32" min). State: 1133B.2.2, 1133B.2.3 Federal: 4.13.5 Adjust door closer Notes: Operating effort is 9 lbs (5 lbs max).		
Notes: Width of clear opening is 29" (32" min). State: 1133B.2.2, 1133B.2.3 Federal: 4.13.5 Adjust door closer Notes: Operating effort is 9 lbs (5 lbs max). State: 1133B.2.5	\$	
Notes: Width of clear opening is 29" (32" min). State: 1133B.2.2, 1133B.2.3 Federal: 4.13.5 Adjust door closer Notes: Operating effort is 9 lbs (5 lbs max). State: 1133B.2.5 Federal: 4.13.11	\$	3100
Notes: Width of clear opening is 29" (32" min). State: 1133B.2.2, 1133B.2.3 Federal: 4.13.5 Adjust door closer Notes: Operating effort is 9 lbs (5 lbs max). State: 1133B.2.5 Federal: 4.13.11 Provide or modify door kickplate	\$	3100
Notes: Width of clear opening is 29" (32" min). State: 1133B.2.2, 1133B.2.3 Federal: 4.13.5 Adjust door closer Notes: Operating effort is 9 lbs (5 lbs max). State: 1133B.2.5 Federal: 4.13.11 Provide or modify door kickplate Notes: Doorstop is mounted on kickplate.	\$	3100
Notes: Width of clear opening is 29" (32" min). State: 1133B.2.2, 1133B.2.3 Federal: 4.13.5 Adjust door closer Notes: Operating effort is 9 lbs (5 lbs max). State: 1133B.2.5 Federal: 4.13.11 Provide or modify door kickplate Notes: Doorstop is mounted on kickplate. State: 1133B.2.6	\$	3100
Notes: Width of clear opening is 29" (32" min). State: 1133B.2.2, 1133B.2.3 Federal: 4.13.5 Adjust door closer Notes: Operating effort is 9 lbs (5 lbs max). State: 1133B.2.5 Federal: 4.13.11 Provide or modify door kickplate Notes: Doorstop is mounted on kickplate. State: 1133B.2.6 Federal: -	\$	3100 3100
Notes: Width of clear opening is 29" (32" min). State: 1133B.2.2, 1133B.2.3 Federal: 4.13.5 Adjust door closer Notes: Operating effort is 9 lbs (5 lbs max). State: 1133B.2.5 Federal: 4.13.11 Provide or modify door kickplate Notes: Doorstop is mounted on kickplate. State: 1133B.2.6 Federal: - Install or modify permanent room signs	\$	3100 3100
Notes: Width of clear opening is 29" (32" min). State: 1133B.2.2, 1133B.2.3 Federal: 4.13.5 Adjust door closer Notes: Operating effort is 9 lbs (5 lbs max). State: 1133B.2.5 Federal: 4.13.11 Provide or modify door kickplate Notes: Doorstop is mounted on kickplate. State: 1133B.2.6 Federal: - Install or modify permanent room signs Notes: Braille is not provided.	\$	3100 3100

B-27 Door/Gate Priority: 2 Enlarge door opening \$3,500 Notes: Width of clear opening is 29" (32" min). State: 1133B.2.2, 1133B.2.3 Federal: 4.13.5 Adjust door closer \$100 Notes: Operating effort is 9 lbs (5 lbs max). State: 1133B.2.5 Federal: 4.13.11 Provide or modify door kickplate \$100 Notes: Doorstop is mounted on kickplate. State: 1133B.2.6
Notes: Width of clear opening is 29" (32" min). State: 1133B.2.2, 1133B.2.3 Federal: 4.13.5 Adjust door closer \$100 Notes: Operating effort is 9 lbs (5 lbs max). State: 1133B.2.5 Federal: 4.13.11 Provide or modify door kickplate \$100 Notes: Doorstop is mounted on kickplate.
State: 1133B.2.2, 1133B.2.3 Federal: 4.13.5 Adjust door closer \$100 Notes: Operating effort is 9 lbs (5 lbs max). State: 1133B.2.5 Federal: 4.13.11 Provide or modify door kickplate \$100 Notes: Doorstop is mounted on kickplate.
Federal: 4.13.5 Adjust door closer \$100 Notes: Operating effort is 9 lbs (5 lbs max). State: 1133B.2.5 Federal: 4.13.11 Provide or modify door kickplate \$100 Notes: Doorstop is mounted on kickplate.
Adjust door closer Notes: Operating effort is 9 lbs (5 lbs max). State: 1133B.2.5 Federal: 4.13.11 Provide or modify door kickplate \$100 Notes: Doorstop is mounted on kickplate.
Notes: Operating effort is 9 lbs (5 lbs max). State: 1133B.2.5 Federal: 4.13.11 Provide or modify door kickplate \$100 Notes: Doorstop is mounted on kickplate.
State: 1133B.2.5 Federal: 4.13.11 Provide or modify door kickplate \$100 Notes: Doorstop is mounted on kickplate.
Federal: 4.13.11 Provide or modify door kickplate \$100 Notes: Doorstop is mounted on kickplate.
Provide or modify door kickplate \$100 Notes: Doorstop is mounted on kickplate.
Notes: Doorstop is mounted on kickplate.
State: 1133B.2.6
Federal: -
Install or modify permanent room signs \$250
Notes: Braille is not provided.
State: -
Federal: 1117B.5.7, 4.30.6
8 - 28 Door/Gate Priority: 2
Enlarge door opening \$3,500
Notes: Width of clear opening is 29" (32" min).
State: 1133B.2.2, 1133B.2.3
Federal: 4.13.5
Adjust door closer \$100
Notes: Operating effort is 9 lbs (5 lbs max).
State: 1133B.2.5
Federal: 4.13.11
Provide or modify door kickplate \$100
Notes: Doorstop is mounted on kickplate.
State: 1133B.2.6
Federal: -
Federal: -
Federal: - Install or modify permanent room signs \$250

Floor 1		
8 - 29	Door/Gate	Priority: 2
Adjust	loor closer	\$100
Notes:	Operating effort is 7 lbs (5 lbs max).	
State:	1133B.2.5	
Federal:	4.13.11	
Increase	e or provide maneuvering or clear floor area	\$2,500
Notes:	Level space on swing-side is 48" (60" min).	
State:	1133B.2, 1133B.2.4.2, 1133B.7.5	
Federal:	4.13.6	
Replace	or adjust door hardware	\$300
Notes:	Doorknob requires grasping and twisting.	
State:	1133B.2.5.2	
Federal:	4.13.9	
8 - 30	Door/Gate	Priority: 2
Provide	sign(s) indicating accessible entries and facilities	\$100
Notes:	Directional signage to indicate the location of accessi International Symbol of Accessibility is not provided.	ble entry is not provided.
State:	1117B.5, 1117B.5.1.2, 1117B.5.8.1.2, 1127B.3	
Federal:	4.13.6, 4.3.16	
Enlarge	door opening	\$3,500
Notes:	Width of clear opening is 28-1/2" (32" min).	
State:	1133B.2.2, 1133B.2.3	
Federal:	4.13.5	
Adjust o	loor closer	\$100
Notes:	Operating effort is 9 lbs (5 lbs max).	
State:	1133B.2.5	
Federal:	4.13.11	
Provide	or modify door kickplate	\$100
Notes:	Doorstop is mounted on kickplate.	
State:	1133B.2.6	
Federal:	-	
Install o	r modify permanent room signs	\$250
Notes:	Braille is not provided.	
State:	-	
	1117B.5.7, 4.30.6	

Floor 1		
8 - 31	Door/Gate	Priority: 2
Enlarge	door opening	\$3,500
Notes:	Width of clear opening is 28" (32" min).	
State:	1133B.2.2, 1133B.2.3	
Federal:	4.13.5	
Adjust o	loor closer	\$100
Notes:	Operating effort is 13 lbs (5 lbs max).	
State:	1133B.2.5	
Federal:	4.13.11	
Install o	r modify permanent room signs	\$250
Notes:	Braille is not provided.	
State:	-	
Federal:	1117B.5.7, 4.30.6	
8 - 32	Door/Gate	Priority: 4
Replace	or adjust door hardware	\$300
Notes:	Doorknob requires grasping and twisting.	
State:	1133B.2.5.2	
Federal:	4.13.9	
Adjust o	loor closer	\$100
Notes:	Operating effort is 11 lbs (5 lbs max).	
State:	1133B.2.5	
Federal:	4.13.11	
Provide	or modify door kickplate	\$100
Notes:	Doorstop is mounted on kickplate.	
State:	1133B.2.6	
Federal:	-	
Provide	additional strike edge clearance	\$75
Notes:	Strike-edge clearance on push-side is 4" (12" min). clearance. Relocate bookshelf.	Bookshelf obstructs strike-edge
State:	1133B.2.4.3	
Federal:	4.13.6	
Install o	r modify permanent room signs	\$250
Notes:	Braille is not provided.	
State:	-	
	1117B.5.7, 4.30.6	

8 - 33 Door/Gate Priority: 4 Enlarge door opening	
Enlarge door opening	
	\$3,500
Notes: Height of clear opening is 78-3/4" (80" min).	
State: 1008.11, 1133B.2.2	
Federal: 4.4.2	
8 - 34 Door/Gate Priority: 4	
Replace or adjust door hardware	\$300
Notes: Doorknob requires grasping and twisting.	
State: 1133B.2.5.2	
Federal: 4.13.9	
Adjust door closer	\$100
Notes: Operating effort is 10 lbs (5 lbs max).	
State: 1133B.2.5	
Federal: 4.13.11	
Install or modify permanent room signs	\$250
Notes: Braille is not provided.	
State: -	
<u>Federal</u> : 1117B.5.7, 4.30.6	
8 - 35 Door/Gate Priority: 4	
Replace or adjust door hardware	\$300
Notes: Doorknob requires grasping and twisting.	
State: 1133B.2.5.2	
Federal: 4.13.9	
Provide additional strike edge clearance	\$3,000
Notes: Strike-edge clearance on push-side is 3" (12" min).	
State: 1133B.2.4.3	
Federal: 4.13.6	
Enlarge door opening	\$3,500
Notes: Height of clear opening is 79-1/4" (80" min).	
State: 1008.11, 1133B.2.2	
Federal: 4.4.2	

Floor 1	
8 - 36 Door/Gate	Priority: 4
Replace or adjust door hardware	\$300
Notes: Doorknob requires grasping and twisting.	
State: 1133B.2.5.2	
Federal: 4.13.9	
Provide or modify door kickplate	\$100
Notes: Kickplate is 8" high (10" min).	
State: 1133B.2.6	
Federal: -	
Provide additional strike edge clearance	\$75
Notes: Strike-edge clearance on push-side is 7" (12" min). Desl clearance. Relocate desk.	k obstructs strike-edge
State: 1133B.2.4.3	
Federal: 4.13.6	
10 - 1 Drinking Fountain	Priority: 3
Replace or reposition drinking fountain	\$3,500
Notes: "Hi-lo" fountain is not provided. Bubbler height is 44" (36	s" max).
State: 1115B.4.6 #1, 1115B.4.6 #4	
Federal: 4.1.6, 4.15.2	
Replace or adjust water controls	\$500
Notes: Control requires grasping and twisting.	
State: 1115B.4.6 #4	
Federal: 4.15.4	
10 - 3 Drinking Fountain	Priority: 3
Replace or reposition drinking fountain	\$3,500
Notes: "Hi-lo" fountain is not provided. Bubbler height is 38" (36)" max).
State: 1115B.4.6 #1, 1115B.4.6 #4	
Federal: 4.1.6, 4.15.2	

10 - 6 Drinking Fountain Priority: 4 Replace or reposition drinking fountain	
- · · · · · · · · · · · · · · · · · · ·	
Notes : Heightie OC 4/48 (OZNesia) William formation is not associated	\$3,500
Notes: Height is 26-1/4" (27"min). "Hi-lo" fountain is not provided.	
State: 1115B.4.6 #1, 1115B.4.6 #2	
Federal: 4.1.6, 4.15.5	
Replace or adjust water controls	\$500
Notes: Operating effort is 8 lbs (5 lbs max).	
State: 1115B.4.6 #4	
Federal: 4.15.4	
Adjust water stream	\$100
Notes: Bubbler directs water flow in a stream that is 2" (4"min) high.	
State: 1115B.4.6 #5	
Federal: 4.15.3	
10 - 7 Drinking Fountain Priority: 3	
Replace or reposition drinking fountain	\$3,500
Notes: Bubbler height is 37-1/2" (36" max). "Hi-lo" fountain is not provided.	
State: 1115B.4.6 #1, 1115B.4.6 #4	
Federal: 4.1.6, 4.15.2	
16 - 1 Transaction Counter Priority: 2	
Provide an accessible counter	\$4,000
Notes: Transaction counter is 36-1/2" (28" to 34" max) above the finished floor.	
State: 1122B.5	
Federal: 4.32.4	
18 - 1 Room Priority: 4	
Adjust shelving, storage, or work space	\$1,000
Notes: Knee space is 16" (19" min) deep.	
State: 1122B.3	
Federal: 4.32.3	
18 - 2 Room Priority: 4	
Adjust shelving, storage, or work space	\$1,000
Notes: Knee space is 16-1/2" (19" min) deep.	
State: 1122B.3	
Federal: 4.32.3	

18 - 3	Room	Priority: 4	
	ion controls and outlets		\$250
Notes:	Light switch is 62" (36" to 48") above the finished floor.		· · · · · ·
State:	1117B.6 #5.5.2		
Federal:	4.27.3		
Reposit	ion controls and outlets		\$250
Notes:	Electrical outlet is 12" (15" min) above the finished floor.		
State:	117B.6 #5.5.2		
Federal:	4.27.3		
18 - 4	Room	Priority: 4	
Reposit	ion controls and outlets		\$250
Notes:	Light switch is 54" (36" to 48") above the finished floor.		
State:	1117B.6 #5.5.2		
Federal:	4.27.3		
18 - 5	Room	Priority: 4	
Reposit	ion controls and outlets		\$250
Notes:	Light switch is 54" (36" to 48") above the finished floor.		
State:	1117B.6 #5.5.2		
Federal:	4.27.3		
18 - 6	Room	Priority: 4	
Reposit	ion controls and outlets		\$250
Notes:	Fire alarm activation device is mounted 63" (48" req) ab	ove the finished floor.	
State:	907.3.2		
Federal:	-		

19 - 1	Multiple User Restroom Price	ority: 2
Install s	ign	\$250
Notes:	California required signage is not provided on the door. Interr Accessibility is not provided.	national Symbol of
State: Federal:	1115B.6, 1117B.5.1 #1, 1117B.5.5 #3, 1117B.5.8.1.2 4.30.4	
Install s		\$250
	Federal required signage is not provided on the latch side of	<u> </u>
State:	1115B.6, 1117B.5.1 #1	
Federal:	·	
	or reposition dispensers or mirrors	\$200
Notes:	Mirror is mounted so bottom of reflecting surface is 44" (40" r floor.	max) above the finished
State:	1115B.8.1	
Federal:	4.19.6	
Replace	or reposition dispensers or mirrors	\$500
Notes:	Towel dispenser is 44" (40" max) and soap dispenser is 42" (finished floor.	40" max) above the
State:	1115B.8.3	
Federal:	4.23.7	
Modify I	avatory/counter clearances	\$1,500
Notes:	Clear space beneath the lavatory sink is 28-3/4" (29" min) high	jh.
State:	1115B.4.3 #2	
Federal:	4.19.2	
Replace	or adjust water controls	\$500
Notes:	Control requires grasping and twisting.	
State:	1115B.8.3	
Federal:	4.19.5, 4.27.4	
Insulate	water lines	\$100
Notes:	Hot water and drain pipes are not insulated.	
State:	1115B.4.3 #4	
Federal:	4.19.4	
Provide	or replace stall door hardware	\$100
Notes:	Stall door does not have U-shaped handle on the back. Stall	door is not self-closing
	1115B.3.1 #4.5	-
State:	11100.3.1 #4.0	

Floor 1		
19 - 1	Multiple User Restroom	Priority: 2
Modify s	tall partitions and doors	\$800
Notes:	Door width is 33" (34" min) for side-entry stall.	
State:	1115B.3.1 #4.4	
Federal:	-	
Modify s	tall partitions and doors	\$500
Notes:	Clear space from the side of the toilet to the fixture is 20-1	1/2" (32" min).
State:	1115B.4.1 #1	
Federal:	4.17.3	
Modify s	tall partitions and doors	\$500
Notes:	Stall width is 45" (60" min).	
State:	-	
Federal:	4.17.3	
Replace	toilet or adjust toilet seat height	\$200
Notes:	Toilet seat height is 16" (17" to 19" max).	
State:	1115B.4.1 #4	
Federal:	4.16.3	
Replace	or reposition dispensers or mirrors	\$100
Notes:	Seat cover dispenser is 56" (40" max) above the finished	floor.
State:	1115B.8.3	
Federal:	4.23.7	
Replace	or modify grab bars	\$700
Notes:	Rear grab bar is 32" (36" min) long. Side grab bar is posit located 48" (54" min) from the back wall.	ioned so the front end is
State:	1115B.4.1 #3.1, 1115B.4.1 #3.2	
Federal:	4.17.6	

Floor 1		
19 - 2	Multiple User Restroom	Priority: 2
Install s	ign	\$250
Notes:	California required signage is not provided on the door. I Accessibility is not provided.	nternational Symbol of
State:	1115B.6, 1117B.5.1 #1, 1117B.5.5 #3, 1117B.5.8.1.2	
Federal:	4.30.4	
Install s	ign	\$250
Notes:	Federal required signage is not provided on the latch sid	e of the door.
State:	1115B.6, 1117B.5.1 #1	
Federal:	4.30.4	
Replace	or reposition dispensers or mirrors	\$500
Notes:	Towel dispenser is 46" (40" max) and soap dispenser is finished floor.	43" (40" max) above the
State:	1115B.8.3	
Federal:	4.23.7	
Replace	or adjust water controls	\$500
Notes:	Control requires grasping and twisting.	
State:	1115B.8.3	
Federal:	4.19.5, 4.27.4	
Insulate	water lines	\$100
Notes:	Hot water and drain pipes are not insulated.	
State:	1115B.4.3 #4	
Federal:	4.19.4	
Provide	or replace stall door hardware	\$100
Notes:	Stall door does not have U-shaped handle on the back.	
State:	1115B.3.1 #4.5	
Federal:	4.13.9	
Modify s	tall partitions and doors	\$800
Notes:	Door width is 33-1/2" (34" min) for side-entry stall.	
State:	1115B.3.1 #4.4	
Federal:	-	
Modify s	tall partitions and doors	\$500
Notes:	Clear space from the side of the toilet to the fixture is 20-	-1/2" (32" min).
State:	1115B.4.1 #1	
Federal:	4.17.3	

Floor 1		
19 - 2	Multiple User Restroom	Priority: 2
Modify s	stall partitions and doors	\$500
Notes:	Stall width is 46" (60" min).	
State:	-	
Federal:	4.17.3	
Replace	toilet or adjust toilet seat height	\$200
Notes:	Toilet seat height is 15-1/2" (17" to 19" max).	
State:	1115B.4.1 #4	
Federal:	4.16.3	
Replace	or modify grab bars	\$700
Notes:	Rear grab bar is 32" (36" min) long. Side grab be located 48" (54" min) from the back wall.	par is positioned so the front end is
State:	1115B.4.1 #3.1, 1115B.4.1 #3.2	
Federal:	4.17.6	
Replace	or reposition urinal	\$3,500
Notes:	Flush control is 55-1/2" (44" max) above the fin above the finished floor.	ished floor. Urinal is 25" (17" max)
State:	1115B.4.2 #1, 1115B.4.2 #2	
Federal:	4.18.2	
	or reposition urinal	\$100
Notes:	Urinal shield is 28-1/2" (30" min) apart.	
State:	-	
Federal:		
19 - 3	Multiple User Restroom	Priority: 2
Install s	<u> </u>	\$250
Notes:	Federal required signage is not provided on the Symbol of Accessibility is not provided.	e latch side of the door. International
State:	1115B.6, 1117B.5.1 #1, 1117B.5.5 #3, 1117B.5	5.8.1.2
Federal:	4.30.4	
Provide	or replace stall door hardware	\$100
Notes:	Stall door does not have U-shaped handle on the	he front.
State:	1115B.3.1 #4.5	
Federal:	4.13.9	
Replace	or reposition fixtures	\$1,000
Notes:	Clear space from the wall to the centerline of the	ne toilet is 19-1/2" (18" req).
State:	1115B.7.1.3	
Federal:	Δ 17 3	

Floor 1		
19 - 4	Multiple User Restroom	Priority: 2
Install s	gn	\$250
Notes:	Federal required signage is not provided on the latch signature of Accessibility is not provided.	de of the door. International
State:	1115B.6, 1117B.5.1 #1, 1117B.5.5 #3, 1117B.5.8.1.2	
Federal:	4.30.4	
Provide	or replace stall door hardware	\$100
Notes:	Stall door does not have U-shaped handle on the front.	
State:	1115B.3.1 #4.5	
Federal:	4.13.9	
Replace	or reposition fixtures	\$1,000
Notes:	Clear space from the wall to the centerline of the toilet is	s 20" (18" req).
State:	1115B.7.1.3	
Federal:	4.17.3	
Increase	or provide maneuvering or clear floor area	\$2,500
Notes:	Turning area is 58" (60" min) in diameter.	
State:	1115B.3.1 #1	
Federal:	4.23.3	
Modify I	avatory/counter clearances	\$1,500
Notes:	Height of the counter is 34-1/2" (34" max) above the finish	shed floor.
State:	1115B.4.3 #2	
Federal:	4.19.2	

Floor 1		
19 - 5	Multiple User Restroom	Priority: 2
Install si	ign	\$250
Notes:	California required signage is not provided on the Accessibility is not provided.	door. International Symbol of
State: Federal:	1115B.6, 1117B.5.1 #1, 1117B.5.5 #3, 1117B.5.8 4.30.4	5.1.2
nstall si	ign	\$250
Notes:	Federal required signage is not provided on the la	atch side of the door.
State:	1115B.6, 1117B.5.1 #1	
Federal:	4.30.4	
Replace	or reposition dispensers or mirrors	\$500
Notes:	Towel dispenser is 59" (40" max) and soap dispension finished floor.	nser is 41" (40" max) above the
State:	1115B.8.3	
Federal:	4.23.7	
Replace	or adjust water controls	\$500
Notes:	Control requires grasping and twisting.	
State:	1115B.8.3	
Federal:	4.19.5, 4.27.4	
Insulate	water lines	\$100
Notes:	Hot water and drain pipes are not insulated.	
State:	1115B.4.3 #4	
Federal:	4.19.4	
Provide	or replace stall door hardware	\$100
Notes:	Stall door does not have U-shaped handle on the	back.
State:	1115B.3.1 #4.5	
Federal:	4.13.9	
Modify s	stall partitions and doors	\$500
Notes:	Stall width is 46" (60" min).	
State:	-	
Federal:	4.17.3	
Replace	or modify grab bars	\$700
Notes:	Rear grab bar is 32" (36" min) long. Side grab bar toilet. Side grab bar is positioned so the front end back wall.	,
State:	1115B.4.1 #3.1, 1115B.4.1 #3.2	
Federal:	4.17.6	

Floor 1			
19 - 5	Multiple User Restroom	Priority: 2	
Modify	avatory/counter clearances		\$1,500
Notes:	Clear space beneath the lavatory sink is 2	8-3/4" (29" min) high.	
State:	1115B.4.3 #2		
Federal:	4.19.2		

19 - 6	Multiple User Restroom	Priority: 2
Install si	-	\$250
Notes:	California required signage is not provided on Accessibility is not provided.	the door. International Symbol of
State: Federal:	1115B.6, 1117B.5.1 #1, 1117B.5.5 #3, 1117B 4.30.4	.5.8.1.2
nstall si	gn	\$250
Notes:	Federal required signage is not provided on th	ne latch side of the door.
State:	1115B.6, 1117B.5.1 #1	
Federal:	4.30.4	
Replace	or reposition dispensers or mirrors	\$500
Notes:	Towel dispenser is 59-1/2" (40" max) and soal the finished floor.	p dispenser is 41" (40" max) above
State:	1115B.8.3	
Federal:	4.23.7	
Insulate	water lines	\$100
Notes:	Hot water and drain pipes are not insulated.	
State:	1115B.4.3 #4	
Federal:	4.19.4	
Provide	or replace stall door hardware	\$100
Notes:	Stall door does not have U-shaped handle on	the back. Stall door is not self-closing
State:	1115B.3.1 #4.5	
Federal:	4.13.9	
Modify s	tall partitions and doors	\$500
Notes:	Stall width is 46" (60" min).	
State:	-	
Federal:	4.17.3	
Replace	or modify grab bars	\$700
Notes:	Rear grab bar is 32" (36" min) long. Side grab toilet. Side grab bar is positioned so the front oback wall.	
State:	1115B.4.1 #3.1, 1115B.4.1 #3.2	
Federal:	·	
Replace	or adjust water controls	\$500
Notes:	Control requires grasping and twisting.	
State:	1115B.8.3	
	4.19.5, 4.27.4	

Floor 1		
19 - 6	Multiple User Restroom Pri	iority:2
Replace	or reposition urinal	\$3,500
Notes:	Urinal is 24-1/2" (17" max) above the finished floor. Flush comax) above the finished floor.	ontrol is 50-3/4" (44"
State:	1115B.4.2 #1, 1115B.4.2 #2	
Federal:	4.18.2	
Replace	or reposition urinal	\$100
Notes:	Urinal shield is 28" (30" min) apart.	
State:	-	
Federal:	4.18.3	
Replace	or reposition fixtures	\$1,000
Notes:	Clear space from the wall to the centerline of the toilet is 17-	-3/4" (18" req).
State:	1115B.7.1.3	
Federal:	4.17.3	
Modify s	tall partitions and doors	\$500
Notes:	Clear space from the edge of the toilet to the fixture is 21" (3	32" min).
State:	1115B.4.1 #1	
Federal:	4.17.3	
Replace	toilet or adjust toilet seat height	\$200
Notes:	Toilet seat height is 15-1/2" (17" to 19" max) above the finisl	hed floor.
State:	1115B.4.1 #4	
Federal:	4.16.3	
Reposit	on toilet flush controls	\$750
Notes:	Flush control is not located on the wide side.	
State:	1115B.4.1 #5	
Federal:	4.16.5	

Floor 1		
19 - 7	Multiple User Restroom	Priority: 4
Install s	-	\$250
Notes:	Federal required signage is not provided on the latch signage	de of the door.
State:	1115B.6, 1117B.5.1 #1	
Federal:	4.30.4	
Install s	gn	\$250
Notes:	California required signage is not provided on the door. Accessibility is not provided.	International Symbol of
State:	1115B.6, 1117B.5.1 #1, 1117B.5.5 #3, 1117B.5.8.1.2	
Federal:	4.30.4	
Replace	or reposition dispensers or mirrors	\$500
Notes:	In the children's restroom, towel dispenser is 40" (32" m 36" (32" max) above the finished floor.	nax) and soap dispenser is
State:	1115B.8.3	
Federal:	4.23.7	
Modify I	avatory/counter clearances	\$1,500
Notes:	Height of the sink counter is 26-1/2" (24" max).	
State:	1115B.4.3 #2	
Federal:	4.19.2	
Replace	or adjust water controls	\$500
Notes:	Faucet control requires grasping and twisting.	
State:	1115B.8.3	
Federal:	4.19.5, 4.27.4	
Insulate	water lines	\$100
Notes:	Hot water and drain pipes are not insulated.	
State:	1115B.4.3 #4	
Federal:	4.19.4	
Provide	or replace stall door hardware	\$100
Notes:	U-shaped handle is not provided on the back of stall do	or.
State:	1115B.3.1 #4.5	
Federal:	4.13.9	
Modify s	tall partitions and doors	\$800
Notes:	Door width is 24" (32" min).	
State:	1115B.3.1 #4.4	
Federal:		

Floor 1	
19 - 7 Multiple User Restroom	Priority: 4
Replace or reposition fixtures	\$1,000
Notes: Space from the wall to the centerline of the toilet is	16" (12" req).
State: 1115B.7.1.3	
Federal: 4.17.3	
Modify stall partitions and doors	\$500
Notes: Space from the edge of the toilet to the other fixture	e is 8" (32" min).
State: 1115B.4.1 #1	
Federal: 4.17.3	
Modify stall partitions and doors	\$500
Notes: Space in front of the toilet is 32" (48" min).	
State: 1115B.3.1 #4.1	
Federal: 4.17.3	
Modify stall partitions and doors	\$500
Notes: Stall width is 32" (60" min).	
State: -	
Federal: 4.17.3	
Reposition toilet flush controls	\$750
Notes: Flush control is not located on the wide side.	
State: 1115B.4.1 #5	
Federal: 4.16.5	
Replace or modify grab bars	\$700
Notes: Grab bars are not provided.	
State: 1115B.4.1 #3, 1115B.4.1 #3.1, 1115B.4.1 #3.2, 11115B.7.2 #5, 1115B.7.3	15B.7.1, 1115B.7.2 #4,
Federal: 4.17.6	

Floor 1		
22 - 1	Bathing Facility	Priority: 2
Replace	or adjust water controls	\$500
Notes:	Showerhead unit is 70" (48" max) above the finished floo	·.
State:	1115B.2.1.3.2, 1115B.6.2.4.2	
Federal:	4.21.6	
Increase	or provide maneuvering or clear floor area	\$2,500
Notes:	33" (48" min) x 60" clear floor space is not provided.	
State:	1115B.4.4	
Federal:	4.20.2	
Provide	an accessible bathtub	\$750
Notes:	Accessible seat is not provided in the shower area.	
State:	1115B.4.5 #2, 1115B.4.5 #6	
Federal:	4.20.7, 4.26.3	
Replace	or modify grab bars	\$700
Notes:	Grab bars are not provided.	
State:	1115B.4.4.8 #2, 1115B.7, 115B.4.4.7	
Federal:	4.20.4, 4.21.2, 4.21.4, 4.26.2, 4.26.3, 4.26.3 #5	
Provide	an accessible shower	\$4,500
Notes:	Compartment is less than 30" x 60". Hinged door opens i	nwards (outwards).
State:	1115B.2 #3, 1115B.4.4	
Federal:	4.21.2	
Replace	or reposition dispensers or mirrors	\$1,000
Notes:	Floor surface is not slip-resistant.	
State:	1115B.3.1 #6	
Federal:	<u>-</u>	
Replace	or reposition dispensers or mirrors	\$500
Notes:	Control and soap dish are mounted 52-1/2" (40" max) about	ove the finished floor.
State:	1115B.4.4.9	
Federal:		

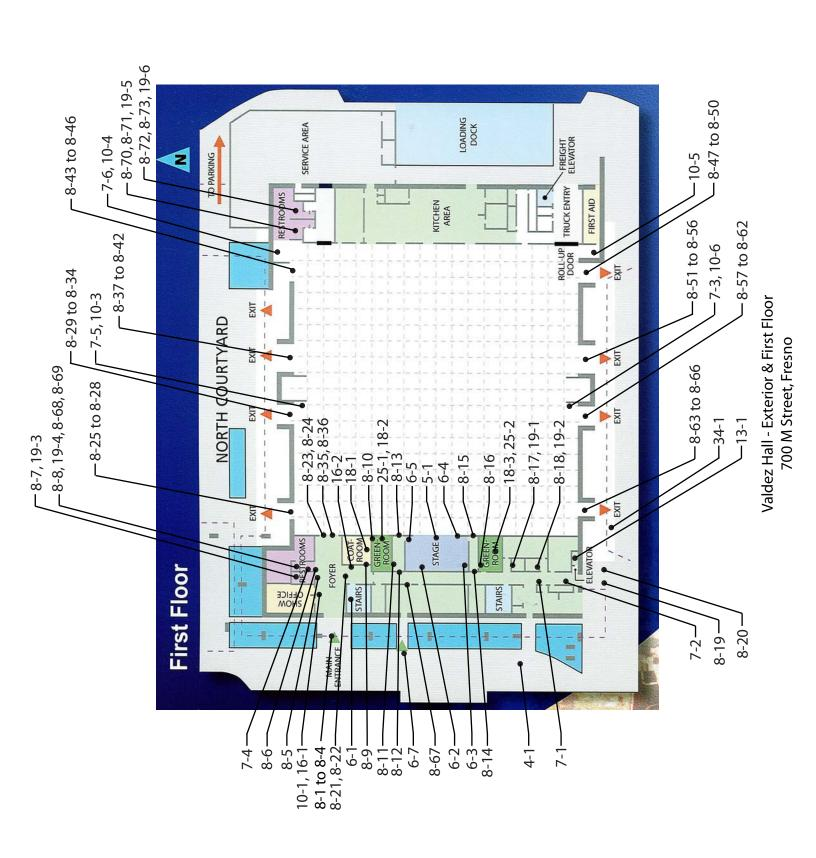
Floor 1		
22 - 2	Bathing Facility	Priority: 2
Replace	or adjust water controls	\$500
Notes:	Showerhead unit is 69-1/2" (48" max) above the finished	floor.
State:	1115B.2.1.3.2, 1115B.6.2.4.2	
Federal:	4.21.6	
Increase	or provide maneuvering or clear floor area	\$2,500
Notes:	33" (48" min) x 60" clear floor space is not provided.	
State:	1115B.4.4	
Federal:	4.20.2	
Provide	an accessible bathtub	\$750
Notes:	Accessible seat is not provided in the shower area.	
State:	1115B.4.5 #2, 1115B.4.5 #6	
Federal:	4.20.7, 4.26.3	
Replace	or modify grab bars	\$750
Notes:	Grab bars are not provided.	
State:	1115B.4.4.8 #2, 1115B.7, 115B.4.4.7	
Federal:	4.20.4, 4.21.2, 4.21.4, 4.26.2, 4.26.3, 4.26.3 #5	
Provide	an accessible shower	\$4,500
Notes:	Compartment is less than 30" x 60". Hinged door opens in	nwards (outwards).
State:	1115B.2 #3, 1115B.4.4	
Federal:	4.21.2	
Replace	or reposition dispensers or mirrors	\$1,000
Notes:	Floor surface is not slip-resistant.	
State:	1115B.3.1 #6	
Federal:	-	
Replace	or reposition dispensers or mirrors	\$500
Notes:	Control and soap dish are mounted 52-1/2" (40" max) about	ove the finished floor.
State:	1115B.4.4.9	
Federal:	<u>-</u>	

Floor 1		
23 - 1 Locker Room	Priority: 2	
Provide accessible seating		\$250
Notes: Fixed bench is 17-1/2" (24" min) x 48".		
State: 1117B.8		
Federal: 4.37.3		
Provide accessible lockers		\$500
Notes: Accessible locker hardware requires pinching.		
State: -		
Federal: -		
23 - 2 Locker Room	Priority: 2	
Provide accessible seating		\$250
Notes: Fixed bench is 17-1/2" (24" min) x 48".		
State: 1117B.8		
Federal: 4.37.3		
Provide accessible lockers		\$500
Notes: Accessible locker hardware requires pinching.		
State: -		
Federal: -		
24 - 1 Library	Priority: 4	
Widen aisles		\$1,000
Notes: Main aisles are 40" (44" min) wide.		
State: 1106B.4 #2		
Federal: 8.5		
Adjust shelving, storage, or work space		\$1,000
Notes: Bookshelf height is 84" (54" max).		
State: 1106B.4 #3		
Federal: 8.4		

Floor 1		
25 - 2	Kitchen Priority:	4
Modify la	avatory/counter clearances	\$3,500
Notes:	Sink is 7" (6-1/2" max) deep.	
State:	1115B.4.7 #1	
Federal:	4.24.4	
Insulate	water lines	\$100
Notes:	Hot water and drain pipes are not insulated.	
State:	1115B.4.7 #1	
Federal:	4.24.6	
Provide	an accessible counter	\$4,000
Notes:	Countertop and sink are 36-1/2" (34" max) above the finished floo	or.
State:	-	
Federal:	1115B.4.7 #1	
25 - 3	Kitchen Priority:	4
Modify la	avatory/counter clearances	\$3,500
Notes:	Sink is 7" (6-1/2" max) deep.	
State:	1115B.4.7 #1	
Federal:	4.24.4	
Insulate	water lines	\$100
Notes:	Hot water and drain pipes are not insulated.	
State:	1115B.4.7 #1	
Federal:	4.24.6	
Provide	an accessible counter	\$4,000
Notes:	Countertop and sink are located 24-1/2" (24" max) above the finish of countertop is 24" (30" min). Base cabinets directly under the single surface counter areas are not designed to provide clearance for a	nk and work
State:	1115B.4.7 #1	
Federal:	1115B.4.7 #1	

Ted C. Willis Community Center (TWC)

25 - 4	Kitchen	Priority: 4	
Modify I	avatory/counter clearances	·	\$3,500
Notes:	Sink is 7" (6-1/2" max) deep.		· ·
State:	1115B.4.7 #1		
Federal:	4.24.4		
Insulate	water lines		\$100
Notes:	Hot water and drain pipes are not insulated.		
State:	1115B.4.7 #1		
Federal:	4.24.6		
Provide	an accessible counter		\$4,000
Notes:	Countertop and sink are 36-3/4" (34" max) above t	he finished floor.	
State:	-		
Federal:	1115B.4.7 #1		
25 - 5	Kitchen	Priority: 4	
Modify I	avatory/counter clearances		\$3,500
Notes:	Sink is 7" (6-1/2" max) deep.		
State:	1115B.4.7 #1		
Federal:	4.24.4		
Insulate	water lines		\$100
Notes:	Hot water and drain pipes are not insulated.		
State:	1115B.4.7 #1		
Federal:	4.24.6		
Provide	an accessible counter		\$4,000
Notes:	Length of countertop provided for kitchen sink and Base cabinets directly under the sink and work sur designed to provide clearance for a wheelchair.	,	,
State:	1115B.4.7 #1		
Federal:	-		
30 - 1	Grandstand/Bleacher (interior or exterior)	Priority: C	
Provide	accessible seating		\$250
Notes:	Designated accessible seating is not provided.		
State:	1104B.3.4.1, 1104B.3.5, 1104B.3.6, 1104B.3.8		
Federal:	4.1.3(19)(a), 4.33.3		
30 - 2	Grandstand/Bleacher (interior or exterior)	Priority: C	
Provide	accessible seating		\$250
	Designated accessible seating is not provided.		
Notes:	2 co.g. atou accessions coating to not provide at		
Notes: State:	1104B.3.4.1, 1104B.3.5, 1104B.3.6, 1104B.3.8		
State:			



Exterio	r	
4 - 1	Walk	Priority: 4
Regrade	surface	\$1,800
Notes:	Cross slope in front of the door labeled	"700" is 5% (2% max).
State:	1133B.7.1.3	
Federal:	4.3.7	
6 - 7	Stairway	Priority: 1
Install o	r modify handrails	\$2,400
Notes:	Handrails are not provided. There are 3	risers.
State:	1133B.4.1.1, 1133B.4.2.1, 1133B.4.2.2, 1133B.4.2.6, 1133B.5.5.1	1133B.4.2.3, 1133B.4.2.4, 1133B.4.2.5,
Federal:	4.26.2, 4.26.4, 4.9.4, 4.9.4 #2, 4.9.4 #3,	4.9.4 #5, 4.9.4 #6, 4.9.4 #7
34 - 1	Fixed Bench	Priority: 4
Provide	accessible fixed bench	\$900
Notes:	Armrests are not provided.	
State:	-	
Federal:	-	

	()	
Floor	1	
5 - 1	Ramp	Priority: 2
Regrad	e or replace ramp	\$50,000
Notes:	Stairs are the only way to access the stag	e. Provide an accessible ramp.
State:	1133B.5.2, 1133B.5.3, 1133B.5.3.1, 1133	B.5.8
Federal	: 4.8.2, 4.8.3, 4.8.6, 4.8.8	
6 - 1	Stairway	Priority: 4
Install	or modify handrails	\$10,000
Notes:	Handrail top surface is mounted 33-1/2" (3 There are 22 risers.	34" to 38" max) above the stair nosing.
State:	1133B.4.2.1	
Federal	: 4.9.4 #5	
6 - 2	Stairway	Priority: 2
Install	or modify handrails	\$2,000
Notes:	Handrails with continuous gripping surfact at the top and bottom of the stair run are mounted 32" (34" to 38") above stair nosit wall.	·
State:	1133B.4.1.1, 1133B.4.2.1, 1133B.4.2.2, 1	133B.4.2.5
Federal	: 4.9.4, 4.9.4 #2, 4.9.4 #3, 4.9.4 #5	
6 - 3	Stairway	Priority: 2
Install	or modify handrails	\$2,000
Notes:	at the top and bottom of the stair run are a 35" (34" to 38") above stair nosing. Handr	ce is only provided on one side. Extensions not provided. Handrail top surface is 33" to rails are 2-1/2" (1-1/2" req) from wall.
State:	1133B.4.2.1	
Federal	: 4.9.4 #5	
6 - 4	Stairway	Priority: 2
Install o	or modify handrails	\$1,950
Notes:	Handrails with continuous gripping surfact at the top and bottom of the stair run are	ce is only provided on one side. Extensions not provided. There are 6 risers.
State:	1133B.4.1.1, 1133B.4.2.2	
Federal	: 4.9.4, 4.9.4 #2	
6 - 5	Stairway	Priority: 2
Install	or modify handrails	\$1,950
Notes:	Handrails with continuous gripping surfact at the top and bottom of the stair run are	ce is only provided on one side. Extensions not provided. There are 6 risers.
State:	1133B.4.1.1, 1133B.4.2.2	
Federal	: 4.9.4, 4.9.4 #2	

Valdez Hall (VH)

Federal: 4.4.1

	()	
Floor '	1	
7 - 1	Hazard	Priority: 2
Remove	e overhanging or protruding objects	\$100
Notes:	Fire extinguisher protrudes 4-1/2" (4" max max) above the finished floor. Lower fire e	,
State:	1133B.8.6.1	
Federal:	4.4.1	
7 - 2	Hazard	Priority: 4
Remove	e overhanging or protruding objects	\$100
Notes:	Punch clock machine protrudes 8-1/2" (4" max) above the finished floor.	max) and is 46" (not between 27" to 80"
State:	1133B.8.6.1	
Federal:	4.4.1	
7 - 3	Hazard	Priority: 2
Remove	e overhanging or protruding objects	\$100
Notes:	Fire extinguisher protrudes 4-1/2" (4" max max) above the finished floor. Lower fire e	
State:	1133B.8.6.1	
Federal:	4.4.1	
7 - 4	Hazard	Priority: 2
Remove	e overhanging or protruding objects	\$100
Notes:	Fire extinguisher protrudes 4-1/2" (4" max max) above the finished floor. Lower fire e	
State:	1133B.8.6.1	
Federal:	4.4.1	
7 - 5	Hazard	Priority: 2
Remove	e overhanging or protruding objects	\$750
Notes:	Drinking fountain protrudes 13" (4" max) a above the finished floor. Provide wing wall	,
State:	1133B.8.6.1	
Federal:	4.4.1	
7 - 6	Hazard	Priority: 2
Remove	e overhanging or protruding objects	\$750
Notes:	Drinking fountain protrudes 13" (4" max) a above the finished floor. Provide wing wall	
State:	1133B.8.6.1	

Floor 1		
8 - 1 Door/Gate	Priority: 1	
Enlarge door opening	,	\$3,500
Notes: Width of clear opening is 29" (32" min).		
State: 1133B.2.2, 1133B.2.3		
Federal: 4.13.5		
Adjust door closer		\$100
Notes: Operating effort is 25 lbs (5 lbs max).		
State: 1133B.2.5		
Federal: 4.13.11		
Install or modify permanent room signs		\$250
Notes: There is an exit sign but Braille is not provided.		
State: -		
Federal: 1117B.5.7, 4.30.6		
8 - 2 Door/Gate	Priority: 1	
Enlarge door opening		\$3,500
Notes: Width of clear opening is 29" (32" min).		
State: 1133B.2.2, 1133B.2.3		
Federal: 4.13.5		
Adjust door closer		\$100
Notes: Operating effort is 30 lbs (5 lbs max).		
State: 1133B.2.5		
Federal: 4.13.11		
8 - 3 Door/Gate	Priority: 1	
Enlarge door opening		\$3,500
Notes: Width of clear opening is 29" (32" min).		
State: 1133B.2.2, 1133B.2.3		
Federal: 4.13.5		
Adjust door closer		\$100
Notes: Operating effort is 20 lbs (5 lbs max).		
State: 1133B.2.5		
Federal: 4.13.11		
Install or modify permanent room signs		\$250
Notes: There is an exit sign but Braille is not provided.		
State: -		
Federal: 1117B.5.7, 4.30.6		

Floor 1	
8 - 4 Door/Gate Priority: 1	
Enlarge door opening	\$3,500
Notes: Width of clear opening is 29" (32" min).	
State: 1133B.2.2, 1133B.2.3	
Federal: 4.13.5	
Adjust door closer	\$100
Notes: Operating effort is 20 lbs (5 lbs max).	
State: 1133B.2.5	
Federal: 4.13.11	
8 - 5 Door/Gate Priority: 2	
Enlarge door opening	\$3,500
Notes: Width of clear opening is 28-1/2" (32" min).	
State: 1133B.2.2, 1133B.2.3	
Federal: 4.13.5	
Adjust door closer	\$100
Notes: Operating effort is 16 lbs (5 lbs max).	
State: 1133B.2.5	
Federal: 4.13.11	
8 - 6 Door/Gate Priority: 2	
Enlarge door opening	\$3,500
Notes: Width of clear opening is 28-1/2" (32" min).	
State: 1133B.2.2, 1133B.2.3	
Federal: 4.13.5	
Adjust door closer	\$100
Notes: Operating effort is 12 lbs (5 lbs max).	
State: 1133B.2.5	
Federal: 4.13.11	
8 - 7 Door/Gate Priority: 2	
Enlarge door opening	\$3,500
Notes: Width of clear opening is 28-1/2" (32" min).	
State: 1133B.2.2, 1133B.2.3	
Federal: 4.13.5	
	\$100
Adjust door closer	
Adjust door closer Notes: Operating effort is 15 lbs (5 lbs max).	
•	

Floor 1 8 - 8 Door/Gate Priority: 2 Enlarge door opening \$3,50 Notes: Width of clear opening is 28-1/2" (32" min). State: 1133B.2.2, 1133B.2.3 Federal: 4.13.5 Adjust door closer \$10 Notes: Operating effort is 29 lbs (5 lbs max) because the door jambs.)()
Enlarge door opening \$3,50 Notes: Width of clear opening is 28-1/2" (32" min). State: 1133B.2.2, 1133B.2.3 Federal: 4.13.5 Adjust door closer \$10)()
Notes: Width of clear opening is 28-1/2" (32" min). State: 1133B.2.2, 1133B.2.3 Federal: 4.13.5 Adjust door closer \$10	
Federal: 4.13.5 Adjust door closer \$10	
Adjust door closer \$10	
Notes: Operating effort is 29 lbs (5 lbs may) because the door jambs)0
110.00. Operating chore is 20 to 3 (0 to 3 max) because the door jamus.	
State: 1133B.2.5	
Federal: 4.13.11	
8 - 9 Door/Gate Priority: 4	
Provide additional strike edge clearance \$3,00)0
Notes: Strike-edge clearance on swing-side is 6" (18" min).	
State: 1133B.2.4.3	
Federal: 4.13.6	_
8 - 10 Door/Gate Priority: 2	
Enlarge door opening \$3,50)0
Notes: Height of clear opening is 78-1/2" (80" min).	
State: 1008.11, 1133B.2.2	
Federal: 4.4.2	_
Adjust door closer \$10)0
Notes: Operating effort is 7 lbs (5 lbs max).	
State: 1133B.2.5	
Federal: 4.13.11	
8 - 11 Door/Gate Priority: 2	
Adjust door closer \$10)0
Notes: Operating effort is 7 lbs (5 lbs max).	
State: 1133B.2.5	
Federal: 4.13.11	
8 - 12 Door/Gate Priority: 2	
Adjust door closer \$10)0
Notes: Operating effort is 11 lbs (5 lbs max).	
State: 1133B.2.5	
Federal: 4.13.11	_
Install or modify permanent room signs \$25	50
Notes: There is an exit sign but Braille is not provided.	
State: -	
Federal: 1117B.5.7, 4.30.6	

Floor 1		
8 - 13 Door/Gate	Priority: 2	
Adjust door closer		\$100
Notes: Operating effort is 7 lbs (5 lbs max).		
State: 1133B.2.5		
Federal: 4.13.11		
Provide additional strike edge clearance		\$3,000
Notes: Strike-edge clearance on swing-side is 9" (18" min).		
State: 1133B.2.4.3		
Federal: 4.13.6		
Provide additional strike edge clearance		\$3,000
Notes: Strike-edge clearance on push-side is 10" (12" min).		
State: 1133B.2.4.3		
Federal: 4.13.6		
8 - 14 Door/Gate	Priority: 2	
Adjust door closer		\$100
Notes: Operating effort is 9 lbs (5 lbs max).		
State: 1133B.2.5		
Federal: 4.13.11		
Install or modify permanent room signs		\$250
Notes: There is an exit sign but Braille is not provided.		
State: -		
Federal: 1117B.5.7, 4.30.6		

Floor 1	
8 - 15 Door/Gate	Priority: 2
Adjust door closer	\$100
Notes: Operating effort is 10 lbs (5 lbs max).	
State: 1133B.2.5	
Federal: 4.13.11	
Increase or provide maneuvering or clear floor area	\$2,500
Notes: Level space on swing-side is 55-1/2" (60" min).	
State: 1133B.2, 1133B.2.4.2, 1133B.7.5	
Federal: 4.13.6	
Provide additional strike edge clearance	\$3,000
Notes: Strike-edge clearance on swing-side is 10" (18" min).	
State: 1133B.2.4.3	
Federal: 4.13.6	
Provide additional strike edge clearance	\$3,000
Notes: Strike-edge clearance on push-side is 9" (12" min).	
State: 1133B.2.4.3	
Federal: 4.13.6	
8 - 16 Door/Gate	Priority: 2
Adjust door closer	\$100
Notes: Operating effort is 23 lbs (5 lbs max).	
State: 1133B.2.5	
Federal: 4.13.11	
Replace or adjust door hardware	\$300
Notes: Doorknob requires grasping and twisting.	
State: 1133B.2.5.2	
Federal: 4.13.9	

Floor 1	
8 - 17 Door/Gate	Priority: 4
Enlarge door opening	\$3,500
Notes: Width of clear opening is 27" (32" min).	
State: 1133B.2.2, 1133B.2.3	
Federal: 4.13.5	
Adjust door closer	\$100
Notes: Operating effort is 16 lbs (5 lbs max).	
State: 1133B.2.5	
Federal: 4.13.11	
Increase or provide maneuvering or clear floor area	\$2,500
Notes: Level space on swing-side is 44" (60" min).	
State: 1133B.2, 1133B.2.4.2, 1133B.7.5	
Federal: 4.13.6	
Provide additional strike edge clearance	\$3,000
Notes: Strike-edge clearance on swing-side is 8" (18" min).	
State: 1133B.2.4.3	
Federal: 4.13.6	
8 - 18 Door/Gate	Priority: 4
Enlarge door opening	\$3,500
Notes: Width of clear opening is 28" (32" min).	
State: 1133B.2.2, 1133B.2.3	
Federal: 4.13.5	
Adjust door closer	\$100
Notes: Operating effort is 10 lbs (5 lbs max).	
State: 1133B.2.5	
Federal: 4.13.11	
Increase or provide maneuvering or clear floor area	\$2,500
Notes: Level space on swing-side is 43" (60" min).	
State: 1133B.2, 1133B.2.4.2, 1133B.7.5	
Federal: 4.13.6	
	\$3,000
Provide additional strike edge clearance	φο,σσσ
Provide additional strike edge clearance Notes: Strike-edge clearance on swing-side is 8-1/4" (18" min State: 1133B.2.4.3	

Floor 1		
8 - 19 Door/Gate	Priority: 1	
Enlarge door opening		\$3,500
Notes: Width of clear opening is 28" (32" min).		· ·
State: 1133B.2.2, 1133B.2.3		
Federal: 4.13.5		
Adjust door closer		\$100
Notes: Operating effort is 17 lbs (5 lbs max).		
State: 1133B.2.5		
Federal: 4.13.11		
Install or modify permanent room signs		\$250
Notes: There is an exit sign but Braille is not provided.		
State: -		
Federal: 1117B.5.7, 4.30.6		
8 - 20 Door/Gate	Priority: 1	
Enlarge door opening		\$3,500
Notes: Width of clear opening is 28" (32" min).		
State: 1133B.2.2, 1133B.2.3		
Federal: 4.13.5		
Adjust door closer		\$100
Notes: Operating effort is 22 lbs (5 lbs max).		
State: 1133B.2.5		
Federal: 4.13.11		
Install or modify permanent room signs		\$250
Notes: There is an exit sign but Braille is not provided.		
State: -		
Federal: 1117B.5.7, 4.30.6		
8 - 21 Door/Gate	Priority: 2	
Adjust door closer		\$100
Notes: Operating effort is 9 lbs (5 lbs max).		
State: 1133B.2.5		
Federal: 4.13.11		
Replace or adjust door hardware		\$300
Notes: Doorknob requires grasping and twisting.		
State: 1133B.2.5.2		
Federal: 4.13.9		

State 133B.2.5	Floor 1		
\$100		Priority: 2	
Notes: Operating effort is 10 lbs (5 lbs max). State: 1133B.2.5 Federal: 4.13.11 Replace or adjust door hardware \$300 Notes: Doorknob requires grasping and twisting. State: 1133B.2.5.2 Federal: 4.13.9 8 • 23 Door/Gate Priority: 2 Adjust door closer \$100 Notes: Operating effort is 11 lbs (5 lbs max). State: 1133B.2.5 Federal: 4.13.11 Install or modify permanent room signs \$250 Notes: There is an exit sign but Braille is not provided. State: - Federal: 1117B.5.7, 4.30.6 8 • 24 Door/Gate Priority: 2 Adjust door closer \$100 Notes: Operating effort is 11 lbs (5 lbs max). State: 1133B.2.5 Federal: 4.13.11 8 • 25 Door/Gate Priority: 1 Enlarge door opening \$3,500 Notes: Width of clear opening is 29" (32" min). State: 1133B.2.5, 1133B.2.3 Federal: 4.13.5 Adjust door closer \$100 Notes: Operating effort is 15 lbs (5 lbs max). State: 1133B.2.5 Federal: 4.13.5 Adjust door closer \$100 Notes: Operating effort is 15 lbs (5 lbs max). State: 1133B.2.5 Federal: 4.13.11 Install or modify permanent room signs \$250 Notes: There is an exit sign but Braille is not provided. State: 1133B.2.5 Federal: 4.13.11 Install or modify permanent room signs \$250 Notes: There is an exit sign but Braille is not provided.			\$100
State: 1133B.2.5 Federal: 4.13.11 Replace or adjust door hardware \$300 Notes: Doorknob requires grasping and twisting. State: 1133B.2.5.2 Federal: 4.13.9 8 - 23	- ·		<u> </u>
Samplace			
Notes: Doorknob requires grasping and twisting. State: 1133B.2.5.2 Federal: 4.13.9 8 - 23 Door/Gate Priority: 2 Adjust door closer \$100 Notes: Operating effort is 11 lbs (5 lbs max). State: 1133B.2.5 Federal: 4.13.11 Install or modify permanent room signs \$250 Notes: There is an exit sign but Braille is not provided. State: - Federal: 1117B.5.7, 4.30.6 8 - 24 Door/Gate Priority: 2 Adjust door closer \$100 Notes: Operating effort is 11 lbs (5 lbs max). State: 1133B.2.5 Federal: 4.13.11 8 - 25 Door/Gate Priority: 1 Enlarge door opening \$3,500 Notes: Width of clear opening is 29" (32" min). State: 1133B.2.2, 1133B.2.3 Federal: 4.13.5 Adjust door closer \$100 Notes: Operating effort is 15 lbs (5 lbs max). State: 1133B.2.2, 1133B.2.3 Federal: 4.13.5 Adjust door closer \$100 Notes: Operating effort is 15 lbs (5 lbs max). State: 1133B.2.5 Federal: 4.13.11 Install or modify permanent room signs \$250 Notes: There is an exit sign but Braille is not provided. State: -	Federal: 4.13.11		
State: 1133B.2.5.2 Federal: 4.13.9 8 - 23 Door/Gate Priority: 2 Adjust door closer \$100 Notes: Operating effort is 11 lbs (5 lbs max). State: 1133B.2.5 Federal: 4.13.11 Install or modify permanent room signs \$250 Notes: Operating effort is 11 lbs (5 lbs max). \$250 Priority: 2 Adjust door closer \$100 Priority: 2 Adjust door closer \$100 Priority: 2 Adjust door closer \$100 Notes: Operating effort is 11 lbs (5 lbs max). State: 1133B.2.5 Federal: 4.13.11 8 - 25 Door/Gate Priority: 1 Enlarge door opening \$3,500 Notes: Width of clear opening is 29" (32" min). State: 1133B.2.2, 1133B.2.3 Federal: 4.13.5 Adjust door closer \$100 Notes: Operating effort is 15 lbs (5 lbs max). State: 1133B.2.2 1133B.2.3 Federal: 4.13.5 Adjust door closer \$100 Notes: Operating effort is 15 lbs (5 lbs max). State: 1133B.2.5 Federal: 4.13.11 Install or modify permanent room signs \$250 Notes: There is an exit sign but Braille is not provided. State: -	Replace or adjust door hardware		\$300
Rederal: 4.13.9	Notes: Doorknob requires grasping and twisting.		
State 1133B.2.5 Stat	State: 1133B.2.5.2		
Adjust door closer \$100 Notes: Operating effort is 11 lbs (5 lbs max). State: 1133B.2.5 Federal: 4.13.11 Install or modify permanent room signs \$250 Notes: There is an exit sign but Braille is not provided. State: - Federal: 1117B.5.7, 4.30.6 8 - 24 Door/Gate Priority: 2 Adjust door closer \$100 Notes: Operating effort is 11 lbs (5 lbs max). State: 1133B.2.5 Federal: 4.13.11 8 - 25 Door/Gate Priority: 1 Enlarge door opening \$3,500 Notes: Width of clear opening is 29" (32" min). State: 1133B.2.2, 1133B.2.3 Federal: 4.13.5 Adjust door closer \$100 Notes: Operating effort is 15 lbs (5 lbs max). State: 1133B.2.2 1133B.2.3 Federal: 4.13.5 Adjust door closer \$100 Notes: Operating effort is 15 lbs (5 lbs max). State: 1133B.2.5 Federal: 4.13.11 Install or modify permanent room signs \$250 Notes: There is an exit sign but Braille is not provided.	Federal: 4.13.9		
Notes: Operating effort is 11 lbs (5 lbs max). State: 1133B.2.5 Federal: 4.13.11 Install or modify permanent room signs \$250 Notes: There is an exit sign but Braille is not provided. State: - Federal: 1117B.5.7, 4.30.6 8 - 24 Door/Gate Priority: 2 Adjust door closer \$100 Notes: Operating effort is 11 lbs (5 lbs max). State: 1133B.2.5 Federal: 4.13.11 8 - 25 Door/Gate Priority: 1 Enlarge door opening \$3,500 Notes: Width of clear opening is 29" (32" min). State: 1133B.2.2, 1133B.2.3 Federal: 4.13.5 Adjust door closer \$100 Notes: Operating effort is 15 lbs (5 lbs max). State: 1133B.2.5 Federal: 4.13.5 Adjust door closer \$100 Notes: Operating effort is 15 lbs (5 lbs max). State: 1133B.2.5 Federal: 4.13.11 Install or modify permanent room signs \$250 Notes: There is an exit sign but Braille is not provided. State: -	8 - 23 Door/Gate	Priority: 2	
State: 1133B.2.5 Federal: 4.13.11 Install or modify permanent room signs \$250 Notes: There is an exit sign but Braille is not provided. State: - Federal: 1117B.5.7, 4.30.6 8 - 24 Door/Gate Priority: 2 Adjust door closer \$100 Notes: Operating effort is 11 lbs (5 lbs max). State: 1133B.2.5 Federal: 4.13.11 8 - 25 Door/Gate Priority: 1 Enlarge door opening \$3,500 Notes: Width of clear opening is 29" (32" min). State: 1133B.2.2, 1133B.2.3 Federal: 4.13.5 Adjust door closer \$100 Notes: Operating effort is 15 lbs (5 lbs max). State: 1133B.2.5 Federal: 4.13.1 Install or modify permanent room signs \$250 Notes: There is an exit sign but Braille is not provided. State: -	Adjust door closer		\$100
Seed	Notes: Operating effort is 11 lbs (5 lbs max).		
State There is an exit sign but Braille is not provided.	State: 1133B.2.5		
Notes: There is an exit sign but Braille is not provided. State: - Federal: 1117B.5.7, 4.30.6 8 - 24 Door/Gate Priority: 2 Adjust door closer \$100 Notes: Operating effort is 11 lbs (5 lbs max). State: 1133B.2.5 Federal: 4.13.11 8 - 25 Door/Gate Priority: 1 Enlarge door opening \$3,500 Notes: Width of clear opening is 29" (32" min). State: 1133B.2.2, 1133B.2.3 Federal: 4.13.5 Adjust door closer \$100 Notes: Operating effort is 15 lbs (5 lbs max). State: 1133B.2.5 Federal: 4.13.11 Install or modify permanent room signs \$250 Notes: There is an exit sign but Braille is not provided. State: -	Federal: 4.13.11		
State: - Federal: 1117B.5.7, 4.30.6 Priority: 2 Adjust door closer \$100	Install or modify permanent room signs		\$250
Seed	Notes: There is an exit sign but Braille is not provided.		
State: 1133B.2.5 State: 1133B.2.3 State: 1133B.2.5 State: 1133B.2.5 State: 1133B.2.5 State: 1133B.2.5 State: 1133B.2.5 State: 1133B.2.2 State: 1133B.2.2 State: 1133B.2.2 State: 1133B.2.2 State: 1133B.2.3 State: 1133B.2.2 State: 1133B.2.3 State: 1133B.2.5 State: 1133	State: -		
Adjust door closer Notes: Operating effort is 11 lbs (5 lbs max). State: 1133B.2.5 Federal: 4.13.11 8 - 25 Door/Gate Priority: 1 Enlarge door opening \$3,500 Notes: Width of clear opening is 29" (32" min). State: 1133B.2.2, 1133B.2.3 Federal: 4.13.5 Adjust door closer \$100 Notes: Operating effort is 15 lbs (5 lbs max). State: 1133B.2.5 Federal: 4.13.11 Install or modify permanent room signs \$250 Notes: There is an exit sign but Braille is not provided. State: -	Federal: 1117B.5.7, 4.30.6		
Notes: Operating effort is 11 lbs (5 lbs max). State: 1133B.2.5 Federal: 4.13.11 8 - 25 Door/Gate Priority: 1 Enlarge door opening \$3,500 Notes: Width of clear opening is 29" (32" min). State: 1133B.2.2, 1133B.2.3 Federal: 4.13.5 Adjust door closer \$100 Notes: Operating effort is 15 lbs (5 lbs max). State: 1133B.2.5 Federal: 4.13.11 Install or modify permanent room signs \$250 Notes: There is an exit sign but Braille is not provided. State: -	8 - 24 Door/Gate	Priority: 2	
State: 1133B.2.5 Federal: 4.13.11 8 - 25 Door/Gate Priority: 1 Enlarge door opening \$3,500 Notes: Width of clear opening is 29" (32" min). State: 1133B.2.2, 1133B.2.3 Federal: 4.13.5 Adjust door closer \$100 Notes: Operating effort is 15 lbs (5 lbs max). State: 1133B.2.5 Federal: 4.13.11 Install or modify permanent room signs \$250 Notes: There is an exit sign but Braille is not provided. State: -	Adjust door closer		\$100
Federal: 4.13.11 8 - 25 Door/Gate Priority: 1 Enlarge door opening \$3,500 Notes: Width of clear opening is 29" (32" min). State: 1133B.2.2, 1133B.2.3 Federal: 4.13.5 Adjust door closer \$100 Notes: Operating effort is 15 lbs (5 lbs max). State: 1133B.2.5 Federal: 4.13.11 Install or modify permanent room signs \$250 Notes: There is an exit sign but Braille is not provided. State: -	Notes: Operating effort is 11 lbs (5 lbs max).		
B-25 Door/Gate Priority: 1 Enlarge door opening \$3,500 Notes: Width of clear opening is 29" (32" min). State: 1133B.2.2, 1133B.2.3 Federal: 4.13.5 Adjust door closer \$100 Notes: Operating effort is 15 lbs (5 lbs max). State: 1133B.2.5 Federal: 4.13.11 Install or modify permanent room signs \$250 Notes: There is an exit sign but Braille is not provided. State: -	State: 1133B.2.5		
### State:	Federal: 4.13.11		
Notes: Width of clear opening is 29" (32" min). State: 1133B.2.2, 1133B.2.3 Federal: 4.13.5 Adjust door closer \$100 Notes: Operating effort is 15 lbs (5 lbs max). State: 1133B.2.5 Federal: 4.13.11 Install or modify permanent room signs \$250 Notes: There is an exit sign but Braille is not provided. State: -	8 - 25 Door/Gate	Priority: 1	
State: 1133B.2.2, 1133B.2.3 Federal: 4.13.5 Adjust door closer \$100 Notes: Operating effort is 15 lbs (5 lbs max). State: 1133B.2.5 Federal: 4.13.11 Install or modify permanent room signs \$250 Notes: There is an exit sign but Braille is not provided. State: -	Enlarge door opening		\$3,500
Adjust door closer \$100 Notes: Operating effort is 15 lbs (5 lbs max). State: 1133B.2.5 Federal: 4.13.11 Install or modify permanent room signs \$250 Notes: There is an exit sign but Braille is not provided. State: -	Notes: Width of clear opening is 29" (32" min).		
Adjust door closer Notes: Operating effort is 15 lbs (5 lbs max). State: 1133B.2.5 Federal: 4.13.11 Install or modify permanent room signs \$250 Notes: There is an exit sign but Braille is not provided. State: -	State: 1133B.2.2, 1133B.2.3		
Notes: Operating effort is 15 lbs (5 lbs max). State: 1133B.2.5 Federal: 4.13.11 Install or modify permanent room signs \$250 Notes: There is an exit sign but Braille is not provided. State: -	Federal: 4.13.5		
State: 1133B.2.5 Federal: 4.13.11 Install or modify permanent room signs \$250 Notes: There is an exit sign but Braille is not provided. State: -	Adjust door closer		\$100
Federal: 4.13.11 Install or modify permanent room signs \$250 Notes: There is an exit sign but Braille is not provided. State: -	Notes: Operating effort is 15 lbs (5 lbs max).		
Install or modify permanent room signs \$250 Notes: There is an exit sign but Braille is not provided. State: -	State: 1133B.2.5		
Notes: There is an exit sign but Braille is not provided. State: -	Federal: 4.13.11		
State: -	Install or modify permanent room signs		\$250
	Notes: There is an exit sign but Braille is not provided.		
Federal: 1117B.5.7, 4.30.6	State: -		
·	Federal: 1117B.5.7, 4.30.6		

Floor 1		
8 - 26 Door/Gate	Priority: 1	
Enlarge door opening		\$3,500
Notes: Width of clear opening is 29" (32" min).		
State: 1133B.2.2, 1133B.2.3		
Federal: 4.13.5		
Adjust door closer		\$100
Notes: Operating effort is 19 lbs (5 lbs max).		
State: 1133B.2.5		
Federal: 4.13.11		
8 - 27 Door/Gate	Priority: 1	
Enlarge door opening		\$3,500
Notes: Width of clear opening is 29" (32" min).		
State: 1133B.2.2, 1133B.2.3		
Federal: 4.13.5		
Adjust door closer		\$100
Notes: Operating effort is 18 lbs (5 lbs max).		
State: 1133B.2.5		
Federal: 4.13.11		
Install or modify permanent room signs		\$250
Notes: There is an exit sign but Braille is not provided.		
State: -		
Federal: 1117B.5.7, 4.30.6		
8 - 28 Door/Gate	Priority: 1	
Enlarge door opening		\$3,500
Notes: Width of clear opening is 29" (32" min).		
State: 1133B.2.2, 1133B.2.3		
Federal: 4.13.5		
Adjust door closer		\$100
Notes: Operating effort is 24 lbs (5 lbs max).		
State: 1133B.2.5		
Federal: 4.13.11		

Dei a with u. 1
Priority: 1
\$3,500
\$100
\$250
Priority: 1
\$3,500
\$100
\$250

Floor 1		
8 - 31 Door/Gate	Priority: 1	
Enlarge door opening		\$3,500
Notes: Width of clear opening is 29" (32" min).		
State: 1133B.2.2, 1133B.2.3		
Federal: 4.13.5		
Adjust door closer		\$100
Notes: Operating effort is 15 lbs (5 lbs max).		
State: 1133B.2.5		
Federal: 4.13.11		
Install or modify permanent room signs		\$250
Notes: There is an exit sign but Braille is not provided.		
State: -		
Federal: 1117B.5.7, 4.30.6		
8 - 32 Door/Gate	Priority: 1	
Enlarge door opening		\$3,500
Notes: Width of clear opening is 29" (32" min).		
State: 1133B.2.2, 1133B.2.3		
Federal: 4.13.5		
Adjust door closer		\$100
Notes: Operating effort is 27 lbs (5 lbs max).		
State: 1133B.2.5		
Federal: 4.13.11		
Install or modify permanent room signs		\$250
Install or modify permanent room signs Notes: There is an exit sign but Braille is not provided.		\$250
- <u></u>		\$250

Notes: Operating effort is 21 lbs (5 lbs max). State: 1133B.2.5 Federal: 4.13.11 Install or modify permanent room signs \$250 Notes: There is an exit sign but Braille is not provided. \$250 State: - Federal: 1117B.5.7, 4.30.6 8 - 34 Door/Gate Priority: 1 Enlarge door opening \$3,500 Notes: Width of clear opening is 29" (32" min). State: 1133B.2.2, 1133B.2.3 Federal: 4.13.5 Adjust door closer \$100 Notes: Operating effort is 19 lbs (5 lbs max). State: 1133B.2.5 Federal: 4.13.11 Install or modify permanent room signs \$250 Notes: There is an exit sign but Braille is not provided. State: - Federal: 1117B.5.7, 4.30.6 8 - 35 Door/Gate Priority: 2 Adjust door closer \$100 Notes: Operating effort is 12 lbs (5 lbs max). \$100 State: 1133B.2.5 Federal: 4.13.11	Floor 1		
Notes: Width of clear opening is 29" (32" min). State: 1133B.2.2, 1133B.2.3 Federal: 4.13.5 Adjust door closer \$100 Notes: Operating effort is 21 lbs (5 lbs max). State: 1133B.2.5 Federal: 4.13.11 Install or modify permanent room signs \$250 Notes: There is an exit sign but Braille is not provided. State: 1117B.5.7, 4.30.6 3-34 Door/Gate Priority: 1 Enlarge door opening \$3,500 Notes: Width of clear opening is 29" (32" min). State: 1133B.2.2, 1133B.2.3 Federal: 4.13.5 Adjust door closer \$100 Notes: Operating effort is 19 lbs (5 lbs max). State: 1133B.2.5 Federal: 4.13.11 Install or modify permanent room signs \$250 Notes: There is an exit sign but Braille is not provided. State: - Federal: 1117B.5.7, 4.30.6 8-35 Door/Gate Priority: 2 Adjust door closer \$100 Notes: Operating effort is 12 lbs (5 lbs max). State: 1 133B.2.5 Federal: 1117B.5.7, 4.30.6 \$3.35 State: - Federal: 1133B.2.5 Federal: 1133B.2.5 Federal: 4.13.11 Install or modify permanent room signs \$250 Notes: Operating effort is 12 lbs (5 lbs max). State: 1133B.2.5 Federal: 4.13.11 Install or modify permanent room signs \$250 Notes: Operating effort is 12 lbs (5 lbs max).	8 - 33 Door/Gate	Priority: 1	
State: 1133B.2.2, 1133B.2.3 Federal: 4.13.5 Adjust door closer \$100 Notes: Operating effort is 21 lbs (5 lbs max). State: 1133B.2.5 Feederal: 4.13.11 Install or modify permanent room signs \$250 Notes: There is an exit sign but Braille is not provided. State: - Federal: 1117B.5.7, 4.30.6 8-34 Door/Gate Priority: 1 Enlarge door opening \$3,500 Notes: Width of clear opening is 29" (32" min). State: 1133B.2.2, 1133B.2.3 Federal: 4.13.5 Adjust door closer \$100 Notes: Operating effort is 19 lbs (5 lbs max). State: 1133B.2.5 Federal: 4.13.11 Install or modify permanent room signs \$250 Notes: There is an exit sign but Braille is not provided. State: 1133B.2.5 Federal: 4.13.11 Install or modify permanent room signs \$250 Notes: There is an exit sign but Braille is not provided. State:	Enlarge door opening		\$3,500
Federal: 4.13.5 Adjust door closer \$100 Notes: Operating effort is 21 lbs (5 lbs max). State: 1133B.2.5 Federal: 4.13.11 Install or modify permanent room signs \$250 Notes: There is an exit sign but Braille is not provided. State: - Federal: 1117B.5.7, 4.30.6 8-34 Door/Gate Priority: 1 Enlarge door opening \$3,500 Notes: Width of clear opening is 29" (32" min). State: 1133B.2.2, 1133B.2.3 Federal: 4.13.5 Adjust door closer \$100 Notes: Operating effort is 19 lbs (5 lbs max). State: 1133B.2.5 Federal: 4.13.11 Install or modify permanent room signs \$250 Notes: There is an exit sign but Braille is not provided. State: 1133B.2.5 Federal: 4.13.11 Install or modify permanent room signs \$250 Notes: Operating effort is 12 lbs (5 lbs max). Install or modify permanent room signs \$250	Notes: Width of clear opening is 29" (32" min).		
Adjust door closer \$100 Notes: Operating effort is 21 lbs (5 lbs max). State: 1133B.2.5 Federal: 4.13.11 Install or modify permanent room signs \$250 Notes: There is an exit sign but Braille is not provided. State: - Federal: 1117B.5.7, 4.30.6 8-34 Door/Gate Priority: 1 Enlarge door opening \$3,500 Notes: Width of clear opening is 29" (32" min). State: 1133B.2.2, 1133B.2.3 Federal: 4.13.5 Adjust door closer \$100 Notes: Operating effort is 19 lbs (5 lbs max). State: 1133B.2.5 Federal: 4.13.11 Install or modify permanent room signs \$250 Notes: There is an exit sign but Braille is not provided. 8-35 Door/Gate Priority:2 Adjust door closer \$100 Notes: Operating effort is 12 lbs (5 lbs max). State: 1133B.2.5 Federal: 4.13.11 Install or modify perma	State: 1133B.2.2, 1133B.2.3		
Notes: Operating effort is 21 lbs (5 lbs max). State: 1133B.2.5 Federal: 4.13.11 Install or modify permanent room signs \$250 Notes: There is an exit sign but Braille is not provided. State: - Federal: 1117B.5.7, 4.30.6 8 - 34 Door/Gate Priority:1 Enlarge door opening \$3,500 Notes: Width of clear opening is 29" (32" min). State: 1133B.2.2, 1133B.2.3 Federal: 4.13.5 Adjust door closer \$100 Notes: Operating effort is 19 lbs (5 lbs max). State: 1133B.2.5 Federal: 4.13.11 Install or modify permanent room signs \$250 Notes: There is an exit sign but Braille is not provided. 8 - 35 Door/Gate Priority:2 Adjust door closer \$100 Notes: Operating effort is 12 lbs (5 lbs max). State: 1133B.2.5 Federal: 4.13.11 Install or modify permanent room signs \$250	Federal: 4.13.5		
State: 1133B.2.5 Federal: 4.13.11 Install or modify permanent room signs \$250 Notes: There is an exit sign but Braille is not provided. State: - Federal: 1117B.5.7, 4.30.6 8 - 34 Door/Gate Priority:1 Enlarge door opening \$3,500 Notes: Width of clear opening is 29" (32" min). State: 1133B.2.2, 1133B.2.3 Federal: 4.13.5 Adjust door closer \$100 Notes: Operating effort is 19 lbs (5 lbs max). State: 1133B.2.5 Federal: 4.13.11 Install or modify permanent room signs \$250 Notes: There is an exit sign but Braille is not provided. State: - 4djust door closer \$100 Notes: Operating effort is 12 lbs (5 lbs max). State: 1133B.2.5 Federal: 4.13.11 Install or modify permanent room signs \$250 Notes: There is an exit sign but Braille is not provided. State: 1-	Adjust door closer		\$100
Federal: 4.13.11 Install or modify permanent room signs \$250	Notes: Operating effort is 21 lbs (5 lbs max).		
Install or modify permanent room signs \$250 Notes: There is an exit sign but Braille is not provided. State: -	State: 1133B.2.5		
Notes: There is an exit sign but Braille is not provided. State: - Federal: 1117B.5.7, 4.30.6 8 - 34	Federal: 4.13.11		
State: - Federal: 1117B.5.7, 4.30.6 8 - 34 Door/Gate Priority: 1 Enlarge door opening \$3,500 Notes: Width of clear opening is 29" (32" min). State: 1133B.2.2, 1133B.2.3 Federal: 4.13.5 Adjust door closer \$100 Notes: Operating effort is 19 lbs (5 lbs max). State: 1133B.2.5 Federal: 4.13.11 Install or modify permanent room signs \$250 Notes: There is an exit sign but Braille is not provided. 8 - 35 Door/Gate Priority: 2 Adjust door closer \$100 Notes: Operating effort is 12 lbs (5 lbs max). State: 1133B.2.5 Federal: 4.13.11 Install or modify permanent room signs \$250 Notes: There is an exit sign but Braille is not provided. State: - 1 Federal: 4.13.11	Install or modify permanent room signs		\$250
### Brederal: 1117B.5.7, 4.30.6 ### Broor/Gate	Notes: There is an exit sign but Braille is not provided.		
### B-34 Door/Gate	State: -		
Enlarge door opening \$3,500 Notes: Width of clear opening is 29" (32" min). State: 1133B.2.2, 1133B.2.3 Federal: 4.13.5 Adjust door closer \$100 Notes: Operating effort is 19 lbs (5 lbs max). State: 1133B.2.5 Federal: 4.13.11 Install or modify permanent room signs \$250 Notes: There is an exit sign but Braille is not provided. State: - Federal: 1117B.5.7, 4.30.6 8 - 35 Door/Gate Priority:2 Adjust door closer \$100 Notes: Operating effort is 12 lbs (5 lbs max). State: 1133B.2.5 Federal: 4.13.11 Install or modify permanent room signs \$250 Notes: There is an exit sign but Braille is not provided.	Federal: 1117B.5.7, 4.30.6		
Notes: Width of clear opening is 29" (32" min). State: 1133B.2.2, 1133B.2.3 Federal: 4.13.5 Adjust door closer \$100 Notes: Operating effort is 19 lbs (5 lbs max). State: 1133B.2.5 Federal: 4.13.11 Install or modify permanent room signs \$250 Notes: There is an exit sign but Braille is not provided. State: - Federal: 1117B.5.7, 4.30.6 8 - 35 Door/Gate Priority: 2 Adjust door closer \$100 Notes: Operating effort is 12 lbs (5 lbs max). State: 1133B.2.5 Federal: 4.13.11 Install or modify permanent room signs \$250 Notes: There is an exit sign but Braille is not provided.	8 - 34 Door/Gate	Priority: 1	
State: 1133B.2.2, 1133B.2.3 Federal: 4.13.5 Adjust door closer \$100 Notes: Operating effort is 19 lbs (5 lbs max). State: 1133B.2.5 Federal: 4.13.11 Install or modify permanent room signs \$250 Notes: There is an exit sign but Braille is not provided. State: - Federal: 1117B.5.7, 4.30.6 8 - 35 Door/Gate Priority:2 Adjust door closer \$100 Notes: Operating effort is 12 lbs (5 lbs max). State: 1133B.2.5 Federal: 4.13.11 Install or modify permanent room signs \$250 Notes: There is an exit sign but Braille is not provided. State: -	Enlarge door opening		\$3,500
Adjust door closer \$100 Notes: Operating effort is 19 lbs (5 lbs max). State: 1133B.2.5 Federal: 4.13.11 Install or modify permanent room signs \$250 Notes: There is an exit sign but Braille is not provided. State: - Federal: 1117B.5.7, 4.30.6 8 - 35 Door/Gate Priority: 2 Adjust door closer \$100 Notes: Operating effort is 12 lbs (5 lbs max). State: 1133B.2.5 Federal: 4.13.11 Install or modify permanent room signs \$250 Notes: There is an exit sign but Braille is not provided. State: -	Notes: Width of clear opening is 29" (32" min).		
Adjust door closer \$100 Notes: Operating effort is 19 lbs (5 lbs max). State: 1133B.2.5 Federal: 4.13.11 Install or modify permanent room signs \$250 Notes: There is an exit sign but Braille is not provided. State: - Federal: 1117B.5.7, 4.30.6 8 - 35 Door/Gate Priority: 2 Adjust door closer \$100 Notes: Operating effort is 12 lbs (5 lbs max). State: 1133B.2.5 Federal: 4.13.11 Install or modify permanent room signs \$250 Notes: There is an exit sign but Braille is not provided. State: -	State: 1133B.2.2, 1133B.2.3		
Notes: Operating effort is 19 lbs (5 lbs max). State: 1133B.2.5 Federal: 4.13.11 Install or modify permanent room signs \$250 Notes: There is an exit sign but Braille is not provided. State: - Federal: 1117B.5.7, 4.30.6 8 - 35 Door/Gate Priority: 2 Adjust door closer \$100 Notes: Operating effort is 12 lbs (5 lbs max). State: 1133B.2.5 Federal: 4.13.11 Install or modify permanent room signs \$250 Notes: There is an exit sign but Braille is not provided. State: -	Federal: 4.13.5		
State: 1133B.2.5 Federal: 4.13.11 Install or modify permanent room signs \$250 Notes: There is an exit sign but Braille is not provided. State: - Federal: 1117B.5.7, 4.30.6 8 - 35 Door/Gate Priority: 2 Adjust door closer \$100 Notes: Operating effort is 12 lbs (5 lbs max). State: 1133B.2.5 Federal: 4.13.11 Install or modify permanent room signs \$250 Notes: There is an exit sign but Braille is not provided. State: -	Adjust door closer		\$100
Federal: 4.13.11 Install or modify permanent room signs \$250 Notes: There is an exit sign but Braille is not provided. State: - Federal: 1117B.5.7, 4.30.6 8 - 35 Door/Gate Priority: 2 Adjust door closer \$100 Notes: Operating effort is 12 lbs (5 lbs max). State: 1133B.2.5 Federal: 4.13.11 Install or modify permanent room signs \$250 Notes: There is an exit sign but Braille is not provided. State: -	Notes: Operating effort is 19 lbs (5 lbs max).		
Install or modify permanent room signs Notes: There is an exit sign but Braille is not provided. State: - Federal: 1117B.5.7, 4.30.6 8 - 35 Door/Gate Priority: 2 Adjust door closer \$100 Notes: Operating effort is 12 lbs (5 lbs max). State: 1133B.2.5 Federal: 4.13.11 Install or modify permanent room signs \$250 Notes: There is an exit sign but Braille is not provided. State: -	State: 1133B.2.5		
Notes: There is an exit sign but Braille is not provided. State: - Federal: 1117B.5.7, 4.30.6 8 - 35 Door/Gate Priority: 2 Adjust door closer \$100 Notes: Operating effort is 12 lbs (5 lbs max). State: 1133B.2.5 Federal: 4.13.11 Install or modify permanent room signs \$250 Notes: There is an exit sign but Braille is not provided. State: -	Federal: 4.13.11		
State: - Federal: 1117B.5.7, 4.30.6 8 - 35 Door/Gate Priority: 2 Adjust door closer \$100 Notes: Operating effort is 12 lbs (5 lbs max). State: 1133B.2.5 Federal: 4.13.11 Install or modify permanent room signs \$250 Notes: There is an exit sign but Braille is not provided. State: -	Install or modify permanent room signs		\$250
Federal: 1117B.5.7, 4.30.6 8 - 35 Door/Gate Priority: 2 Adjust door closer \$100 Notes: Operating effort is 12 lbs (5 lbs max). State: 1133B.2.5 Federal: 4.13.11 Install or modify permanent room signs \$250 Notes: There is an exit sign but Braille is not provided. State: -	Notes: There is an exit sign but Braille is not provided.		
8 - 35 Door/GatePriority: 2Adjust door closer\$100Notes: Operating effort is 12 lbs (5 lbs max).State: 1133B.2.5Federal: 4.13.11Install or modify permanent room signs\$250Notes: There is an exit sign but Braille is not provided.State: -	State: -		
Adjust door closer Notes: Operating effort is 12 lbs (5 lbs max). State: 1133B.2.5 Federal: 4.13.11 Install or modify permanent room signs \$250 Notes: There is an exit sign but Braille is not provided. State: -	Federal: 1117B.5.7, 4.30.6		
Notes: Operating effort is 12 lbs (5 lbs max). State: 1133B.2.5 Federal: 4.13.11 Install or modify permanent room signs \$250 Notes: There is an exit sign but Braille is not provided. State: -	8 - 35 Door/Gate	Priority: 2	
State: 1133B.2.5 Federal: 4.13.11 Install or modify permanent room signs \$250 Notes: There is an exit sign but Braille is not provided. State: -	Adjust door closer		\$100
Federal: 4.13.11 Install or modify permanent room signs \$250 Notes: There is an exit sign but Braille is not provided. State: -	Notes: Operating effort is 12 lbs (5 lbs max).		
Install or modify permanent room signs Notes: There is an exit sign but Braille is not provided. State: -	State: 1133B.2.5		
Notes: There is an exit sign but Braille is not provided. State: -	Federal: 4.13.11		
State: -	Install or modify permanent room signs		\$250
	Notes: There is an exit sign but Braille is not provided.		
Federal: 1117B.5.7, 4.30.6	State: -		
	Federal: 1117B.5.7, 4.30.6		

Floor 1		
8 - 36 Door/Gate	Priority: 2	
Adjust door closer		\$100
Notes: Operating effort is 10 lbs (5 lbs max).		
State: 1133B.2.5		
Federal: 4.13.11		
8 - 37 Door/Gate	Priority: 1	
Enlarge door opening		\$3,500
Notes: Width of clear opening is 29" (32" min).		
State: 1133B.2.2, 1133B.2.3		
Federal: 4.13.5		
Adjust door closer		\$100
Notes: Operating effort is 20 lbs (5 lbs max).		
State: 1133B.2.5		
Federal: 4.13.11		
Install or modify permanent room signs		\$250
Notes: There is an exit sign but Braille is not provided.		
State: -		
Federal: 1117B.5.7, 4.30.6		
8 - 38 Door/Gate	Priority: 1	
Enlarge door opening		\$3,500
Notes: Width of clear opening is 29" (32" min).		
State: 1133B.2.2, 1133B.2.3		
Federal: 4.13.5		
Adjust door closer		\$100
Notes: Operating effort is 21 lbs (5 lbs max).		
State: 1133B.2.5		
Federal: 4.13.11		

Section 1.15 ## Sec
Notes: Width of clear opening is 29" (32" min). State: 1133B.2.2, 1133B.2.3 Federal: 4.13.5 Adjust door closer \$100 Notes: Operating effort is 20 lbs (5 lbs max). State: 1133B.2.5 Federal: 4.13.11 Install or modify permanent room signs \$250 Notes: There is an exit sign but Braille is not provided. State: - Federal: 1117B.5.7, 4.30.6 8 - 40 Door/Gate Priority: 1 Enlarge door opening \$3,500 Notes: Width of clear opening is 29" (32" min). State: 1133B.2.2, 1133B.2.3 Federal: 4.13.5
State: 1133B.2.2, 1133B.2.3 Federal: 4.13.5 Adjust door closer \$100 Notes: Operating effort is 20 lbs (5 lbs max). State: 1133B.2.5 Federal: 4.13.11 Install or modify permanent room signs \$250 Notes: There is an exit sign but Braille is not provided. State: - Federal: 1117B.5.7, 4.30.6 8 - 40 Door/Gate Priority: 1 Enlarge door opening \$3,500 Notes: Width of clear opening is 29" (32" min). State: 1133B.2.2, 1133B.2.3 Federal: 4.13.5
Adjust door closer \$100 Notes: Operating effort is 20 lbs (5 lbs max). \$100 State: 1133B.2.5 \$100 Federal: 4.13.11 \$100 Install or modify permanent room signs \$250 Notes: There is an exit sign but Braille is not provided. \$250 State: - \$250 Federal: 1117B.5.7, 4.30.6 \$250 8 - 40 Door/Gate Priority: 1 Enlarge door opening \$3,500 Notes: Width of clear opening is 29" (32" min). State: 1133B.2.2, 1133B.2.3 Federal: 4.13.5
Adjust door closer \$100 Notes: Operating effort is 20 lbs (5 lbs max). State: 1133B.2.5 Federal: 4.13.11 Install or modify permanent room signs \$250 Notes: There is an exit sign but Braille is not provided. State: - Federal: 1117B.5.7, 4.30.6 8 - 40 Door/Gate Priority: 1 Enlarge door opening \$3,500 Notes: Width of clear opening is 29" (32" min). State: 1133B.2.2, 1133B.2.3 Federal: 4.13.5
Notes: Operating effort is 20 lbs (5 lbs max). State: 1133B.2.5 Federal: 4.13.11 Install or modify permanent room signs \$250 Notes: There is an exit sign but Braille is not provided. State: - Federal: 1117B.5.7, 4.30.6 8 - 40 Door/Gate Priority: 1 Enlarge door opening \$3,500 Notes: Width of clear opening is 29" (32" min). State: 1133B.2.2, 1133B.2.3 Federal: 4.13.5
State: 1133B.2.5 Federal: 4.13.11 Install or modify permanent room signs \$250 Notes: There is an exit sign but Braille is not provided. State: - Federal: 1117B.5.7, 4.30.6 8 - 40 Door/Gate Priority: 1 Enlarge door opening \$3,500 Notes: Width of clear opening is 29" (32" min). State: 1133B.2.2, 1133B.2.3 Federal: 4.13.5
Federal: 4.13.11 Install or modify permanent room signs \$250 Notes: There is an exit sign but Braille is not provided. State: - Federal: 1117B.5.7, 4.30.6 8 - 40 Door/Gate Priority: 1 Enlarge door opening \$3,500 Notes: Width of clear opening is 29" (32" min). State: 1133B.2.2, 1133B.2.3 Federal: 4.13.5
Install or modify permanent room signs Notes: There is an exit sign but Braille is not provided. State: - Federal: 1117B.5.7, 4.30.6 8 - 40 Door/Gate Priority: 1 Enlarge door opening \$3,500 Notes: Width of clear opening is 29" (32" min). State: 1133B.2.2, 1133B.2.3 Federal: 4.13.5
Notes: There is an exit sign but Braille is not provided. State: - Federal: 1117B.5.7, 4.30.6 8 - 40 Door/Gate Priority: 1 Enlarge door opening \$3,500 Notes: Width of clear opening is 29" (32" min). State: 1133B.2.2, 1133B.2.3 Federal: 4.13.5
State: - Federal: 1117B.5.7, 4.30.6 8 - 40 Door/Gate Priority: 1 Enlarge door opening \$3,500 Notes: Width of clear opening is 29" (32" min). State: 1133B.2.2, 1133B.2.3 Federal: 4.13.5
Federal: 1117B.5.7, 4.30.6 8 - 40 Door/Gate Priority: 1 Enlarge door opening \$3,500 Notes: Width of clear opening is 29" (32" min). State: 1133B.2.2, 1133B.2.3 Federal: 4.13.5
8 - 40 Door/Gate Priority: 1 Enlarge door opening \$3,500 Notes: Width of clear opening is 29" (32" min). State: 1133B.2.2, 1133B.2.3 Federal: 4.13.5
Enlarge door opening \$3,500 Notes: Width of clear opening is 29" (32" min). State: 1133B.2.2, 1133B.2.3 Federal: 4.13.5
Notes: Width of clear opening is 29" (32" min). State: 1133B.2.2, 1133B.2.3 Federal: 4.13.5
State: 1133B.2.2, 1133B.2.3 Federal: 4.13.5
Federal: 4.13.5
A 40.04 do an alagan
Adjust door closer \$100
Notes: Operating effort is 23 lbs (5 lbs max).
State: 1133B.2.5
Federal: 4.13.11
8 - 41 Door/Gate Priority: 1
Enlarge door opening \$3,500
Notes: Width of clear opening is 29" (32" min).
State: 1133B.2.2, 1133B.2.3
Federal: 4.13.5
Adjust door closer \$100
Notes: The door is jambed and will not open all the way.
State: 1133B.2.5
Federal: 4.13.11
Install or modify permanent room signs \$250
Notes: There is an exit sign but Braille is not provided.
State: -
Federal: 1117B.5.7, 4.30.6

Floor 1		
8 - 42 Door/Gate	Priority: 1	
Enlarge door opening		\$3,500
Notes: Width of clear opening is 29" (32" min).		
State: 1133B.2.2, 1133B.2.3		
Federal: 4.13.5		
Adjust door closer		\$100
Notes: Operating effort is 20 lbs (5 lbs max).		
State: 1133B.2.5		
Federal: 4.13.11		
8 - 43 Door/Gate	Priority: 1	
Enlarge door opening		\$3,500
Notes: Width of clear opening is 29" (32" min).		
State: 1133B.2.2, 1133B.2.3		
Federal: 4.13.5		
Adjust door closer		\$100
Notes: Operating effort is 10 lbs (5 lbs max).		
State: 1133B.2.5		
Federal: 4.13.11		
Install or modify permanent room signs		\$250
Notes: There is an exit sign but Braille is not provided.		
State: -		
Federal: 1117B.5.7, 4.30.6		
8 - 44 Door/Gate	Priority: 1	
Enlarge door opening		\$3,500
Notes: Width of clear opening is 29" (32" min).		
State: 1133B.2.2, 1133B.2.3		
Federal: 4.13.5		
Adjust door closer		\$100
Notes: Operating effort is 19 lbs (5 lbs max).		
State: 1133B.2.5		
Federal: 4.13.11		

Floor 1		
8 - 45 Door/Gate	Priority: 1	
Enlarge door opening	•	\$3,500
Notes: Width of clear opening is 29" (32" min).		· ·
State: 1133B.2.2, 1133B.2.3		
Federal: 4.13.5		
Adjust door closer		\$100
Notes: Operating effort is 11 lbs (5 lbs max).		
State: 1133B.2.5		
Federal: 4.13.11		
Install or modify permanent room signs		\$250
Notes: There is an exit sign but Braille is not provided.		
State: -		
Federal: 1117B.5.7, 4.30.6		
8 - 46 Door/Gate	Priority: 1	
Enlarge door opening		\$3,500
Notes: Width of clear opening is 29" (32" min).		
State: 1133B.2.2, 1133B.2.3		
Federal: 4.13.5		
Adjust door closer		\$100
Notes: Operating effort is 29 lbs (5 lbs max).		
State: 1133B.2.5		
Federal: 4.13.11		
Install or modify permanent room signs		\$250
Notes: There is an exit sign but Braille is not provided.		
State: -		
Federal: 1117B.5.7, 4.30.6		
8 - 47 Door/Gate	Priority: 2	
Enlarge door opening		\$3,500
Notes: Width of clear opening is 30" (32" min).		
State: 1133B.2.2, 1133B.2.3		
Federal: 4.13.5		
Adjust door closer		\$100
Notes: Operating effort is 25 lbs (5 lbs max).		
State: 1133B.2.5		
Federal: 4.13.11		

State 1133B.2.5 Federal: 4.13.1	Floor 1		
Sample S		Priority: 2	
Notes: Width of clear opening is 30" (32" min). State: 1133B.2.2, 1133B.2.3 Federal: 4.13.5 8 - 49 Door/Gate Priority: 2 Enlarge door opening \$3,500 Notes: Width of clear opening is 30" (32" min). State: 1133B.2.2, 1133B.2.3 Federal: 4.13.5 Adjust door closer \$100 Notes: Door is locked. State: 1133B.2.5 Federal: 4.13.11 8 - 50 Door/Gate Priority: 2 Enlarge door opening \$3,500 Notes: Width of clear opening is 30" (32" min). State: 1133B.2.2, 1133B.2.3 Federal: 4.13.5 Adjust door closer Priority: 2 Enlarge door opening \$3,500 Notes: Width of clear opening is 30" (32" min). State: 1133B.2.2, 1133B.2.3 Federal: 4.13.5 Adjust door closer \$100 Notes: Operating effort is 29 lbs (5 lbs max). State: 1133B.2.5 Federal: 4.13.11 8 - 51 Door/Gate Priority: 2 Enlarge door opening \$3,500 Notes: Width of clear opening is 29" (32" min). State: 1133B.2.5 Federal: 4.13.5 Adjust door closer \$100 Notes: Operating effort is 25 lbs (5 lbs max). State: 1133B.2.5 Federal: 4.13.5 Adjust door closer \$100 Notes: Operating effort is 25 lbs (5 lbs max). State: 1133B.2.5 Federal: 4.13.5 Adjust door closer \$100 Notes: Operating effort is 25 lbs (5 lbs max). State: 1133B.2.5 Federal: 4.13.11 Install or modify permanent room signs \$250 Notes: There is an exit sign but Braille is not provided.		•	\$3,500
State: 1133B.2.2, 1133B.2.3 Federal: 4.13.5 8-49 Door/Gate Priority:2 Enlarge door opening \$3,500 Notes: Width of clear opening is 30" (32" min). State: 1133B.2.2, 1133B.2.3 Federal: 4.13.5 Adjust door closer \$100 Notes: Door is locked. State: 1133B.2.5 Federal: 4.13.11 8-50 Door/Gate Priority:2 Enlarge door opening \$3,500 Notes: Width of clear opening is 30" (32" min). State: 1133B.2.2, 1133B.2.3 Federal: 4.13.5 Adjust door closer \$100 Notes: Operating effort is 29 lbs (5 lbs max). State: 1133B.2.5 Federal: 4.13.11 8-51 Door/Gate Priority:2 Enlarge door opening \$3,500 Notes: Width of clear opening is 29" (32" min). State: 1133B.2.2, 1133B.2.3 Federal: 4.13.5 Adjust door closer \$100 Notes: Operating effort is 25 lbs			. ,
Federal: 4.13.5 8 - 49 Door/Gate Priority: 2 Enlarge door opening \$3,500 Notes: Width of clear opening is 30" (32" min). State: 1133B.2.2, 1133B.2.3 Federal: 4.13.5 Adjust door closer \$100 Notes: Door is locked. State: 1133B.2.5 Federal: 4.13.11 8 - 50 Door/Gate Priority: 2 Enlarge door opening \$3,500 Notes: Width of clear opening is 30" (32" min). State: 1133B.2.2, 1133B.2.3 Federal: 4.13.5 Adjust door closer \$100 Notes: Operating effort is 29 lbs (5 lbs max). State: 1133B.2.5 Federal: 4.13.11 8 - 51 Door/Gate Priority: 2 Enlarge door opening \$3,500 Notes: Width of clear opening is 29" (32" min). State: 1133B.2.2, 1133B.2.3 Federal: 4.13.5 Adjust door closer \$100 Notes: O			
Sa,500	·		
Notes: Width of clear opening is 30" (32" min). State: 1133B.2.2, 1133B.2.3 Federal: 4.13.5 Adjust door closer \$100 Notes: Door is locked. State: 1133B.2.5 Federal: 4.13.11 8 - 50 Door/Gate Priority: 2 Enlarge door opening \$3,500 Notes: Width of clear opening is 30" (32" min). State: 1133B.2.2, 1133B.2.3 Federal: 4.13.5 Adjust door closer \$100 Notes: Operating effort is 29 lbs (5 lbs max). State: 1133B.2.5 Federal: 4.13.11 8 - 51 Door/Gate Priority: 2 Enlarge door opening \$3,500 Notes: Width of clear opening is 29" (32" min). State: 1133B.2.2, 1133B.2.3 Federal: 4.13.5 Adjust door closer \$100 Notes: Operating effort is 25 lbs (5 lbs max). State: 1133B.2.5 Federal: 4.13.11 Install or modify permanent room signs \$250 Notes:	8 - 49 Door/Gate	Priority: 2	
State: 1133B.2.2, 1133B.2.3 Federal: 4.13.5 Adjust door closer \$100 Notes: Door is locked. State: 1133B.2.5 Federal: 4.13.11 8 - 50 Door/Gate Priority:2 Enlarge door opening \$3,500 Notes: Width of clear opening is 30" (32" min). State: 1133B.2.2, 1133B.2.3 Federal: 4.13.5 Adjust door closer \$100 Notes: Operating effort is 29 lbs (5 lbs max). State: 1133B.2.5 Federal: 4.13.11 8 - 51 Door/Gate Priority:2 Enlarge door opening \$3,500 Notes: Width of clear opening is 29" (32" min). State: 1133B.2.2, 1133B.2.3 Federal: 4.13.5 Adjust door closer \$100 Notes: Operating effort is 25 lbs (5 lbs max). State: 1133B.2.5 Federal: 4.13.11 Install or modify permanent room signs \$250 Notes: There is an exit sign but Braille is not provided.	Enlarge door opening		\$3,500
Federal: 4.13.5 Adjust door closer \$100 Notes: Door is locked. State: 1133B.2.5 Federal: 4.13.11 8 - 50 Door/Gate Priority:2 Enlarge door opening \$3,500 Notes: Width of clear opening is 30" (32" min). State: 1133B.2.2, 1133B.2.3 Federal: 4.13.5 Adjust door closer \$100 Notes: Operating effort is 29 lbs (5 lbs max). State: 1133B.2.5 Federal: 4.13.11 8 - 51 Door/Gate Priority:2 Enlarge door opening \$3,500 Notes: Width of clear opening is 29" (32" min). State: 1133B.2.2, 1133B.2.3 Federal: 4.13.5 Adjust door closer \$100 Notes: Operating effort is 25 lbs (5 lbs max). State: 1133B.2.5 Federal: 4.13.11 Install or modify permanent room signs \$250 Notes: There is an exit sign but Braille is	Notes: Width of clear opening is 30" (32" min).		
Adjust door closer \$100 Notes: Door is locked. State: 1133B.2.5 Federal: 4.13.11 8 - 50 Door/Gate Priority: 2 Enlarge door opening \$3,500 Notes: Width of clear opening is 30" (32" min). State: 1133B.2.2, 1133B.2.3 Federal: 4.13.5 Adjust door closer \$100 Notes: Operating effort is 29 lbs (5 lbs max). State: 1133B.2.5 Federal: 4.13.11 8 - 51 Door/Gate Priority: 2 Enlarge door opening \$3,500 Notes: Width of clear opening is 29" (32" min). State: 1133B.2.2, 1133B.2.3 Federal: 4.13.5 Adjust door closer \$100 Notes: Operating effort is 25 lbs (5 lbs max). State: 1133B.2.5 Federal: 4.13.11 Install or modify permanent room signs \$250 Notes: There is an exit sign but Braille is not provided.	State: 1133B.2.2, 1133B.2.3		
Notes: Door is locked. State: 1133B.2.5 Federal: 4.13.11 8 - 50 Door/Gate Priority: 2 Enlarge door opening \$3,500 Notes: Width of clear opening is 30" (32" min). State: 1133B.2.2, 1133B.2.3 Federal: 4.13.5 Adjust door closer \$100 Notes: Operating effort is 29 lbs (5 lbs max). State: 1133B.2.5 Federal: 4.13.11 8 - 51 Door/Gate Priority: 2 Enlarge door opening \$3,500 Notes: Width of clear opening is 29" (32" min). State: 1133B.2.2, 1133B.2.3 Federal: 4.13.5 Adjust door closer \$100 Notes: Width of clear opening is 29" (32" min). State: 1133B.2.2, 1133B.2.3 Federal: 4.13.5 Adjust door closer \$100 Notes: Operating effort is 25 lbs (5 lbs max). State: 1133B.2.5 Federal: 4.13.11 Install or modify permanent room signs \$250 Notes: There is an exit sign but Braille is not provided. State: -	Federal: 4.13.5		
State: 1133B.2.5 Federal: 4.13.11 8 - 50 Door/Gate Priority: 2 Enlarge door opening \$3,500 Notes: Width of clear opening is 30" (32" min). State: 1133B.2.2, 1133B.2.3 Federal: 4.13.5 Adjust door closer \$100 Notes: Operating effort is 29 lbs (5 lbs max). State: 1133B.2.5 Federal: 4.13.11 8 - 51 Door/Gate Priority: 2 Enlarge door opening \$3,500 Notes: Width of clear opening is 29" (32" min). State: 1133B.2.2, 1133B.2.3 Federal: 4.13.5 Adjust door closer \$100 Notes: Operating effort is 25 lbs (5 lbs max). State: 1133B.2.5 Federal: 4.13.11 Install or modify permanent room signs \$250 Notes: There is an exit sign but Braille is not provided. State: -	Adjust door closer		\$100
Federal: 4.13.11 8 - 50 Door/Gate Priority: 2 Enlarge door opening \$3,500 Notes: Width of clear opening is 30" (32" min). State: 1133B.2.2, 1133B.2.3 Federal: 4.13.5 Adjust door closer \$100 Notes: Operating effort is 29 lbs (5 lbs max). State: 1133B.2.5 Federal: 4.13.11 8 - 51 Door/Gate Priority: 2 Enlarge door opening \$3,500 Notes: Width of clear opening is 29" (32" min). State: 1133B.2.2, 1133B.2.3 Federal: 4.13.5 Adjust door closer \$100 Notes: Operating effort is 25 lbs (5 lbs max). State: 1133B.2.5 Federal: 4.13.11 Install or modify permanent room signs \$250 Notes: There is an exit sign but Braille is not provided. State: -	Notes: Door is locked.		
8 - 50 Door/Gate Priority: 2 Enlarge door opening \$3,500 Notes: Width of clear opening is 30" (32" min). State: 1133B.2.2, 1133B.2.3 Federal: 4.13.5 Adjust door closer \$100 Notes: Operating effort is 29 lbs (5 lbs max). State: 1133B.2.5 Federal: 4.13.11 8 - 51 Door/Gate Priority: 2 Enlarge door opening \$3,500 Notes: Width of clear opening is 29" (32" min). State: 1133B.2.2, 1133B.2.3 Federal: 4.13.5 Adjust door closer \$100 Notes: Operating effort is 25 lbs (5 lbs max). State: 1133B.2.5 Federal: 4.13.11 Install or modify permanent room signs \$250 Notes: There is an exit sign but Braille is not provided. State: -	State: 1133B.2.5		
Enlarge door opening \$3,500 Notes: Width of clear opening is 30" (32" min). State: 1133B.2.2, 1133B.2.3 Federal: 4.13.5 Adjust door closer \$100 Notes: Operating effort is 29 lbs (5 lbs max). State: 1133B.2.5 Federal: 4.13.11 8 - 51 Door/Gate Priority: 2 Enlarge door opening \$3,500 Notes: Width of clear opening is 29" (32" min). State: 1133B.2.2, 1133B.2.3 Federal: 4.13.5 Adjust door closer \$100 Notes: Operating effort is 25 lbs (5 lbs max). State: 1133B.2.5 Federal: 4.13.1 Install or modify permanent room signs \$250 Notes: There is an exit sign but Braille is not provided. State: -	Federal: 4.13.11		
Notes: Width of clear opening is 30" (32" min). State: 1133B.2.2, 1133B.2.3 Federal: 4.13.5 Adjust door closer \$100 Notes: Operating effort is 29 lbs (5 lbs max). State: 1133B.2.5 Federal: 4.13.11 8 - 51 Door/Gate Priority:2 Enlarge door opening \$3,500 Notes: Width of clear opening is 29" (32" min). State: 1133B.2.2, 1133B.2.3 Federal: 4.13.5 Adjust door closer \$100 Notes: Operating effort is 25 lbs (5 lbs max). State: 1133B.2.5 Federal: 4.13.11 Install or modify permanent room signs \$250 Notes: There is an exit sign but Braille is not provided. State: -	8 - 50 Door/Gate	Priority: 2	
State: 1133B.2.2, 1133B.2.3 Federal: 4.13.5 Adjust door closer \$100 Notes: Operating effort is 29 lbs (5 lbs max). State: 1133B.2.5 Federal: 4.13.11 8 - 51 Door/Gate Priority: 2 Enlarge door opening \$3,500 Notes: Width of clear opening is 29" (32" min). State: 1133B.2.2, 1133B.2.3 Federal: 4.13.5 Adjust door closer \$100 Notes: Operating effort is 25 lbs (5 lbs max). State: 1133B.2.5 Federal: 4.13.11 Install or modify permanent room signs \$250 Notes: There is an exit sign but Braille is not provided. State: -	Enlarge door opening		\$3,500
Federal: 4.13.5 Adjust door closer \$100 Notes: Operating effort is 29 lbs (5 lbs max). State: 1133B.2.5 Federal: 4.13.11 8 - 51 Door/Gate Priority: 2 Enlarge door opening \$3,500 Notes: Width of clear opening is 29" (32" min). State: 1133B.2.2, 1133B.2.3 Federal: 4.13.5 Adjust door closer \$100 Notes: Operating effort is 25 lbs (5 lbs max). State: 1133B.2.5 Federal: 4.13.11 Install or modify permanent room signs \$250 Notes: There is an exit sign but Braille is not provided. State: -	Notes: Width of clear opening is 30" (32" min).		
Adjust door closer \$100 Notes: Operating effort is 29 lbs (5 lbs max). State: 1133B.2.5 Federal: 4.13.11 8 - 51 Door/Gate Priority: 2 Enlarge door opening \$3,500 Notes: Width of clear opening is 29" (32" min). State: 1133B.2.2, 1133B.2.3 Federal: 4.13.5 Adjust door closer \$100 Notes: Operating effort is 25 lbs (5 lbs max). State: 1133B.2.5 Federal: 4.13.11 Install or modify permanent room signs \$250 Notes: There is an exit sign but Braille is not provided. State: -	State: 1133B.2.2, 1133B.2.3		
Notes: Operating effort is 29 lbs (5 lbs max). State: 1133B.2.5 Federal: 4.13.11 8 - 51 Door/Gate Priority: 2 Enlarge door opening \$3,500 Notes: Width of clear opening is 29" (32" min). State: 1133B.2.2, 1133B.2.3 Federal: 4.13.5 Adjust door closer \$100 Notes: Operating effort is 25 lbs (5 lbs max). State: 1133B.2.5 Federal: 4.13.11 Install or modify permanent room signs \$250 Notes: There is an exit sign but Braille is not provided. State: -	Federal: 4.13.5		
State: 1133B.2.5 Federal: 4.13.11 8 - 51 Door/Gate Priority: 2 Enlarge door opening \$3,500 Notes: Width of clear opening is 29" (32" min). State: 1133B.2.2, 1133B.2.3 Federal: 4.13.5 Adjust door closer \$100 Notes: Operating effort is 25 lbs (5 lbs max). State: 1133B.2.5 Federal: 4.13.11 Install or modify permanent room signs \$250 Notes: There is an exit sign but Braille is not provided. State: -	Adjust door closer		\$100
Federal: 4.13.11 8 - 51 Door/Gate Priority: 2 Enlarge door opening \$3,500 Notes: Width of clear opening is 29" (32" min). State: 1133B.2.2, 1133B.2.3 Federal: 4.13.5 Adjust door closer \$100 Notes: Operating effort is 25 lbs (5 lbs max). State: 1133B.2.5 Federal: 4.13.11 Install or modify permanent room signs \$250 Notes: There is an exit sign but Braille is not provided. State: -	Notes: Operating effort is 29 lbs (5 lbs max).		
B - 51 Door/Gate Priority: 2 Enlarge door opening \$3,500 Notes: Width of clear opening is 29" (32" min). State: 1133B.2.2, 1133B.2.3 Federal: 4.13.5 Adjust door closer \$100 Notes: Operating effort is 25 lbs (5 lbs max). State: 1133B.2.5 Federal: 4.13.11 Install or modify permanent room signs \$250 Notes: There is an exit sign but Braille is not provided. State: -	State: 1133B.2.5		
Enlarge door opening \$3,500 Notes: Width of clear opening is 29" (32" min). State: 1133B.2.2, 1133B.2.3 Federal: 4.13.5 Adjust door closer \$100 Notes: Operating effort is 25 lbs (5 lbs max). State: 1133B.2.5 Federal: 4.13.11 Install or modify permanent room signs \$250 Notes: There is an exit sign but Braille is not provided. State: -	Federal: 4.13.11		
Notes: Width of clear opening is 29" (32" min). State: 1133B.2.2, 1133B.2.3 Federal: 4.13.5 Adjust door closer \$100 Notes: Operating effort is 25 lbs (5 lbs max). State: 1133B.2.5 Federal: 4.13.11 Install or modify permanent room signs \$250 Notes: There is an exit sign but Braille is not provided. State: -	8 - 51 Door/Gate	Priority: 2	
State: 1133B.2.2, 1133B.2.3 Federal: 4.13.5 Adjust door closer \$100 Notes: Operating effort is 25 lbs (5 lbs max). State: 1133B.2.5 Federal: 4.13.11 Install or modify permanent room signs \$250 Notes: There is an exit sign but Braille is not provided. State: -	Enlarge door opening		\$3,500
Federal: 4.13.5 Adjust door closer \$100 Notes: Operating effort is 25 lbs (5 lbs max). State: 1133B.2.5 Federal: 4.13.11 Install or modify permanent room signs \$250 Notes: There is an exit sign but Braille is not provided. State: -	Notes: Width of clear opening is 29" (32" min).		
Adjust door closer Notes: Operating effort is 25 lbs (5 lbs max). State: 1133B.2.5 Federal: 4.13.11 Install or modify permanent room signs \$250 Notes: There is an exit sign but Braille is not provided. State: -	State: 1133B.2.2, 1133B.2.3		
Notes: Operating effort is 25 lbs (5 lbs max). State: 1133B.2.5 Federal: 4.13.11 Install or modify permanent room signs \$250 Notes: There is an exit sign but Braille is not provided. State: -	Federal: 4.13.5		
State: 1133B.2.5 Federal: 4.13.11 Install or modify permanent room signs \$250 Notes: There is an exit sign but Braille is not provided. State: -	Adjust door closer		\$100
Federal: 4.13.11 Install or modify permanent room signs \$250 Notes: There is an exit sign but Braille is not provided. State: -	Notes: Operating effort is 25 lbs (5 lbs max).		
Install or modify permanent room signs Notes: There is an exit sign but Braille is not provided. State: -	State: 1133B.2.5		
Notes: There is an exit sign but Braille is not provided. State: -	Federal: 4.13.11		
State: -	Install or modify permanent room signs		\$250
	Notes: There is an exit sign but Braille is not provided.		
Federal: 1117B.5.7, 4.30.6	State: -		
	Federal: 1117B.5.7, 4.30.6		

Floor 1		
8 - 52 Door/Gate	Priority: 2	
Enlarge door opening		\$3,500
Notes: Width of clear opening is 29" (32" min).		
State: 1133B.2.2, 1133B.2.3		
Federal: 4.13.5		
Adjust door closer		\$100
Notes: Operating effort is 19 lbs (5 lbs max).		
State: 1133B.2.5		
Federal: 4.13.11		
8 - 53 Door/Gate	Priority: 2	
Enlarge door opening		\$3,500
Notes: Width of clear opening is 29" (32" min).		
State: 1133B.2.2, 1133B.2.3		
Federal: 4.13.5		
Adjust door closer		\$100
Notes: Operating effort is 20 lbs (5 lbs max).		
State: 1133B.2.5		
Federal: 4.13.11		
Install or modify permanent room signs		\$250
Notes: There is an exit sign but Braille is not provided.		
State: -		
Federal: 1117B.5.7, 4.30.6		
8 - 54 Door/Gate	Priority: 2	
Enlarge door opening		\$3,500
Notes: Width of clear opening is 29" (32" min).		
State: 1133B.2.2, 1133B.2.3		
Federal: 4.13.5		
Adjust door closer		\$100
Notes: Operating effort is 20 lbs (5 lbs max).		
State: 1133B.2.5		
Federal: 4.13.11		

State: 1133B.2.5 Priority: 2
Notes: Width of clear opening is 29" (32" min). State: 1133B.2.2, 1133B.2.3 Federal: 4.13.5 Adjust door closer \$100 Notes: Operating effort is 22 lbs (5 lbs max). State: 1133B.2.5 Federal: 4.13.11 Install or modify permanent room signs \$250 Notes: There is an exit sign but Braille is not provided. State: - Federal: 1117B.5.7, 4.30.6 8 - 56 Door/Gate Priority: 2 Enlarge door opening \$3,500 Notes: Width of clear opening is 29" (32" min). State: 1133B.2.2, 1133B.2.3 Federal: 4.13.5 Adjust door closer \$100 Notes: Operating effort is 29 lbs (5 lbs max). State: 1133B.2.5 Federal: 4.13.11 8 - 57 Door/Gate Priority: 2
State: 1133B.2.2, 1133B.2.3 Federal: 4.13.5 Adjust door closer \$100 Notes: Operating effort is 22 lbs (5 lbs max). State: 1133B.2.5 Federal: 4.13.11 Install or modify permanent room signs \$250 Notes: There is an exit sign but Braille is not provided. State: - Federal: 1117B.5.7, 4.30.6 8 - 56 Door/Gate Priority: 2 Enlarge door opening \$3,500 Notes: Width of clear opening is 29" (32" min). State: 1133B.2.2, 1133B.2.3 Federal: 4.13.5 Adjust door closer \$100 Notes: Operating effort is 29 lbs (5 lbs max). State: 1133B.2.5 Federal: 4.13.11 8 - 57 Door/Gate Priority: 2
Adjust door closer \$100 Notes: Operating effort is 22 lbs (5 lbs max).
Adjust door closer \$100 Notes: Operating effort is 22 lbs (5 lbs max). State: 1133B.2.5 Federal: 4.13.11 Install or modify permanent room signs \$250 Notes: There is an exit sign but Braille is not provided. State: - Federal: 1117B.5.7, 4.30.6 8 - 56 Door/Gate Priority: 2 Enlarge door opening \$3,500 Notes: Width of clear opening is 29" (32" min). State: 1133B.2.2, 1133B.2.3 Federal: 4.13.5 Adjust door closer \$100 Notes: Operating effort is 29 lbs (5 lbs max). State: 1133B.2.5 Federal: 4.13.11 8 - 57 Door/Gate Priority: 2
Notes: Operating effort is 22 lbs (5 lbs max). State: 1133B.2.5 Federal: 4.13.11 Install or modify permanent room signs \$250 Notes: There is an exit sign but Braille is not provided. State: - Federal: 1117B.5.7, 4.30.6 8 - 56 Door/Gate Priority: 2 Enlarge door opening \$3,500 Notes: Width of clear opening is 29" (32" min). State: 1133B.2.2, 1133B.2.3 Federal: 4.13.5 Adjust door closer \$100 Notes: Operating effort is 29 lbs (5 lbs max). State: 1133B.2.5 Federal: 4.13.11 8 - 57 Door/Gate Priority: 2
State: 1133B.2.5 Federal: 4.13.11 Install or modify permanent room signs \$250 Notes: There is an exit sign but Braille is not provided. State: - Federal: 1117B.5.7, 4.30.6 8 - 56 Door/Gate Priority: 2 Enlarge door opening \$3,500 Notes: Width of clear opening is 29" (32" min). State: 1133B.2.2, 1133B.2.3 Federal: 4.13.5 Adjust door closer \$100 Notes: Operating effort is 29 lbs (5 lbs max). State: 1133B.2.5 Federal: 4.13.11 8 - 57 Door/Gate Priority: 2
State Federal: 4.13.11 S - 57 Door/Gate Priority: 2 Priority: 3 Priority: 4 Priority: 4 Priority: 4 Priority: 4 Priority: 4 Priority: 4 Priority: 5 Priority: 6 Priority: 6 Priority: 7 Priority: 7 Priority: 8 Priority: 8 Priority: 8 Priority: 8 Priority: 9 Priority
State: - Federal: 1117B.5.7, 4.30.6 Priority: 2
Notes: There is an exit sign but Braille is not provided. State: - Federal: 1117B.5.7, 4.30.6 8 - 56 Door/Gate Priority: 2 Enlarge door opening \$3,500 Notes: Width of clear opening is 29" (32" min). State: 1133B.2.2, 1133B.2.3 Federal: 4.13.5 Adjust door closer \$100 Notes: Operating effort is 29 lbs (5 lbs max). State: 1133B.2.5 Federal: 4.13.11 8 - 57 Door/Gate Priority: 2
State: - Federal: 1117B.5.7, 4.30.6 8 - 56 Door/Gate Priority: 2 Enlarge door opening \$3,500 Notes: Width of clear opening is 29" (32" min). State: 1133B.2.2, 1133B.2.3 Federal: 4.13.5 Adjust door closer \$100 Notes: Operating effort is 29 lbs (5 lbs max). State: 1133B.2.5 Federal: 4.13.11 8 - 57 Door/Gate Priority: 2
Federal: 1117B.5.7, 4.30.6 8 - 56
8 - 56 Door/Gate Priority: 2 Enlarge door opening \$3,500 Notes: Width of clear opening is 29" (32" min). State: 1133B.2.2, 1133B.2.3 Federal: 4.13.5 Adjust door closer \$100 Notes: Operating effort is 29 lbs (5 lbs max). State: 1133B.2.5 Federal: 4.13.11 8 - 57 Door/Gate Priority: 2
State: 1133B.2.5 Priority: 2
Notes: Width of clear opening is 29" (32" min). State: 1133B.2.2, 1133B.2.3 Federal: 4.13.5 Adjust door closer \$100 Notes: Operating effort is 29 lbs (5 lbs max). State: 1133B.2.5 Federal: 4.13.11 8 - 57 Door/Gate Priority: 2
State: 1133B.2.2, 1133B.2.3 Federal: 4.13.5 Adjust door closer \$100 Notes: Operating effort is 29 lbs (5 lbs max). State: 1133B.2.5 Federal: 4.13.11 8 - 57 Door/Gate Priority: 2
Federal: 4.13.5 Adjust door closer \$100 Notes: Operating effort is 29 lbs (5 lbs max). State: 1133B.2.5 Federal: 4.13.11 8 - 57 Door/Gate Priority: 2
Adjust door closer Notes: Operating effort is 29 lbs (5 lbs max). State: 1133B.2.5 Federal: 4.13.11 8 - 57 Door/Gate \$100 \$100
Notes: Operating effort is 29 lbs (5 lbs max). State: 1133B.2.5 Federal: 4.13.11 8 - 57 Door/Gate Priority: 2
State: 1133B.2.5 Federal: 4.13.11 8 - 57 Door/Gate Priority: 2
Federal: 4.13.11 8 - 57 Door/Gate Priority: 2
8 - 57 Door/Gate Priority: 2
•
Enlarge door opening \$3,500
Notes: Width of clear opening is 29" (32" min).
State: 1133B.2.2, 1133B.2.3
Federal: 4.13.5
Adjust door closer \$100
Notes: Operating effort is 20 lbs (5 lbs max).
State: 1133B.2.5
Federal: 4.13.11
Install or modify permanent room signs \$250
Notes: There is an exit sign but Braille is not provided.
State: -
Federal: 1117B.5.7, 4.30.6

Floor 1		
8 - 58 Door/Gate	Priority: 2	
Enlarge door opening		\$3,500
Notes: Width of clear opening is 29" (32" min).		
State: 1133B.2.2, 1133B.2.3		
Federal: 4.13.5		
Adjust door closer		\$100
Notes: Operating effort is 20 lbs (5 lbs max).		
State: 1133B.2.5		
Federal: 4.13.11		
8 - 59 Door/Gate	Priority: 2	
Enlarge door opening		\$3,500
Notes: Width of clear opening is 29" (32" min).		
State: 1133B.2.2, 1133B.2.3		
Federal: 4.13.5		
Adjust door closer		\$100
Notes: Operating effort is 20 lbs (5 lbs max).		
State: 1133B.2.5		
Federal: 4.13.11		
Install or modify permanent room signs		\$250
Notes: There is an exit sign but Braille is not provided.		
State: -		
Federal: 1117B.5.7, 4.30.6		
8 - 60 Door/Gate	Priority: 2	
Enlarge door opening		\$3,500
Notes: Width of clear opening is 29" (32" min).		
State: 1133B.2.2, 1133B.2.3		
Federal: 4.13.5		
Adjust door closer		\$100
Notes: Operating effort is 28 lbs (5 lbs max).		
State: 1133B.2.5		
Federal: 4.13.11		

Enlarge door opening \$3,50 Notes: Width of clear opening is 29" (32" min). State: 1133B.2.2, 1133B.2.3 Federal: 4.13.5 Adjust door closer \$10 Notes: Operating effort is 22 lbs (5 lbs max). State: 1133B.2.5 Federal: 4.13.11 Install or modify permanent room signs \$25 Notes: There is an exit sign but Braille is not provided. State: -
Notes: Width of clear opening is 29" (32" min). State: 1133B.2.2, 1133B.2.3 Federal: 4.13.5 Adjust door closer \$10 Notes: Operating effort is 22 lbs (5 lbs max). State: 1133B.2.5 Federal: 4.13.11 Install or modify permanent room signs \$25 Notes: There is an exit sign but Braille is not provided.
State: 1133B.2.2, 1133B.2.3 Federal: 4.13.5 Adjust door closer \$10 Notes: Operating effort is 22 lbs (5 lbs max). State: 1133B.2.5 Federal: 4.13.11 Install or modify permanent room signs \$25 Notes: There is an exit sign but Braille is not provided.
Federal: 4.13.5 Adjust door closer \$10 Notes: Operating effort is 22 lbs (5 lbs max). State: 1133B.2.5 Federal: 4.13.11 Install or modify permanent room signs \$25 Notes: There is an exit sign but Braille is not provided.
Adjust door closer Notes: Operating effort is 22 lbs (5 lbs max). State: 1133B.2.5 Federal: 4.13.11 Install or modify permanent room signs \$25 Notes: There is an exit sign but Braille is not provided.
Notes: Operating effort is 22 lbs (5 lbs max). State: 1133B.2.5 Federal: 4.13.11 Install or modify permanent room signs \$25 Notes: There is an exit sign but Braille is not provided.
State: 1133B.2.5 Federal: 4.13.11 Install or modify permanent room signs \$25 Notes: There is an exit sign but Braille is not provided.
Federal: 4.13.11 Install or modify permanent room signs \$25 Notes: There is an exit sign but Braille is not provided.
Install or modify permanent room signs \$25 Notes: There is an exit sign but Braille is not provided.
Notes: There is an exit sign but Braille is not provided.
Ctoto:
State
Federal: 1117B.5.7, 4.30.6
8 - 62 Door/Gate Priority: 2
Enlarge door opening \$3,50
Notes: Width of clear opening is 29" (32" min).
State: 1133B.2.2, 1133B.2.3
Federal: 4.13.5
Adjust door closer \$10
Notes: Operating effort is 21 lbs (5 lbs max).
State: 1133B.2.5
Federal: 4.13.11
8 - 63 Door/Gate Priority: 2
Enlarge door opening \$3,50
Notes: Width of clear opening is 29" (32" min).
State: 1133B.2.2, 1133B.2.3
Federal: 4.13.5
Adjust door closer \$10
Notes: Operating effort is 21 lbs (5 lbs max).
State: 1133B.2.5
Federal: 4.13.11
Install or modify permanent room signs \$25
Notes: There is an exit sign but Braille is not provided.
State: -
Federal: 1117B.5.7, 4.30.6

Floor 1		
8 - 64 Door/Gate	Priority: 2	
Enlarge door opening		\$3,500
Notes: Width of clear opening is 29" (32" min).		
State: 1133B.2.2, 1133B.2.3		
Federal: 4.13.5		
Adjust door closer		\$100
Notes: Operating effort is 18 lbs (5 lbs max).		
State: 1133B.2.5		
Federal: 4.13.11		
8 - 65 Door/Gate	Priority: 2	
Enlarge door opening		\$3,500
Notes: Width of clear opening is 29" (32" min).		
State: 1133B.2.2, 1133B.2.3		
Federal: 4.13.5		
Adjust door closer		\$100
Notes: Operating effort is 19 lbs (5 lbs max).		
State: 1133B.2.5		
Federal: 4.13.11		
Install or modify permanent room signs		\$250
Notes: There is an exit sign but Braille is not provided.		
State: -		
Federal: 1117B.5.7, 4.30.6		
8 - 66 Door/Gate	Priority: 2	
Enlarge door opening		\$3,500
Notes: Width of clear opening is 29" (32" min).		
State: 1133B.2.2, 1133B.2.3		
Federal: 4.13.5		
Adjust door closer		\$100
Notes: Operating effort is 20 lbs (5 lbs max).		
State: 1133B.2.5		
Federal: 4.13.11		

Floor 1		
8 - 67 Door/Gate	Priority: 4	
Enlarge door opening		\$3,500
Notes: Width of clear opening is 29" (32" min).		
State: 1133B.2.2, 1133B.2.3		
Federal: 4.13.5		
Adjust door closer		\$100
Notes: Operating effort is 7 lbs (5 lbs max).		
State: 1133B.2.5		
Federal: 4.13.11		
Replace or adjust door hardware		\$300
Notes: Doorknob requires grasping and twisting.		
State: 1133B.2.5.2		
Federal: 4.13.9		
8 - 68 Door/Gate	Priority: 2	
Enlarge door opening		\$3,500
Notes: Width of clear opening is 27-1/4" (32" min).		
State: 1133B.2.2, 1133B.2.3		
Federal: 4.13.5		
Adjust door closer		\$100
Notes: Operating effort is 17 lbs (5 lbs max).		
State: 1133B.2.5		
Federal: 4.13.11		
8 - 69 Door/Gate	Priority: 2	
Enlarge door opening		\$3,500
Notes: Width of clear opening is 27-1/4" (32" min).		
State: 1133B.2.2, 1133B.2.3		
Federal: 4.13.5		
Adjust door closer		\$100
Notes: Operating effort is 15 lbs (5 lbs max).		
State: 1133B.2.5		
Federal: 4.13.11		

Floor 1		
8 - 70 Door/Gate	Priority: 2	
Enlarge door opening		\$3,500
Notes: Width of clear opening is 27" (32" min).		
State: 1133B.2.2, 1133B.2.3		
Federal: 4.13.5		
Adjust door closer		\$100
Notes: Operating effort is 19 lbs (5 lbs max).		
State: 1133B.2.5		
Federal: 4.13.11		
8 - 71 Door/Gate	Priority: 2	
Enlarge door opening		\$3,500
Notes: Width of clear opening is 27" (32" min).		
State: 1133B.2.2, 1133B.2.3		
Federal: 4.13.5		
Adjust door closer		\$100
Notes: Operating effort is 10 lbs (5 lbs max).		
State: 1133B.2.5		
Federal: 4.13.11		
8 - 72 Door/Gate	Priority: 2	
Enlarge door opening		\$3,500
Notes: Width of clear opening is 27" (32" min).		
State: 1133B.2.2, 1133B.2.3		
Federal: 4.13.5		
Adjust door closer		\$100
Notes: Operating effort is 16 lbs (5 lbs max).		
State: 1133B.2.5		
Federal: 4.13.11		
8 - 73 Door/Gate	Priority: 2	
Enlarge door opening		\$3,500
Notes: Width of clear opening is 27" (32" min).		
State: 1133B.2.2, 1133B.2.3		
Federal: 4.13.5		
Adjust door closer		\$100
Notes: Operating effort is 20 lbs (5 lbs max).		
Notes: Operating effort is 20 lbs (5 lbs max). State: 1133B.2.5		

10 <u>- 1</u>	Drinking Fountain	Priority: 3
	wing walls or textured floor surface	\$750
Notes:	Drinking fountain is not located in an alcove. P	Provide winged walls.
State:	1115B.4.6 #3	
Federal:	4.15.5	
Replace	or reposition drinking fountain	\$3,500
Notes:	Height is 26-3/4" (27" min).	
State:	1115B.4.6 #2	
Federal:	4.15.5	
10 - 3	Drinking Fountain	Priority: 3
Replace	or reposition drinking fountain	\$3,500
Notes:	Depth is 13" (18" min). "Hi-lo" fountain is not p	rovided.
State:	1115B.4.6 #1, 1117B.4.6 #2	
Federal:	4.1.6, 4.15.5	
10 - 4	Drinking Fountain	Priority: 3
Replace	or reposition drinking fountain	\$3,500
Notes:	Depth is 13" (18" min). "Hi-lo" fountain is not p max).	provided. Bubbler height is 37" (36"
State:	1115B.4.6 #1, 1115B.4.6 #4, 1117B.4.6 #2	
Federal:	4.1.6, 4.15.2, 4.15.5	
10 - 5	Drinking Fountain	Priority: 3
	or reposition drinking fountain	\$3,500
Notes:	Depth is 13" (18" min). "Hi-lo" fountain is not p max). Water control is broken.	provided. Bubbler height is 37" (36"
State:	1115B.4.6 #1, 1115B.4.6 #4, 1117B.4.6 #2	
Federal:	4.1.6, 4.15, 4.15.2, 4.15.5	
10 - 6	Drinking Fountain	Priority: 3
Replace	or reposition drinking fountain	\$3,500
Notes:	Depth is 12-3/4" (18" min). "Hi-lo" fountain is n max).	not provided. Bubbler height is 37" (36
State:	1115B.4.6 #1, 1115B.4.6 #4, 1117B.4.6 #2	
Federal:	4.1.6, 4.15.2, 4.15.5	
Replace	or adjust water controls	\$500
Notes:	Control requires grasping and twisting.	
State:	1115B.4.6 #4	
	4.15.4	

13 - 1	Elevator	Priority: 1
	elevator	\$200,000
Notes:	Width of car is 57" (68" min). Car depth is	
State:	1103B.1, 1116B.1.8	,
	4.10.1, 4.10.9	
	r modify handrails	\$0
Notes:	Handrails are not provided.	
State:	1116B.1.11	
Federal	-	
Adjust (elevator controls and labeling	\$0
Notes:	Car control is 61" (54" max) above the fir min) above the finished floor.	nished floor. Emergency control is 33" (35
State:	1116B.1.8	
Federal	4.10.12 #3	
Adjust (or provide elevator signals and indicato	ors \$0
Notes:	Audible warning devices are not provided	d.
State:	1116B.1.13	
Federal	4.10.4	
Adjust (or provide elevator signals and indicato	rs \$0
Notes:	Hallway lanterns are not provided.	
State:	1116B.1.13	
Federal	4.10.4 #1, 4.10.4 #2, 4.10.4 #3	
Adjust (elevator operation	\$0
Notes:	Door remains fully open for 4 seconds (5 opening sensors are not provided.	seconds min). Optical, automatic door-
State:	1116B.1.5, 1116B.1.7	
Federal		
16 - 1	Transaction Counter	Priority: 2
Provide	an accessible counter	\$4,000
Notes:	Transaction counter is 36-1/2" (28" to 34	" max) above the finished floor.
State:	1122B.5	
Federal	4.32.4	
16 - 2	Transaction Counter	Priority: 2
Provide	an accessible counter	\$4,000
Notes:	Transaction counter is 35-3/4" (28" to 34	" max) above the finished floor.
State:	1122B.5	
Federal	4.32.4	

Floor 1	
18 - 1 Room	Priority:4
Reposition controls and outlets	\$250
Notes: Light switch is 54" (36" to 48" max) abov	e the finished floor.
State: 1117B.6 #5.5.2	
Federal: 4.27.3	
18 - 2 Room	Priority: 4
Reposition controls and outlets	\$250
Notes: In the Green Room, light switch is 53-1/2	2" (36" to 48" max) above the finished floor.
State: 1117B.6 #5.5.2	
Federal: 4.27.3	
18 - 3 Room	Priority:4
Reposition controls and outlets	\$250
Notes: In the V.I.P. Room, light switch is 53" (36	6" to 48" max) above the finished floor.
State: 1117B.6 #5.5.2	
Federal: 4.27.3	

Floor 1 19 - 1 Multiple User Restroom Priority: 4 Install sign Notes: California required signage is centered 67-1/2" (60" req) above the finise	
Install sign	
	\$100
Lower signage.	shed floor.
State: 1115B.6	
Federal: 4.30.4	
Install sign	\$250
Notes: Federal required signage is not provided on the latch side of the door. Symbol of Accessibility is not provided.	International
State: 1115B.6, 1117B.5.1 #1, 1117B.5.5 #3, 1117B.5.8.1.2 Federal: 4.30.4	
Increase or provide maneuvering or clear floor area	\$2,500
Notes: Clear space of 29" (44" min) is provided throughout the restroom. Turn 29" (60" min).	ing area is
State: 1115B.3.1 #1, 1115B.3.1 #4.5	
Federal: 4.17.1, 4.23.3	
Replace or reposition dispensers or mirrors	\$200
Notes: Mirror is mounted so bottom of reflecting surface is 48" (40" max) above floor.	e the finished
State: 1115B.8.1	
Federal: 4.19.6	
Replace or reposition dispensers or mirrors	\$500
Notes: Towel dispenser is 55" (40" max) and sanitary napkin dispenser is 56" above the finished floor.	(40" max)
State: 1115B.8.3	
Federal: 4.23.7	
Modify lavatory/counter clearances	\$1,500
Notes: Lavatory next to wall has 14" (18" min) between wall and center of fixtu	ıre.
State: 1115B.4.3 #2	
Federal: -	
Replace or adjust water controls	\$500
Notes: Water valve requires grasping and twisting.	
State: 1115B.8.3	
Federal: 4.19.5, 4.27.4	
Insulate water lines	\$100
Notes: Hot water pipe is not insulated.	
State: 1115B.4.3 #4	
Federal: 4.19.4	

19 - 1	Multiple User Restroom Pr	iority: 4
	on controls and outlets	\$250
Notes:	Light switch is 53" (36" to 48" max) above the finished floor. x 48" is not provided in front of light switch.	Clear floor space of 30
State:	1117B.6 #2, 1117B.6 #5	
Federal:	4.2.4.2	
Provide	or replace stall door hardware	\$200
Notes:	Stall door do not have U-shaped handle on the front or back closing.	c. Stall door is not self-
State:	1115B.3.1 #4.5	
Federal:	4.13.9	
Modify s	tall partitions and doors	\$800
Notes:	Door width is 24-1/2" (32" min) for end-entry stall.	
State:	1115B.3.1 #4.4	
Federal:	-	
Replace	or reposition fixtures	\$1,000
Notes:	Space from the wall to the centerline of the toilet is 15-1/2" ((18" req).
State:	1115B.7.1.3	
Federal:	4.17.3	
Modify s	tall partitions and doors	\$500
Notes:	Space from the edge of the toilet to the wall is 11" (32" min)	•
State:	1115B.4.1 #1	
Federal:	4.17.3	
Modify s	tall partitions and doors	\$500
Notes:	Space in front of the toilet is 41" (48" min).	
State:	1115B.3.1 #4.1	
Federal:	4.17.3	
Modify s	tall partitions and doors	\$500
Notes:	Stall width is 33-1/2" (60" min).	
State:	-	
Federal:	4.17.3	
Repositi	on toilet flush controls	\$750
Notes:	Flush control is not located on the wide side.	
State:	1115B.4.1 #5	
Federal:	4.16.5	

Floor 1		
19 - 1	Multiple User Restroom Priority: 4	
Replace	or reposition dispensers or mirrors	\$100
Notes:	Seat cover dispenser is 57-1/2" (40" max) above the finished floor.	
State:	1115B.8.3	
Federal:	4.23.7	
Replace	or modify grab bars	\$700
Notes:	Grab bars are not provided.	
State:	1115B.4.1 #3, 1115B.4.1 #3.1, 1115B.4.1 #3.2, 1115B.7.1, 1115B.7.2 #4, 1115B.7.2 #5, 1115B.7.3	
Federal:	4.17.6	

Floor	1	
	Multiple User Restroom	Priority: 4
Install s	•	\$100
Notes:	California required signage is centered 67-1/2" (60" re Lower signage.	q) above the finished floor.
State:	1115B.6	
Federal	: 4.30.4	
Install s	sign	\$250
Notes:	Federal required signage is not provided on the latch s Symbol of Accessibility is not provided.	side of the door. International
State: Federal	1115B.6, 1117B.5.1 #1, 1117B.5.5 #3, 1117B.5.8.1.2 : 4.30.4	
Increas	e or provide maneuvering or clear floor area	\$2,500
Notes:	Clear space of 20" (44" min) is provided throughout th 20" (60" min).	e restroom. Turning area is
State:	1115B.3.1 #1, 1115B.3.1 #4.5	
Federal	: 4.17.1, 4.23.3	
Replace	e or reposition dispensers or mirrors	\$200
Notes:	Mirror is mounted so bottom of reflecting surface is 48 floor.	" (40" max) above the finished
State:	1115B.8.1	
Federal	: 4.19.6	
Replace	e or reposition dispensers or mirrors	\$250
Notes:	Towel dispenser is 52" (40" max) above the finished fl	oor.
State:	1115B.8.3	
Federal	: 4.23.7	
Replace	e or adjust water controls	\$500
Notes:	Water valve requires grasping and twisting.	
State:	1115B.8.3	
Federal	: 4.19.5, 4.27.4	
Insulate	e water lines	\$100
Notes:	Hot water pipe is not insulated.	
State:	1115B.4.3 #4	
Federal	: 4.19.4	
Reposit	tion controls and outlets	\$250
Notes:	Light switch is 53" (36" to 48" max) above the finished x 48" is not provided in front of light switch.	floor. Clear floor space of 30"
State:	1117B.6 #2, 1117B.6 #5	
Federal	: 4.2.4.2	

Floor 1	
19 - 2 Multiple User Restroom Priority: 4	
Provide or replace stall door hardware	\$100
Notes: Stall door is not self-closing.	
State: 1115B.3.1 #4.5	
Federal: -	
Modify stall partitions and doors	\$800
Notes: Door width is 24" (32" min) for end-entry stall.	
State: 1115B.3.1 #4.4	
Federal: -	
Modify stall partitions and doors	\$500
Notes: Space from the edge of the toilet to the wall is 11" (32" min).	
State: 1115B.4.1 #1	
Federal: 4.17.3	
Modify stall partitions and doors	\$500
Notes: Space in front of the toilet is 43" (48" min).	
State: 1115B.3.1 #4.1	
Federal: 4.17.3	
Modify stall partitions and doors	\$500
Notes: Stall width is 33-1/2" (60" min).	
State: -	
Federal: 4.17.3	
Reposition toilet flush controls	\$750
Notes: Flush control is not located on the wide side.	
State: 1115B.4.1 #5	
Federal: 4.16.5	
Replace or reposition dispensers or mirrors	\$100
Notes: Seat cover dispenser is 57" (40" max) above the finished floor.	
State: 1115B.8.3	
Federal: 4.23.7	
Replace or modify grab bars	\$700
Notes: Grab bars are not provided.	
State: 1115B.4.1 #3, 1115B.4.1 #3.1, 1115B.4.1 #3.2, 1115B.7.1, 1115B.7	.2 #4,
1115B.7.2 #5, 1115B.7.3	
Federal: 4.17.6	

Floor 1		
19 - 2	Multiple User Restroom	Priority: 4
Modify I	avatory/counter clearances	\$3,500
Notes:		28" (29" min) high. Space under the bowl is he front edge. Lavatory next to wall has 13-fixture.
State:	1115B.4.3 #2	
Federal:	4.19.2	

Floor 1			
	lultiple User Restroom	Priority: 2	
Install sig	•	•	\$100
	California required signage is centered 67-1/2" (60" req) Lower signage.	above the finished flo	or.
State:	1115B.6		
Federal:	4.30.4		
Install sig			\$250
	Federal required signage is not provided on the latch sic Symbol of Accessibility is not provided.	le of the door. Interna	tional
State:	1115B.6, 1117B.5.1 #1, 1117B.5.5 #3, 1117B.5.8.1.2		
Federal:	4.30.4		
	or reposition dispensers or mirrors		\$200
	Mirror is mounted so bottom of reflecting surface is 51" (floor.	(40" max) above the fi	nished
State:	1115B.8.1		
Federal:	4.19.6		
Replace of	or reposition dispensers or mirrors		\$250
Notes:	Towel dispenser is 45" (40" max) above the finished floo	or.	
State:	1115B.8.3		
Federal:	4.23.7		
Provide o	r replace stall door hardware		\$100
Notes:	Stall door does not have U-shaped handle on the back.		
State:	1115B.3.1 #4.5		
Federal:	4.13.9		
Modify st	all partitions and doors		\$500
Notes:	Space from the edge of the toilet to the wall is 15" (32" r	nin).	
State:	1115B.4.1 #1		
Federal:	4.17.3		
Modify st	all partitions and doors		\$500
Notes:	Stall width is 36-1/2" (60" min).		
State:	-		
Federal:	4.17.3		
Reposition	n toilet flush controls		\$750
Notes:	Flush control is not located on the wide side.		
State:	1115B.4.1 #5		
Federal:	4.16.5		

Floor 1		
19 - 3	Multiple User Restroom	Priority: 2
Replace	or reposition dispensers or mirrors	\$100
Notes:	Seat cover dispenser is 56-1/2" (40" max) above the finis	hed floor.
State:	1115B.8.3	
Federal:	4.23.7	
Replace	or modify grab bars	\$700
Notes:	Bars are mounted 39" (33" req) above the finished floor. If provided. Side grab bar is positioned so the front end is a the back wall.	
State:	1115B.4.1 #3, 1115B.4.1 #3.1, 1115B.4.1 #3.2	
Federal:	4.17.6	
Replace	or reposition fixtures	\$1,000
Notes:	Space from the wall to the centerline of the toilet is 14-1/2	2" (18" req).
State:	1115B.7.1.3	
Federal:	4.17.3	

19 - 4	Multiple User Restroom Pr	iority: 2
Install si		\$100
Notes:	California required signage is centered 67-1/2" (60" req) about Lower signage.	ove the finished floor.
State:	1115B.6	
Federal:	4.30.4	
Install si	gn	\$250
Notes:	Federal required signage is not provided on the latch side of Symbol of Accessibility is not provided.	f the door. International
State: Federal:	1115B.6, 1117B.5.1 #1, 1117B.5.5 #3, 1117B.5.8.1.2 4.30.4	
Replace	or reposition dispensers or mirrors	\$200
Notes:	Mirror is mounted so bottom of reflecting surface is 51" (40" floor.	max) above the finished
State:	1115B.8.1	
Federal:	4.19.6	
Replace	or reposition dispensers or mirrors	\$750
Notes:	Towel dispenser is 41" (40" max), soap dispenser is 40-1/4' napkin dispenser is 55-1/2" (40" max) above the finished flo	,
~····		
State:	1115B.8.3	
State: Federal:		
Federal:		\$100
Federal:	4.23.7	\$100
Federal: Provide	4.23.7 or replace stall door hardware	\$100
Federal: Provide Notes:	4.23.7 or replace stall door hardware Stall door does not have U-shaped handle on the back. 1115B.3.1 #4.5	\$100
Federal: Provide Notes: State: Federal:	4.23.7 or replace stall door hardware Stall door does not have U-shaped handle on the back. 1115B.3.1 #4.5	·
Federal: Provide Notes: State: Federal:	4.23.7 or replace stall door hardware Stall door does not have U-shaped handle on the back. 1115B.3.1 #4.5 4.13.9	\$100 \$500
Federal: Provide Notes: State: Federal: Modify s	4.23.7 or replace stall door hardware Stall door does not have U-shaped handle on the back. 1115B.3.1 #4.5 4.13.9 stall partitions and doors	·
Federal: Provide Notes: State: Federal: Modify s Notes:	or replace stall door hardware Stall door does not have U-shaped handle on the back. 1115B.3.1 #4.5 4.13.9 stall partitions and doors Space from the edge of the toilet to the wall is 9" (32" min). 1115B.4.1 #1	·
Federal: Provide Notes: State: Federal: Modify s Notes: State: Federal:	or replace stall door hardware Stall door does not have U-shaped handle on the back. 1115B.3.1 #4.5 4.13.9 stall partitions and doors Space from the edge of the toilet to the wall is 9" (32" min). 1115B.4.1 #1	\$500
Federal: Provide Notes: State: Federal: Modify s Notes: State: Federal:	or replace stall door hardware Stall door does not have U-shaped handle on the back. 1115B.3.1 #4.5 4.13.9 Itall partitions and doors Space from the edge of the toilet to the wall is 9" (32" min). 1115B.4.1 #1 4.17.3	\$500 \$1,000
Federal: Provide Notes: State: Federal: Modify s Notes: State: Federal:	or replace stall door hardware Stall door does not have U-shaped handle on the back. 1115B.3.1 #4.5 4.13.9 Itall partitions and doors Space from the edge of the toilet to the wall is 9" (32" min). 1115B.4.1 #1 4.17.3 or reposition fixtures	\$500 \$1,000
Federal: Provide Notes: State: Federal: Modify s Notes: State: Federal: Replace Notes:	or replace stall door hardware Stall door does not have U-shaped handle on the back. 1115B.3.1 #4.5 4.13.9 Stall partitions and doors Space from the edge of the toilet to the wall is 9" (32" min). 1115B.4.1 #1 4.17.3 or reposition fixtures Space from the wall to the centerline of the toilet is 16" (18" 1115B.7.1.3	\$500 \$1,000
Federal: Provide Notes: State: Federal: Modify s Notes: State: Federal: Replace Notes: State: Federal:	or replace stall door hardware Stall door does not have U-shaped handle on the back. 1115B.3.1 #4.5 4.13.9 Itall partitions and doors Space from the edge of the toilet to the wall is 9" (32" min). 1115B.4.1 #1 4.17.3 or reposition fixtures Space from the wall to the centerline of the toilet is 16" (18" 1115B.7.1.3 4.17.3	\$500 \$1,000
Federal: Provide Notes: State: Federal: Modify s Notes: State: Federal: Replace Notes: State: Federal:	or replace stall door hardware Stall door does not have U-shaped handle on the back. 1115B.3.1 #4.5 4.13.9 stall partitions and doors Space from the edge of the toilet to the wall is 9" (32" min). 1115B.4.1 #1 4.17.3 or reposition fixtures Space from the wall to the centerline of the toilet is 16" (18" 115B.7.1.3 4.17.3 stall partitions and doors	\$500 \$1,000 req).
Federal: Provide Notes: State: Federal: Modify s Notes: Federal: Replace Notes: State: Federal: Modify s	or replace stall door hardware Stall door does not have U-shaped handle on the back. 1115B.3.1 #4.5 4.13.9 Itall partitions and doors Space from the edge of the toilet to the wall is 9" (32" min). 1115B.4.1 #1 4.17.3 or reposition fixtures Space from the wall to the centerline of the toilet is 16" (18" 1115B.7.1.3 4.17.3	\$500 \$1,000 req).

Floor 1		
19 - 4 Multiple User Restroom Priority		Priority: 2
Repositi	on toilet flush controls	\$750
Notes:	Flush control is not located on the wide side.	
State:	1115B.4.1 #5	
Federal:	4.16.5	
Replace	or reposition dispensers or mirrors	\$100
Notes:	Seat cover dispenser is 56" (40" max) above the finished f	floor.
State:	1115B.8.3	
Federal:	4.23.7	
Replace	or modify grab bars	\$700
Notes:	Rear grab bar is not provided. Side grab bar is positioned of 48" (54" min) from the back wall. Space between the wa (1-1/2" req).	
State:	1115B.4.1 #3.1, 1115B.4.1 #3.2, 1115B.7.1	
Federal:	4.17.6	
Modify la	avatory/counter clearances	\$3,500
Notes:	Clear sink beneath the lavatory sink is 16-1/2" (17" min) de	еер.
State:	1115B.4.3 #2	
Federal:	4.19.2	

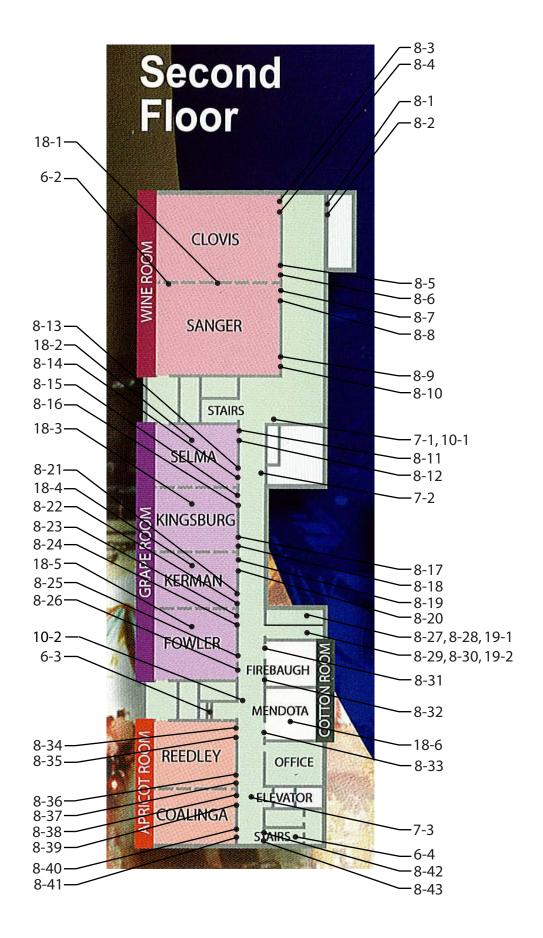
19 - 5	Multiple User Restroom	Priority: 2
Install s		\$25
Notes:	California required signage is not provided on	<u> </u>
State:	1115B.6	
Federal:		
Install s		\$25
Notes:	Federal required signage is not provided on the Symbol of Accessibility is not provided.	·
State:	1115B.6, 1117B.5.1 #1, 1117B.5.5 #3, 1117B	.5.8.1.2
Federal:	4.30.4	
Replace	or reposition dispensers or mirrors	\$25
Notes:	Mirror is mounted so bottom of reflecting surfation.	ace is 51" (40" max) above the finishe
State:	1115B.8.1	
Federal:	4.19.6	
Replace	or reposition dispensers or mirrors	\$30
Notes:	Towel dispenser is 44-1/2" (40" max) and soa above the finished floor.	p dispenser is 40-1/2" (40" max)
0 1 1		
State:	1115B.8.3	
State: Federal:		
Federal:		\$50
Federal:	4.23.7	\$50
Federal:	4.23.7 or adjust water controls	\$50
Federal: Replace Notes: State:	4.23.7 or adjust water controls Water valve requires grasping and twisting.	\$50
Federal: Replace Notes: State: Federal:	4.23.7 or adjust water controls Water valve requires grasping and twisting. 1115B.8.3	\$50
Federal: Replace Notes: State: Federal:	4.23.7 or adjust water controls Water valve requires grasping and twisting. 1115B.8.3 4.19.5, 4.27.4	
Federal: Replace Notes: State: Federal: Insulate	4.23.7 or adjust water controls Water valve requires grasping and twisting. 1115B.8.3 4.19.5, 4.27.4 water lines	
Replace Notes: State: Federal: Insulate Notes:	or adjust water controls Water valve requires grasping and twisting. 1115B.8.3 4.19.5, 4.27.4 water lines Hot water pipe is not insulated. 1115B.4.3 #4	
Replace Notes: State: Federal: Insulate Notes: State: Federal:	or adjust water controls Water valve requires grasping and twisting. 1115B.8.3 4.19.5, 4.27.4 water lines Hot water pipe is not insulated. 1115B.4.3 #4	
Replace Notes: State: Federal: Insulate Notes: State: Federal:	or adjust water controls Water valve requires grasping and twisting. 1115B.8.3 4.19.5, 4.27.4 water lines Hot water pipe is not insulated. 1115B.4.3 #4 4.19.4	\$10 \$25
Federal: Replace Notes: State: Federal: Insulate Notes: State: Federal: Reposit	or adjust water controls Water valve requires grasping and twisting. 1115B.8.3 4.19.5, 4.27.4 water lines Hot water pipe is not insulated. 1115B.4.3 #4 4.19.4 ion controls and outlets Light switch is 53" (36" to 48" max) above the	\$10 \$25
Federal: Replace Notes: State: Federal: Insulate Notes: State: Federal: Reposit Notes:	or adjust water controls Water valve requires grasping and twisting. 1115B.8.3 4.19.5, 4.27.4 water lines Hot water pipe is not insulated. 1115B.4.3 #4 4.19.4 ion controls and outlets Light switch is 53" (36" to 48" max) above the x 48" is not provided in front of light switch. 1117B.6 #2, 1117B.6 #5	\$10 \$25
Federal: Replace Notes: State: Federal: Insulate Notes: State: Federal: Reposit Notes: State: Federal:	or adjust water controls Water valve requires grasping and twisting. 1115B.8.3 4.19.5, 4.27.4 water lines Hot water pipe is not insulated. 1115B.4.3 #4 4.19.4 ion controls and outlets Light switch is 53" (36" to 48" max) above the x 48" is not provided in front of light switch. 1117B.6 #2, 1117B.6 #5	\$10 \$25
Federal: Replace Notes: State: Federal: Insulate Notes: State: Federal: Reposit Notes: State: Federal:	or adjust water controls Water valve requires grasping and twisting. 1115B.8.3 4.19.5, 4.27.4 water lines Hot water pipe is not insulated. 1115B.4.3 #4 4.19.4 ion controls and outlets Light switch is 53" (36" to 48" max) above the x 48" is not provided in front of light switch. 1117B.6 #2, 1117B.6 #5 4.2.4.2	\$10 \$25 finished floor. Clear floor space of 30 \$10
Federal: Replace Notes: State: Federal: Insulate Notes: State: Federal: Reposit Notes: State: Federal: Provide	or adjust water controls Water valve requires grasping and twisting. 1115B.8.3 4.19.5, 4.27.4 water lines Hot water pipe is not insulated. 1115B.4.3 #4 4.19.4 ion controls and outlets Light switch is 53" (36" to 48" max) above the x 48" is not provided in front of light switch. 1117B.6 #2, 1117B.6 #5 4.2.4.2 or replace stall door hardware	\$10 \$25 finished floor. Clear floor space of 30 \$10

19 - 5	Multiple User Restroom Priority: 2	
Replace	or reposition fixtures	\$1,000
Notes:	Space from the wall to the centerline of the toilet is 16" (18" req).	
State:	1115B.7.1.3	
Federal:	4.17.3	
Modify s	tall partitions and doors	\$500
Notes:	Space from the edge of the toilet to the wall is 10" (32" min).	
State:	1115B.4.1 #1	
Federal:	4.17.3	
Modify s	tall partitions and doors	\$500
Notes:	Stall width is 34" (60" min).	
State:	-	
Federal:	4.17.3	
Repositi	on toilet flush controls	\$750
Notes:	Flush control is not located on the wide side.	
State:	1115B.4.1 #5	
Federal:	4.16.5	
Replace	or reposition dispensers or mirrors	\$250
Notes:	Seat cover dispenser is 57" (40" max) above the finished floor.	
State:	1115B.8.3	
Federal:	4.23.7	
Replace	or modify grab bars	\$350
Notes:	Bars are mounted 34" (33" req) above the finished floor. Rear grab provided. Side grab bar is positioned so the front end is 48" (54" mi wall.	
State: Federal:	1115B.4.1 #3, 1115B.4.1 #3.1, 1115B.4.1 #3.2 4.17.6	
Modify I	avatory/counter clearances	\$3,500
Notes:	Clear space beneath the lavatory sink is 28-1/2" (29" min) high. Spabowl is 25" (27" min) when measured 8" in from the front edge.	ace under the
State:	1115B.4.3 #2	
Federal:	4.19.2	
Replace	or reposition urinal	\$3,500
Notes:	Urinal is 25-1/2" (17" max) from the floor to the lip.	
State:	1115B.4.2 #1	
	4.18.2	

19 - 6	Multiple User Restroom	Priority: 2
Install si		\$250
Notes:	California required signage is not provided on the door.	
State:	1115B.6	
Federal:	4.30.4	
Install si	gn	\$250
Notes:	Federal required signage is not provided on the latch si Symbol of Accessibility is not provided.	de of the door. International
State:	1115B.6, 1117B.5.1 #1, 1117B.5.5 #3, 1117B.5.8.1.2	
Federal:	4.30.4	
Replace	or reposition dispensers or mirrors	\$500
Notes:	Towel dispenser is 40-1/2" (40" max) and sanitary napk max) above the finished floor.	kin dispenser is 59-1/2" (40"
State:	1115B.8.3	
Federal:	4.23.7	
Replace	or adjust water controls	\$500
Notes:	Water valve requires grasping and twisting.	
State:	1115B.8.3	
Federal:	4.19.5, 4.27.4	
Insulate	water lines	\$100
Notes:	Hot water pipe is not insulated.	
State:	1115B.4.3 #4	
Federal:	4.19.4	
Repositi	on controls and outlets	\$250
Notes:	Light switch is 53" (36" to 48" max) above the finished f x 48" is not provided in front of light switch.	floor. Clear floor space of 30
State:	1117B.6 #2, 1117B.6 #5	
Federal:	4.2.4.2	
Provide	or replace stall door hardware	\$100
Notes:	Stall door does not have U-shaped handle on the back.	
State:	1115B.3.1 #4.5	
Federal:	4.13.9	
Replace	or reposition fixtures	\$1,000
Notes:	Space from the wall to the centerline of the toilet is 16"	(18" req).
State:	1115B.7.1.3	
Federal:	4.17.3	

Floor 1		
19 - 6	Multiple User Restroom Priority	y:2
Modify s	tall partitions and doors	\$500
Notes:	Space from the edge of the toilet to the wall is 8-1/2" (32" min).	
State:	1115B.4.1 #1	
Federal:	4.17.3	
Modify I	avatory/counter clearances	\$1,500
Notes:	Space under the bowl is 23" (27" min) when measured 8" in from	n the front edge.
State:	1115B.4.3 #2	
Federal:	4.19.2	
Modify s	tall partitions and doors	\$500
Notes:	Stall width is 32" (60" min).	
State:	-	
Federal:	4.17.3	
Repositi	on toilet flush controls	\$750
Notes:	Flush control is not located on the wide side.	
State:	1115B.4.1 #5	
Federal:	4.16.5	
Replace	or reposition dispensers or mirrors	\$100
Notes:	Seat cover dispenser is 58" (40" max) above the finished floor.	
State:	1115B.8.3	
Federal:	4.23.7	
Replace	or modify grab bars	\$700
Notes:	Bars are mounted 32-1/4" (33" req) above the finished floor. Reprovided. Side grab bar is positioned so the front end is 37" (54" wall. Space between the wall and grab bar is 3" (1-1/2" req).	_
State:	1115B.4.1 #3, 1115B.4.1 #3.1, 1115B.4.1 #3.2, 1115B.7.1	
Federal:	4.17.6	
Replace	or reposition urinal	\$3,500
Notes:	Urinal is 25-1/2" (17" max) from the floor to the lip.	
State:	1115B.4.2 #1	
Federal:	4.18.2	
Modify s	tall partitions and doors	\$800
Notes:	Door width is 30" (32" min) for end-entry stall.	
State:	1115B.3.1 #4.4	
Federal:	-	

25 - 1	Kitchen	Priority: 2
Provide	an accessible counter	\$4,000
Notes:	Base cabinets directly under the sink does Knee space is not provided.	not provide clearance for a wheelchair.
State:	1115B.4.7 #1	
Federal:	-	
Insulate	water lines	\$100
Notes:	Hot water pipe is not insulated.	
State:	1115B.4.7 #1	
Federal:	4.24.6	
Replace	or reposition dispensers or mirrors	\$500
Notes:	Towel dispenser is 52-1/2" (40" max) and sthe finished floor.	soap dispenser is 41" (40" max) above
State:	1115B.9.2	
Federal:	4.23.7	
25 - 2	Kitchen	Priority: 2
Provide	an accessible counter	\$4,000
Notes:	Base cabinets directly under the sink does Knee space is not provided.	not provide clearance for a wheelchair.
State:	1115B.4.7 #1	
Federal:	-	
Replace	or reposition dispensers or mirrors	\$500
Notes:	Towel dispenser is 53-1/2" (40" max) and sthe finished floor.	soap dispenser is 38" (40" max) above
State:	1115B.9.2	
Federal:	4.23.7	
Modify o	pperating mechanism	\$2,000
Notes:	Control requires grasping and twisting.	
State:	-	



Floor 2			
6 - 2 Stairway Priority: 2			
Install tre	ad striping		\$30
Notes:	Indicator stripes are not provided. There are 2 risers	•	
State:	1133B.4.4		
Federal:	-		
Install or	modify handrails		\$2,000
Notes:	Handrails are not provided.		
	1133B.4.1.1, 1133B.4.2.1, 1133B.4.2.2, 1133B.4.2.3 1133B.4.2.6, 1133B.5.5.1	8, 1133B.4.2.4, 1133B.4	.2.5,
Federal:	4.26.2, 4.26.4, 4.9.4, 4.9.4 #2, 4.9.4 #3, 4.9.4 #5, 4.9	9.4 #6, 4.9.4 #7	
6 - 3 S	tairway	Priority: 2	
Install or	modify handrails		\$9,600
	Extensions at the top and bottom of the stair run are surface is mounted 31-1/2" (34" to 38" max) above to 1/4" (1-1/2" req) from the wall. There are 21 risers.	•	•
State:	1133B.4.2.1, 1133B.4.2.2, 1133B.4.2.5		
Federal:	4.9.4 #2, 4.9.4 #3, 4.9.4 #5		
6 - 4 S	tairway	Priority: 2	
Install or	modify handrails		\$9,600
Notes:	Handrails are 3-1/4" (1-1/2" req) from the wall. There	e are 21 risers.	
State:	1133B.4.2.5		
Federal:	4.9.4 #3		
7 - 1 H	azard	Priority: 2	
Remove	overhanging or protruding objects		\$750
	Drinking fountain protrudes 17" (4" max) and is 25" (the finished floor. Provide wing walls.	not between 27" to 80")	above
State:	1133B.8.6.1		
Federal:	4.4.1		
7 - 2	azard	Priority: 2	
Remove	overhanging or protruding objects		\$750
	Drinking fountain protrudes 12-1/4" (4" max) and is 1 above the finished floor. Provide wing walls.	8" (not between 27" to 8	30")
State:	1133B.8.6.1		
Federal:	4.4.1		

Floor 2	
7 - 3 Hazard	Priority: 2
Remove overhanging or protruding objects	\$100
Notes: Fire extinguisher protrudes 4-1/2" (4" max) and is 4 above the finished floor. Lower fire extinguisher.	7" (not between 27" to 80")
State: 1133B.8.6.1	
Federal: 4.4.1	
8 - 1 Door/Gate	Priority: 2
Enlarge door opening	\$3,500
Notes: Width of clear opening is 29-1/2" (32" min).	
State: 1133B.2.2, 1133B.2.3	
Federal: 4.13.5	
Adjust door closer	\$100
Notes: Operating effort is 15 lbs (5 lbs max).	
State: 1133B.2.5	
Federal: 4.13.11	
Install or modify permanent room signs	\$250
Notes: There is an exit sign but Braille is not provided.	
State: -	
Federal: 1117B.5.7, 4.30.6	
8 - 2 Door/Gate	Priority: 2
Enlarge door opening	\$3,500
Notes: Width of clear opening is 30" (32" min).	
State: 1133B.2.2, 1133B.2.3	
Federal: 4.13.5	
Adjust door closer	\$100
Notes: Operating effort is 15 lbs (5 lbs max).	
State: 1133B.2.5	
Federal: 4.13.11	
8 - 3 Door/Gate	Priority: 2
Enlarge door opening	\$3,500
Notes: Width of clear opening is 27-1/2" (32" min).	
State: 1133B.2.2, 1133B.2.3	
Federal: 4.13.5	
Adjust door closer	\$100
Notes: Operating effort is 15 lbs (5 lbs max).	
State: 1133B.2.5	
Federal: 4.13.11	

Floor 2		
8 - 4 Door/Gate	Priority: 2	
Enlarge door opening		\$3,500
Notes: Width of clear opening is 27-1/2" (32" min).		
State: 1133B.2.2, 1133B.2.3		
Federal: 4.13.5		
Adjust door closer		\$100
Notes: Operating effort is 10 lbs (5 lbs max).		
State: 1133B.2.5		
Federal: 4.13.11		
8 - 5 Door/Gate	Priority: 2	
Enlarge door opening		\$3,500
Notes: Width of clear opening is 27-1/2" (32" min).		
State: 1133B.2.2, 1133B.2.3		
Federal: 4.13.5		
Adjust door closer		\$100
Notes: Operating effort is 10 lbs (5 lbs max).		
State: 1133B.2.5		
Federal: 4.13.11		
8 - 6 Door/Gate	Priority: 2	
Enlarge door opening		\$3,500
Notes: Width of clear opening is 27-1/2" (32" min).		
State: 1133B.2.2, 1133B.2.3		
Federal: 4.13.5		
Adjust door closer		\$100
Notes: Operating effort is 11 lbs (5 lbs max).		
State: 1133B.2.5		
Federal: 4.13.11		
8 - 7 Door/Gate	Priority: 2	
Enlarge door opening		\$3,500
Notes: Width of clear opening is 27-1/2" (32" min).		
State: 1133B.2.2, 1133B.2.3		
Federal: 4.13.5		
Adjust door closer		\$100
Notes: Operating effort is 16 lbs (5 lbs max).		
State: 1133B.2.5		
Federal: 4.13.11		

· · · · · · · · · · · · · · · · · · ·	
	,500
Notes: Width of clear opening is 27-1/2" (32" min).	
State: 1133B.2.2, 1133B.2.3	
Federal: 4.13.5	
Adjust door closer	\$100
Notes: Operating effort is 11 lbs (5 lbs max).	
State: 1133B.2.5	
Federal: 4.13.11	
8 - 9 Door/Gate Priority: 2	
Enlarge door opening \$3	,500
Notes: Width of clear opening is 27-1/2" (32" min).	
State: 1133B.2.2, 1133B.2.3	
Federal: 4.13.5	
Adjust door closer	5100
Notes: Operating effort is 10 lbs (5 lbs max).	
State: 1133B.2.5	
Federal: 4.13.11	
8 - 10 Door/Gate Priority: 2	
Enlarge door opening \$3	,500
Notes: Width of clear opening is 27-1/2" (32" min).	
State: 1133B.2.2, 1133B.2.3	
Federal: 4.13.5	
Adjust door closer	\$100
Notes: Operating effort is 15 lbs (5 lbs max).	
State: 1133B.2.5	
Federal: 4.13.11	
8 - 11 Door/Gate Priority: 2	
Enlarge door opening \$3	,500
Notes: Width of clear opening is 29" (32" min).	
State: 1133B.2.2, 1133B.2.3	
Federal: 4.13.5	
Adjust door closer	\$100
Notes: Operating effort is 15 lbs (5 lbs max).	

Sample	Floor 2		
Sample S		Priority: 2	
Notes: Width of clear opening is 29" (32" min). State: 1133B.2.2, 1133B.2.3 Federal: 4.13.5 Adjust door closer \$100 Notes: Operating effort is 15 lbs (5 lbs max). State: 1133B.2.5 Federal: 4.13.11 8 - 13 Door/Gate Priority: 2 Enlarge door opening \$3,500 Notes: Width of clear opening is 29" (32" min). State: 1133B.2.2, 1133B.2.3 Federal: 4.13.5 Adjust door closer \$100 Notes: Operating effort is 11 lbs (5 lbs max). State: 1133B.2.5 Federal: 4.13.11 8 - 14 Door/Gate Priority: 2 Enlarge door opening \$3,500 Notes: Width of clear opening is 29" (32" min). State: 1133B.2.2, 1133B.2.3 Federal: 4.13.11 8 - 14 Door/Gate Priority: 2 Enlarge door opening \$3,500 Notes: Width of clear opening is 29" (32" min). State: 1133B.2.2, 1133B.2.3 Federal: 4.13.5 Adjust door closer \$100 Notes: Operating effort is 17 lbs (5 lbs max). State: 1133B.2.5 Federal: 4.13.11 8 - 15 Door/Gate Priority: 2 Enlarge door opening \$3,500 Notes: Width of clear opening is 29" (32" min). State: 1133B.2.5 Federal: 4.13.5 Adjust door closer Priority: 2 Enlarge door opening \$3,500 Notes: Width of clear opening is 29" (32" min). State: 1133B.2.2, 1133B.2.3 Federal: 4.13.5 Adjust door closer \$100 Notes: Operating effort is 15 lbs (5 lbs max). State: 1133B.2.2, 1133B.2.3 Federal: 4.13.5 Adjust door closer \$100 Notes: Operating effort is 15 lbs (5 lbs max).	Enlarge door opening	•	500
State: 1133B.2.2, 1133B.2.3 Federal: 4.13.5 Adjust door closer \$100 Notes: Operating effort is 15 lbs (5 lbs max). State: 1133B.2.5 Federal: 4.13.11 8 - 13 Door/Gate Priority: 2 Enlarge door opening \$3,500 Notes: Width of clear opening is 29" (32" min). State: 1133B.2.2, 1133B.2.3 Federal: 4.13.5 Adjust door closer \$100 Notes: Operating effort is 11 lbs (5 lbs max). State: 1133B.2.5 Federal: 4.13.11 8 - 14 Door/Gate Priority: 2 Enlarge door opening \$3,500 Notes: Width of clear opening is 29" (32" min). State: 1133B.2.2, 1133B.2.3 Federal: 4.13.5 Adjust door closer \$100 Notes: Operating effort is 17 lbs (5 lbs max). State: 1133B.2.5 Federal: 4.13.11 8 - 15 Door/Gate Priority: 2 Enlarge door opening \$3,500 Notes: Width			
Adjust door closer Notes: Operating effort is 15 lbs (5 lbs max). State: 1133B.2.5 Federal: 4.13.11 8-13 Door/Gate Priority: 2 Enlarge door opening \$3,500 Notes: Width of clear opening is 29" (32" min). State: 1133B.2.2, 1133B.2.3 Federal: 4.13.5 Adjust door closer \$100 Notes: Operating effort is 11 lbs (5 lbs max). State: 1133B.2.5 Federal: 4.13.11 8-14 Door/Gate Priority: 2 Enlarge door opening is 29" (32" min). State: 1133B.2.2, 1133B.2.3 Federal: 4.13.5 Adjust door closer Priority: 2 Enlarge door opening se 29" (32" min). State: 1133B.2.2, 1133B.2.3 Federal: 4.13.5 Adjust door closer \$100 Notes: Operating effort is 17 lbs (5 lbs max). State: 1133B.2.5 Federal: 4.13.11 8-15 Door/Gate Priority: 2 Enlarge door opening se 29" (32" min). State: 1133B.2.5 Federal: 4.13.11 8-15 Door/Gate Priority: 2 Enlarge door opening se 29" (32" min). State: 1133B.2.5 Federal: 4.13.11 8-15 Door/Gate Priority: 2 Enlarge door opening se 29" (32" min). State: 1133B.2.2, 1133B.2.3 Federal: 4.13.5 Adjust door closer \$100 Notes: Operating effort is 15 lbs (5 lbs max). State: 1133B.2.2, 1133B.2.3 Federal: 4.13.5 Adjust door closer \$100 Notes: Operating effort is 15 lbs (5 lbs max). State: 1133B.2.5			
Notes: Operating effort is 15 lbs (5 lbs max). State: 1133B.2.5 Federal: 4.13.11 8-13 Door/Gate Priority:2 Enlarge door opening \$3,500 Notes: Width of clear opening is 29" (32" min). State: 1133B.2.2, 1133B.2.3 Federal: 4.13.5 Adjust door closer \$100 Notes: Operating effort is 11 lbs (5 lbs max). State: 1133B.2.5 Federal: 4.13.11 8-14 Door/Gate Priority:2 Enlarge door opening \$3,500 Notes: Width of clear opening is 29" (32" min). State: 1133B.2.2, 1133B.2.3 Federal: 4.13.5 Adjust door closer \$100 Notes: Operating effort is 17 lbs (5 lbs max). State: 1133B.2.5 Federal: 4.13.11 8-15 Door/Gate Priority:2 Enlarge door opening \$3,500 Notes: Operating effort is 17 lbs (5 lbs max). State: 1133B.2.5 Federal: 4.13.11 8-15 Door/Gate Priority:2 Enlarge door opening \$3,500 Notes: Width of clear opening is 29" (32" min). State: 1133B.2.2, 1133B.2.3 Federal: 4.13.5 Adjust door closer \$3,500 Notes: Width of clear opening is 29" (32" min). State: 1133B.2.2, 1133B.2.3 Federal: 4.13.5 Adjust door closer \$100 Notes: Operating effort is 15 lbs (5 lbs max).	Federal: 4.13.5		
State: 1133B.2.5 Federal: 4.13.11 8 - 13 Door/Gate Priority: 2 Enlarge door opening \$3,500 Notes: Width of clear opening is 29" (32" min). State: 1133B.2.2, 1133B.2.3 Federal: 4.13.5 Adjust door closer \$100 Notes: Operating effort is 11 lbs (5 lbs max). State: 1133B.2.5 Federal: 4.13.11 8 - 14 Door/Gate Priority: 2 Enlarge door opening \$3,500 Notes: Width of clear opening is 29" (32" min). State: 1133B.2.2, 1133B.2.3 Federal: 4.13.5 Adjust door closer \$100 Notes: Operating effort is 17 lbs (5 lbs max). State: 1133B.2.5 Federal: 4.13.11 8 - 15 Door/Gate Priority: 2 Enlarge door opening \$3,500 Notes: Width of clear opening is 29" (32" min). State: 1133B.2.2, 1133B.2.3 Federal: 4.13.5 Adjust door closer \$100 Notes: Oper	Adjust door closer	\$ 1	00
Federal: 4.13.11 8-13 Door/Gate Priority: 2 Enlarge door opening \$3,500 Notes: Width of clear opening is 29" (32" min). State: 1133B.2.2, 1133B.2.3 Federal: 4.13.5 Adjust door closer \$100 Notes: Operating effort is 11 lbs (5 lbs max). State: 1133B.2.5 Federal: 4.13.11 8-14 Door/Gate Priority: 2 Enlarge door opening \$3,500 Notes: Width of clear opening is 29" (32" min). State: 1133B.2.2, 1133B.2.3 Federal: 4.13.5 Adjust door closer \$100 Notes: Operating effort is 17 lbs (5 lbs max). State: 1133B.2.5 Federal: 4.13.11 8-15 Door/Gate Priority: 2 Enlarge door opening \$3,500 Notes: Width of clear opening is 29" (32" min). State: 1133B.2.5 Federal: 4.13.11 8-15 Door/Gate Priority: 2 Enlarge door opening \$3,500 Notes: Width of clear opening is 29" (32" min). State: 1133B.2.5 Federal: 4.13.13 8-15 Door/Gate Priority: 2 Enlarge door opening \$3,500 Notes: Width of clear opening is 29" (32" min). State: 1133B.2.2, 1133B.2.3 Federal: 4.13.5 Adjust door closer \$100 Notes: Operating effort is 15 lbs (5 lbs max). State: 1133B.2.5	Notes: Operating effort is 15 lbs (5 lbs max).		
### Bilance	State: 1133B.2.5		
Enlarge door opening \$3,500 Notes: Width of clear opening is 29" (32" min). State: 1133B.2.2, 1133B.2.3 Federal: 4.13.5 Adjust door closer \$100 Notes: Operating effort is 11 lbs (5 lbs max). State: 1133B.2.5 Federal: 4.13.11 8 - 14 Door/Gate Priority: 2 Enlarge door opening \$3,500 Notes: Width of clear opening is 29" (32" min). State: 1133B.2.2, 1133B.2.3 Federal: 4.13.5 Adjust door closer \$100 Notes: Operating effort is 17 lbs (5 lbs max). State: 1133B.2.5 Federal: 4.13.11 8 - 15 Door/Gate Priority: 2 Enlarge door opening Priority: 2 Enlarge door opening \$3,500 Notes: Width of clear opening is 29" (32" min). State: 1133B.2.5 Federal: 4.13.11 8 - 15 Door/Gate Priority: 2 Enlarge door opening \$3,500 Notes: Width of clear opening is 29" (32" min). State: 1133B.2.2, 1133B.2.3 Federal: 4.13.5 Adjust door closer \$100 Notes: Operating effort is 15 lbs (5 lbs max).	Federal: 4.13.11		
Notes: Width of clear opening is 29" (32" min). State: 1133B.2.2, 1133B.2.3 Federal: 4.13.5 Adjust door closer \$100 Notes: Operating effort is 11 lbs (5 lbs max). State: 1133B.2.5 Federal: 4.13.11 8 - 14 Door/Gate Priority: 2 Enlarge door opening \$3,500 Notes: Width of clear opening is 29" (32" min). State: 1133B.2.2, 1133B.2.3 Federal: 4.13.5 Adjust door closer \$100 Notes: Operating effort is 17 lbs (5 lbs max). State: 1133B.2.5 Federal: 4.13.11 8 - 15 Door/Gate Priority: 2 Enlarge door opening \$3,500 Notes: Width of clear opening is 29" (32" min). State: 1133B.2.5 Federal: 4.13.11 8 - 15 Door/Gate Priority: 2 Enlarge door opening \$3,500 Notes: Width of clear opening is 29" (32" min). State: 1133B.2.2, 1133B.2.3 Federal: 4.13.5 Adjust door closer \$100 Notes: Operating effort is 15 lbs (5 lbs max). State: 1133B.2.5	8 - 13 Door/Gate	Priority: 2	
State: 1133B.2.2, 1133B.2.3 Federal: 4.13.5 Adjust door closer \$100 Notes: Operating effort is 11 lbs (5 lbs max). State: 1133B.2.5 Federal: 4.13.11 8 - 14 Door/Gate Priority:2 Enlarge door opening \$3,500 Notes: Width of clear opening is 29" (32" min). State: 1133B.2.2, 1133B.2.3 Federal: 4.13.5 Adjust door closer \$100 Notes: Operating effort is 17 lbs (5 lbs max). State: 1133B.2.5 Federal: 4.13.11 8 - 15 Door/Gate Priority:2 Enlarge door opening \$3,500 Notes: Width of clear opening is 29" (32" min). State: 1133B.2.2, 1133B.2.3 Federal: 4.13.5 Adjust door closer \$100 Notes: Operating effort is 15 lbs (5 lbs max). State: 1133B.2.5	Enlarge door opening	\$3,5	500
Federal: 4.13.5 Adjust door closer \$100 Notes: Operating effort is 11 lbs (5 lbs max). State: 1133B.2.5 Federal: 4.13.11 8 - 14 Door/Gate Priority:2 Enlarge door opening \$3,500 Notes: Width of clear opening is 29" (32" min). State: 1133B.2.2, 1133B.2.3 Federal: 4.13.5 Adjust door closer \$100 Notes: 4.13.11 8 - 15 Door/Gate Priority:2 Enlarge door opening \$3,500 Notes: Width of clear opening is 29" (32" min). State: 1133B.2.2, 1133B.2.3 Federal: 4.13.5 Adjust door closer \$100 Notes: Operating effort is 15 lbs (5 lbs max). State: 1133B.2.5	Notes: Width of clear opening is 29" (32" min).		
Adjust door closer \$100 Notes: Operating effort is 11 lbs (5 lbs max). State: 1133B.2.5 Federal: 4.13.11 8-14 Door/Gate Priority:2 Enlarge door opening \$3,500 Notes: Width of clear opening is 29" (32" min). State: 1133B.2.2, 1133B.2.3 Federal: 4.13.5 Adjust door closer \$100 Notes: Operating effort is 17 lbs (5 lbs max). State: 1133B.2.5 Federal: 4.13.11 8-15 Door/Gate Priority:2 Enlarge door opening \$3,500 Notes: Width of clear opening is 29" (32" min). State: 1133B.2.2, 1133B.2.3 Federal: 4.13.5 Adjust door closer \$100 Notes: Operating effort is 15 lbs (5 lbs max). State: 1133B.2.5	State: 1133B.2.2, 1133B.2.3		
Notes: Operating effort is 11 lbs (5 lbs max). State: 1133B.2.5 Federal: 4.13.11 8 - 14 Door/Gate Priority: 2 Enlarge door opening \$3,500 Notes: Width of clear opening is 29" (32" min). State: 1133B.2.2, 1133B.2.3 Federal: 4.13.5 Adjust door closer \$100 Notes: Operating effort is 17 lbs (5 lbs max). State: 1133B.2.5 Federal: 4.13.11 8 - 15 Door/Gate Priority: 2 Enlarge door opening \$3,500 Notes: Width of clear opening is 29" (32" min). State: 1133B.2.2, 1133B.2.3 Federal: 4.13.5 Adjust door closer \$100 Notes: Operating effort is 15 lbs (5 lbs max). State: 1133B.2.5	Federal: 4.13.5		
State: 1133B.2.5 Federal: 4.13.11 8 - 14 Door/Gate Priority: 2 Enlarge door opening \$3,500 Notes: Width of clear opening is 29" (32" min). State: 1133B.2.2, 1133B.2.3 Federal: 4.13.5 Adjust door closer \$100 Notes: Operating effort is 17 lbs (5 lbs max). State: 1133B.2.5 Federal: 4.13.11 8 - 15 Door/Gate Priority: 2 Enlarge door opening \$3,500 Notes: Width of clear opening is 29" (32" min). State: 1133B.2.2, 1133B.2.3 Federal: 4.13.5 Adjust door closer \$100 Notes: Operating effort is 15 lbs (5 lbs max). State: 1133B.2.5	Adjust door closer	\$1	00
Federal: 4.13.11 8 - 14 Door/Gate Priority: 2 Enlarge door opening \$3,500 Notes: Width of clear opening is 29" (32" min). State: 1133B.2.2, 1133B.2.3 Federal: 4.13.5 Adjust door closer \$100 Notes: Operating effort is 17 lbs (5 lbs max). State: 1133B.2.5 Federal: 4.13.11 Priority: 2 Enlarge door opening \$3,500 Notes: Width of clear opening is 29" (32" min). State: 1133B.2.2, 1133B.2.3 Federal: 4.13.5 Adjust door closer \$100 Notes: Operating effort is 15 lbs (5 lbs max). State: 1133B.2.5	Notes: Operating effort is 11 lbs (5 lbs max).		
8 - 14 Door/Gate Priority: 2 Enlarge door opening \$3,500 Notes: Width of clear opening is 29" (32" min). State: 1133B.2.2, 1133B.2.3 Federal: 4.13.5 Adjust door closer \$100 Notes: Operating effort is 17 lbs (5 lbs max). State: 1133B.2.5 Federal: 4.13.11 8 - 15 Door/Gate Priority: 2 Enlarge door opening \$3,500 Notes: Width of clear opening is 29" (32" min). State: 1133B.2.2, 1133B.2.3 Federal: 4.13.5 Adjust door closer \$100 Notes: Operating effort is 15 lbs (5 lbs max). State: 1133B.2.5	State: 1133B.2.5		
Enlarge door opening \$3,500 Notes: Width of clear opening is 29" (32" min). State: 1133B.2.2, 1133B.2.3 Federal: 4.13.5 Adjust door closer \$100 Notes: Operating effort is 17 lbs (5 lbs max). State: 1133B.2.5 Federal: 4.13.11 8 - 15 Door/Gate Priority: 2 Enlarge door opening \$3,500 Notes: Width of clear opening is 29" (32" min). State: 1133B.2.2, 1133B.2.3 Federal: 4.13.5 Adjust door closer \$100 Notes: Operating effort is 15 lbs (5 lbs max). State: 1133B.2.5	Federal: 4.13.11		
Notes: Width of clear opening is 29" (32" min). State: 1133B.2.2, 1133B.2.3 Federal: 4.13.5 Adjust door closer \$100 Notes: Operating effort is 17 lbs (5 lbs max). State: 1133B.2.5 Federal: 4.13.11 8 - 15 Door/Gate Priority: 2 Enlarge door opening \$3,500 Notes: Width of clear opening is 29" (32" min). State: 1133B.2.2, 1133B.2.3 Federal: 4.13.5 Adjust door closer \$100 Notes: Operating effort is 15 lbs (5 lbs max). State: 1133B.2.5	8 - 14 Door/Gate	Priority: 2	
State: 1133B.2.2, 1133B.2.3 Federal: 4.13.5 Adjust door closer \$100 Notes: Operating effort is 17 lbs (5 lbs max). State: 1133B.2.5 Federal: 4.13.11 8 - 15 Door/Gate Priority: 2 Enlarge door opening \$3,500 Notes: Width of clear opening is 29" (32" min). State: 1133B.2.2, 1133B.2.3 Federal: 4.13.5 Adjust door closer \$100 Notes: Operating effort is 15 lbs (5 lbs max). State: 1133B.2.5	Enlarge door opening	\$3,5	500
Federal: 4.13.5 Adjust door closer \$100 Notes: Operating effort is 17 lbs (5 lbs max). State: 1133B.2.5 Federal: 4.13.11 8 - 15 Door/Gate Priority: 2 Enlarge door opening \$3,500 Notes: Width of clear opening is 29" (32" min). State: 1133B.2.2, 1133B.2.3 Federal: 4.13.5 Adjust door closer \$100 Notes: Operating effort is 15 lbs (5 lbs max). State: 1133B.2.5	Notes: Width of clear opening is 29" (32" min).		
Adjust door closer \$100 Notes: Operating effort is 17 lbs (5 lbs max). State: 1133B.2.5 Federal: 4.13.11 8 - 15 Door/Gate Priority: 2 Enlarge door opening \$3,500 Notes: Width of clear opening is 29" (32" min). State: 1133B.2.2, 1133B.2.3 Federal: 4.13.5 Adjust door closer \$100 Notes: Operating effort is 15 lbs (5 lbs max). State: 1133B.2.5	State: 1133B.2.2, 1133B.2.3		
Notes: Operating effort is 17 lbs (5 lbs max). State: 1133B.2.5 Federal: 4.13.11 8 - 15 Door/Gate Priority: 2 Enlarge door opening \$3,500 Notes: Width of clear opening is 29" (32" min). State: 1133B.2.2, 1133B.2.3 Federal: 4.13.5 Adjust door closer \$100 Notes: Operating effort is 15 lbs (5 lbs max). State: 1133B.2.5	Federal: 4.13.5		
State: 1133B.2.5 Federal: 4.13.11 8 - 15 Door/Gate Priority: 2 Enlarge door opening \$3,500 Notes: Width of clear opening is 29" (32" min). State: 1133B.2.2, 1133B.2.3 Federal: 4.13.5 Adjust door closer \$100 Notes: Operating effort is 15 lbs (5 lbs max). State: 1133B.2.5	Adjust door closer	\$1	00
Federal: 4.13.11 8 - 15 Door/Gate Priority: 2 Enlarge door opening \$3,500 Notes: Width of clear opening is 29" (32" min). State: 1133B.2.2, 1133B.2.3 Federal: 4.13.5 Adjust door closer \$100 Notes: Operating effort is 15 lbs (5 lbs max). State: 1133B.2.5	Notes: Operating effort is 17 lbs (5 lbs max).		
8 - 15 Door/Gate Priority: 2 Enlarge door opening \$3,500 Notes: Width of clear opening is 29" (32" min). State: 1133B.2.2, 1133B.2.3 Federal: 4.13.5 Adjust door closer \$100 Notes: Operating effort is 15 lbs (5 lbs max). State: 1133B.2.5	State: 1133B.2.5		
## State: 1133B.2.5 ## State: 1133B.2.5 ## State: 1133B.2.5 ## \$1,500 ## \$1,	Federal: 4.13.11		
Notes: Width of clear opening is 29" (32" min). State: 1133B.2.2, 1133B.2.3 Federal: 4.13.5 Adjust door closer \$100 Notes: Operating effort is 15 lbs (5 lbs max). State: 1133B.2.5	8 - 15 Door/Gate	Priority: 2	
State: 1133B.2.2, 1133B.2.3 Federal: 4.13.5 Adjust door closer \$100 Notes: Operating effort is 15 lbs (5 lbs max). State: 1133B.2.5	Enlarge door opening	\$3,5	500
Federal: 4.13.5 Adjust door closer \$100 Notes: Operating effort is 15 lbs (5 lbs max). State: 1133B.2.5	Notes: Width of clear opening is 29" (32" min).		
Adjust door closer Notes: Operating effort is 15 lbs (5 lbs max). State: 1133B.2.5	State: 1133B.2.2, 1133B.2.3		
Notes: Operating effort is 15 lbs (5 lbs max). State: 1133B.2.5	Federal: 4.13.5		
State: 1133B.2.5	Adjust door closer	\$1	00
	Notes: Operating effort is 15 lbs (5 lbs max).		
Federal: 4.13.11	State: 1133B.2.5		
	Federal: 4.13.11		

Floor 2		Dui a wit O	
	Door/Gate	Priority: 2	ድል ፫ርር
	door opening		\$3,500
Notes:	Width of clear opening is 29" (32" min).		
State:	1133B.2.2, 1133B.2.3		
Federal:			Ф400
	Operating offert is 15 lbs (5 lbs max)		\$100
Notes:	Operating effort is 15 lbs (5 lbs max).		
State:	1133B.2.5		
Federal:		D: " 0	
	Door/Gate	Priority: 2	<u> </u>
	door opening		\$3,500
Notes:	Width of clear opening is 29" (32" min).		
State:	1133B.2.2, 1133B.2.3		
Federal:	4.13.5		
Adjust d	oor closer		\$100
Notes:	Operating effort is 15 lbs (5 lbs max).		
State:	1133B.2.5		
Federal:	4.13.11		
8 - 18	Door/Gate	Priority: 2	
Enlarge	door opening		\$3,500
Notes:	Width of clear opening is 29" (32" min).		
State:	1133B.2.2, 1133B.2.3		
Federal:	4.13.5		
Adjust d	oor closer		\$100
Notes:	Operating effort is 15 lbs (5 lbs max).		
State:	1133B.2.5		
Federal:	4.13.11		
8 - 19	Door/Gate	Priority: 2	
Enlarge	door opening		\$3,500
Notes:	Width of clear opening is 29" (32" min).		
State:	1133B.2.2, 1133B.2.3		
Federal:	4.13.5		
Adjust d	oor closer		\$100
Notes:	Operating effort is 19 lbs (5 lbs max).		
State:	1133B.2.5		
Federal:	4.13.11		

8 - 20 Door/Gate Priority: 2 Enlarge door opening \$3,500 Notes: Width of clear opening is 28" (32" min). State: 1133B.2.2, 1133B.2.3 Federal: 4.13.5 Adjust door closer \$100 Notes: Operating effort is 8 lbs (5 lbs max). State: 1133B.2.5 Federal: 4.13.11 8 - 21 Door/Gate Priority: 2 Enlarge door opening \$3,500 Notes: Width of clear opening is 27-1/2" (32" min).
Notes: Width of clear opening is 28" (32" min). State: 1133B.2.2, 1133B.2.3 Federal: 4.13.5 Adjust door closer \$100 Notes: Operating effort is 8 lbs (5 lbs max). State: 1133B.2.5 Federal: 4.13.11 8 - 21 Door/Gate Priority: 2 Enlarge door opening \$3,500
State: 1133B.2.2, 1133B.2.3 Federal: 4.13.5 Adjust door closer \$100 Notes: Operating effort is 8 lbs (5 lbs max). State: 1133B.2.5 Federal: 4.13.11 8 - 21 Door/Gate Priority: 2 Enlarge door opening \$3,500
Federal: 4.13.5 Adjust door closer \$100 Notes: Operating effort is 8 lbs (5 lbs max). State: 1133B.2.5 Federal: 4.13.11 8 - 21 Door/Gate Priority: 2 Enlarge door opening \$3,500
Adjust door closer Notes: Operating effort is 8 lbs (5 lbs max). State: 1133B.2.5 Federal: 4.13.11 8 - 21 Door/Gate Priority: 2 Enlarge door opening \$3,500
Notes: Operating effort is 8 lbs (5 lbs max). State: 1133B.2.5 Federal: 4.13.11 8 - 21 Door/Gate Priority: 2 Enlarge door opening \$3,500
State: 1133B.2.5 Federal: 4.13.11 8 - 21 Door/Gate Priority: 2 Enlarge door opening \$3,500
Federal: 4.13.11 8 - 21 Door/Gate Priority: 2 Enlarge door opening \$3,500
8 - 21 Door/Gate Priority: 2 Enlarge door opening \$3,500
Enlarge door opening \$3,500
Notes: Width of clear opening is 27-1/2" (32" min).
State: 1133B.2.2, 1133B.2.3
Federal: 4.13.5
Adjust door closer \$100
Notes: Operating effort is 15 lbs (5 lbs max).
State: 1133B.2.5
Federal: 4.13.11
8 - 22 Door/Gate Priority: 2
Enlarge door opening \$3,500
Notes: Width of clear opening is 29" (32" min).
State: 1133B.2.2, 1133B.2.3
Federal: 4.13.5
Adjust door closer \$100
Notes: Operating effort is 14 lbs (5 lbs max).
State: 1133B.2.5
Federal: 4.13.11
8 - 23 Door/Gate Priority: 2
Enlarge door opening \$3,500
Notes: Width of clear opening is 29" (32" min).
State: 1133B.2.2, 1133B.2.3
Federal: 4.13.5
Adjust door closer \$100
Notes: Operating effort is 13 lbs (5 lbs max).
State: 1133B.2.5
Federal: 4.13.11

Floor 2		
8 - 24 Door/Gate	Priority: 2	
Enlarge door opening		\$3,500
Notes: Width of clear opening is 28" (32" min).		
State: 1133B.2.2, 1133B.2.3		
Federal: 4.13.5		
Adjust door closer		\$100
Notes: Operating effort is 12 lbs (5 lbs max).		
State: 1133B.2.5		
Federal: 4.13.11		
8 - 25 Door/Gate	Priority: 2	
Adjust door closer		\$100
Notes: Operating effort is 10 lbs (5 lbs max).		
State: 1133B.2.5		
Federal: 4.13.11		
Provide additional strike edge clearance		\$3,000
Notes: Strike-edge clearance on push-side is 2-3/4" (12" min).	
State: 1133B.2.4.3		
Federal: 4.13.6		
8 - 26 Door/Gate	Priority: 2	
Adjust door closer		\$100
Notes: Operating effort is 12 lbs (5 lbs max).		
State: 1133B.2.5		
Federal: 4.13.11		
Provide additional strike edge clearance		\$3,000
Notes: Strike-edge clearance on push-side is 2-1/2" (12" min).	
State: 1133B.2.4.3		
Federal: 4.13.6		

Floor 2		
8 - 27 Door/G	ate Priority	r: 2
Enlarge door o	pening	\$3,500
Notes: Width	of clear opening is 27" (32" min).	
State: 1133B	.2.2, 1133B.2.3	
Federal: 4.13.5		
Adjust door clo	ser	\$100
Notes: Operat	ing effort is 15 lbs (5 lbs max).	
State: 1133B	2.5	
Federal: 4.13.1	1	
Increase or pro	vide maneuvering or clear floor area	\$2,500
Notes: Level s	space on swing-side is 41" (60" min).	
State: 1133B	.2, 1133B.2.4.2, 1133B.7.5	
Federal: 4.13.6		
Provide additio	nal strike edge clearance	\$3,000
Notes: Strike-	edge clearance on swing-side is 5-1/2" (18" min).	
State: 1133B	2.4.3	
Federal: 4.13.6		

Floor 2	
8 - 28 Door/Gate	riority: 2
Enlarge door opening	\$3,500
Notes: Width of clear opening is 27" (32" min).	
State: 1133B.2.2, 1133B.2.3	
Federal: 4.13.5	
Adjust door closer	\$100
Notes: Operating effort is 21 lbs (5 lbs max).	
State: 1133B.2.5	
Federal: 4.13.11	
Provide additional strike edge clearance	\$3,000
Notes: Strike-edge clearance on swing-side is 5-1/2" (18" min).	
State: 1133B.2.4.3	
Federal: 4.13.6	
Increase or provide maneuvering or clear floor area	\$2,500
Notes: Level space on push-side is 41" (48" min).	
State: 1133B.2, 1133B.2.4.2, 1133B.7.5	
Federal: 4.13.6	
Provide additional strike edge clearance	\$3,000
Notes: Strike-edge clearance on push-side is 5-1/2" (12" min).	
State: 1133B.2.4.3	
Federal: 4.13.6	

Floor 2	
8 - 29 Door/Gate	Priority: 2
Enlarge door opening	\$3,500
Notes: Width of clear opening is 27" (32" min).	
State: 1133B.2.2, 1133B.2.3	
Federal: 4.13.5	
Adjust door closer	\$100
Notes: Operating effort is 13 lbs (5 lbs max).	
State: 1133B.2.5	
Federal: 4.13.11	
Provide additional strike edge clearance	\$3,000
Notes: Strike-edge clearance on swing-side is 2" (18" min).	
State: 1133B.2.4.3	
Federal: 4.13.6	
Increase or provide maneuvering or clear floor area	\$2,500
Notes: Level space on push-side is 35-1/2" (48" min).	
State: 1133B.2, 1133B.2.4.2, 1133B.7.5	
Federal: 4.13.6	
8 - 30 Door/Gate	Priority: 2
Enlarge door opening	\$3,500
Notes: Width of clear opening is 27" (32" min).	
State: 1133B.2.2, 1133B.2.3	
Federal: 4.13.5	
Adjust door closer	\$100
Notes: Operating effort is 15 lbs (5 lbs max).	
State: 1133B.2.5	
Federal: 4.13.11	
Provide additional strike edge clearance	\$3,000
Notes: Strike-edge clearance on swing-side is 5-1/2" (18" min)	
State: 1133B.2.4.3	
Federal: 4.13.6	

Floor 2		
8 - 31 Door/Gate	Priority: 2	
Replace or adjust door hardware		\$300
Notes: Doorknob requires grasping and twisting.		
State: 1133B.2.5.2		
Federal: 4.13.9		
Adjust door closer		\$100
Notes: Operating effort is 14 lbs (5 lbs max).		
State: 1133B.2.5		
Federal: 4.13.11		
8 - 32 Door/Gate	Priority: 2	
Replace or adjust door hardware		\$300
Notes: Doorknob requires grasping and twisting.		
State: 1133B.2.5.2		
Federal: 4.13.9		
Adjust door closer		\$100
Notes: Operating effort is 14 lbs (5 lbs max).		
State: 1133B.2.5		
Federal: 4.13.11		
8 - 33 Door/Gate	Priority: 2	
Replace or adjust door hardware		\$300
Notes: Doorknob requires grasping and twisting.		
State: 1133B.2.5.2		
Federal: 4.13.9		
Adjust door closer		\$100
Notes: Operating effort is 10 lbs (5 lbs max).		
State: 1133B.2.5		
Federal: 4.13.11		
Provide or modify door kickplate		\$100
Notes: Doorstop is mounted on kickplate.		
State: 1133B.2.6		
Federal: -		

State	Floor 2		
Notes: Width of clear opening is 29" (32" min).	8 - 34 Door/Gate	Priority: 2	
State: 1133B.2.2, 1133B.2.3 Federal: 4.13.5 Adjust door closer \$100 Notes: 0perating effort is 12 lbs (5 lbs max). State: 1133B.2.5 Federal: 4.13.11 8-35 Door/Gate Priority:2 Enlarge door opening \$3,500 Notes: Width of clear opening is 29" (32" min). State: 1133B.2.2, 1133B.2.3 Federal: 4.13.11 8-36 Door/Gate Priority:2 Enlarge door opening \$3,500 Notes: Width of clear opening is 29" (32" min). State: 1133B.2.2, 1133B.2.3 Federal: 4.13.11 8-37 Door/Gate Priority:2 Enlarge door opening \$3,500 Notes: Width of clear opening is 29" (32" min). State: 1133B.2.2, 1133B.2.3 Federal: 4.13.51 Adjust door closer \$100 Notes: Width of clear opening is 29" (32" min). State: 1133B.2.2, 1133B.2.2, 1133B.2.3	Enlarge door opening		\$3,500
Federal: 4.13.5 Adjust door closer \$100 Notes: Operating effort is 12 lbs (5 lbs max). State: 1133B.2.5 Federal: 4.13.11 8-35 Door/Gate Enlarge door opening \$3,500 Notes: Width of clear opening is 29" (32" min). State: 1133B.2.2, 1133B.2.3 Federal: 4.13.5 Adjust door closer \$100 Notes: Operating effort is 10 lbs (5 lbs max). State: 1133B.2.5 Federal: 4.13.11 8-36 Door/Gate Priority:2 Enlarge door opening \$3,500 Notes: Width of clear opening is 29" (32" min). \$3,500 Notes: Operating effort is 10 lbs (5 lbs max). \$100 State: 1133B.2.5 Federal: 4.13.11 8-37 Door/Gate Priority:2 Enlarge door opening \$3,500 Notes: Width of clear opening is 29" (32" min). State: 1133B.2.2, 1133B.2.3 Federal:	Notes: Width of clear opening is 29" (32" min).		
Adjust door closer \$100 Notes: Operating effort is 12 lbs (5 lbs max). State: 1133B.2.5 Federal: 4.13.11 Federal: 4.13.11 \$3.35 Door/Gate Priority:2 Enlarge door opening \$3,500 Notes: Width of clear opening is 29" (32" min). \$3.500 State: 1133B.2.2, 1133B.2.3 \$100 Federal: 4.13.5 \$100 Notes: Operating effort is 10 lbs (5 lbs max). \$3,500 Notes: Operating effort opening is 29" (32" min). \$3,500 Notes: Width of clear opening is 29" (32" min). \$3,500 Notes: Width of clear opening is 29" (32" min). \$100 Notes: Operating effort is 10 lbs (5 lbs max). \$100 Notes: Operating effort is 10 lbs (5 lbs max). \$3,500 Notes: Width of clear opening is 29" (32" min). \$3,500 Notes: Width of clear opening is 29" (32" min). \$3,500 Notes: Width of clear opening is 29" (32" min). \$3,500 Notes: Width of clear opening is 29" (32" min). \$3,500 Notes: Width of clear opening is 29" (32" min). \$3,500	State: 1133B.2.2, 1133B.2.3		
Notes: Operating effort is 12 lbs (5 lbs max). State: 1133B.2.5 Federal: 4.13.11 8-35 Door/Gate Priority:2 Enlarge door opening \$3,500 Notes: Width of clear opening is 29" (32" min). State: 1133B.2.2, 1133B.2.3 Federal: 4.13.5 Adjust door closer \$100 Notes: Operating effort is 10 lbs (5 lbs max). State: 1133B.2.5 Federal: 4.13.11 Priority:2 Enlarge door opening \$3,500 Notes: Width of clear opening is 29" (32" min). State: 1133B.2.2, 1133B.2.3 Federal: 4.13.5 Adjust door closer \$100 Notes: Operating effort is 10 lbs (5 lbs max). State: 1133B.2.5 Federal: 4.13.11 8-37 Door/Gate Priority:2 Enlarge door opening \$3,500 Notes: Width of clear opening is 29" (32" min). State: 1133B.2.2, 1133B.2.3 Federal: 4.13.5 Adjust door closer \$100 Notes: Operating effort is 11 lbs (5 lbs max). State: 1133B.2.5	Federal: 4.13.5		
State: 1133B.2.5 Federal: 4.13.11 8-35 Door/Gate Priority:2 Enlarge door opening \$3,500 Notes: Width of clear opening is 29" (32" min). State: 1133B.2.2, 1133B.2.3 Federal: 4.13.5 Adjust door closer \$100 Notes: Operating effort is 10 lbs (5 lbs max). State: 1133B.2.5 Federal: 4.13.11 8-36 Door/Gate Priority:2 Enlarge door opening \$3,500 Notes: Width of clear opening is 29" (32" min). State: 1133B.2.2, 1133B.2.3 Federal: 4.13.11 8-37 Door/Gate Priority:2 Enlarge door opening \$3,500 Notes: Width of clear opening is 29" (32" min). State: 1133B.2.2, 1133B.2.3 Federal: 4.13.5 Adjust door closer \$100 Notes: Operating effort is 11 lbs (5 lbs max). State: 1133B.2.2, 1133B.2.3 Federal: 4.13.5 Adjust door closer \$100 Notes: O	Adjust door closer		\$100
Federal: 4.13.11 8 - 35	Notes: Operating effort is 12 lbs (5 lbs max).		
### State: 1133B.2.5 ### Adjust door opening is 29" (32" min). ### State: 1133B.2.2, 1133B.2.3 ### Federal: 4.13.5 ### Adjust door closer	State: 1133B.2.5		
Enlarge door opening \$3,500 Notes: Width of clear opening is 29" (32" min). State: 1133B.2.2, 1133B.2.3 Federal: 4.13.5 Adjust door closer \$100 Notes: Operating effort is 10 lbs (5 lbs max). State: 1133B.2.5 Federal: 4.13.11 8 - 36 Door/Gate Priority: 2 Enlarge door opening \$3,500 Notes: Width of clear opening is 29" (32" min). State: 1133B.2.2, 1133B.2.3 Federal: 4.13.5 Adjust door closer \$100 Notes: Operating effort is 10 lbs (5 lbs max). State: 1133B.2.5 Federal: 4.13.11 8 - 37 Door/Gate Priority: 2 Enlarge door opening \$3,500 Notes: Width of clear opening is 29" (32" min). State: 1133B.2.2, 1133B.2.3 Federal: 4.13.11 8 - 37 Door/Gate Priority: 2 Enlarge door opening \$3,500 Notes: Width of clear opening is 29" (32" min). State: 1133B.2.2, 1133B.2.3 Federal: 4.13.5 Adjust door closer \$100 Notes: Operating effort is 11 lbs (5 lbs max).	Federal: 4.13.11		
Notes: Width of clear opening is 29" (32" min). State: 1133B.2.2, 1133B.2.3 Federal: 4.13.5 Adjust dor closer \$100 Notes: Operating effort is 10 lbs (5 lbs max). State: 1133B.2.5 Federal: 4.13.11 8 - 36 Door/Gate Priority:2 Enlarge door opening \$3,500 Notes: Width of clear opening is 29" (32" min). State: 1133B.2.2, 1133B.2.3 Federal: 4.13.5 Adjust dor closer \$100 Notes: Operating effort is 10 lbs (5 lbs max). State: 1133B.2.5 Federal: 4.13.11 8 - 37 Door/Gate Priority:2 Enlarge door opening \$3,500 Notes: Width of clear opening is 29" (32" min). State: 1133B.2.2, 1133B.2.3 Federal: 4.13.5 Adjust dor closer \$100 Notes: Operating effort is 11 lbs (5 lbs max). State: 1133B.2.5	8 - 35 Door/Gate	Priority: 2	
State: 1133B.2.2, 1133B.2.3 Federal: 4.13.5 Adjust door closer \$100 Notes: Operating effort is 10 lbs (5 lbs max). \$100 State: 1133B.2.5 Federal: 4.13.11 8 - 36 Door/Gate Priority: 2 Enlarge door opening \$3,500 Notes: Width of clear opening is 29" (32" min). State: 1133B.2.5 Federal: 4.13.11 8 - 37 Door/Gate Priority: 2 Enlarge door opening \$3,500 Notes: Width of clear opening is 29" (32" min). State: 1133B.2.2, 1133B.2.3 Federal: 4.13.5 Adjust door closer \$100 Notes: Operating effort is 11 lbs (5 lbs max). State: 1133B.2.5	Enlarge door opening		\$3,500
Federal: 4.13.5 Adjust door closer \$100 Notes: Operating effort is 10 lbs (5 lbs max). State: 1133B.2.5 Federal: 4.13.11 8-36 Door/Gate Priority:2 Enlarge door opening \$3,500 Notes: Width of clear opening is 29" (32" min). State: 1133B.2.2, 1133B.2.3 Federal: 4.13.5 Adjust door closer \$100 Notes: Operating effort is 10 lbs (5 lbs max). State: 1133B.2.5 Federal: 4.13.11 8-37 Door/Gate Priority:2 Enlarge door opening \$3,500 Notes: Width of clear opening is 29" (32" min). State: 1133B.2.2, 1133B.2.3 Federal: 4.13.5 Adjust door closer \$100 Notes: Operating effort is 11 lbs (5 lbs max). State: 1133B.2.5	Notes: Width of clear opening is 29" (32" min).		
Adjust door closer \$100 Notes: Operating effort is 10 lbs (5 lbs max). State: 1133B.2.5 Federal: 4.13.11 8 - 36 Door/Gate Priority: 2 Enlarge door opening \$3,500 Notes: Width of clear opening is 29" (32" min). State: 1133B.2.2, 1133B.2.3 Federal: 4.13.5 Adjust door closer \$100 Notes: Operating effort is 10 lbs (5 lbs max). State: 1133B.2.5 Federal: 4.13.11 8 - 37 Door/Gate Priority: 2 Enlarge door opening \$3,500 Notes: Width of clear opening is 29" (32" min). State: 1133B.2.2, 1133B.2.3 Federal: 4.13.5 Adjust door closer \$100 Notes: Operating effort is 11 lbs (5 lbs max). State: 1133B.2.5	State: 1133B.2.2, 1133B.2.3		
Notes: Operating effort is 10 lbs (5 lbs max). State: 1133B.2.5 Federal: 4.13.11 8 - 36 Door/Gate Priority: 2 Enlarge door opening \$3,500 Notes: Width of clear opening is 29" (32" min). State: 1133B.2.2, 1133B.2.3 Federal: 4.13.5 Adjust door closer \$100 Notes: Operating effort is 10 lbs (5 lbs max). State: 1133B.2.5 Federal: 4.13.11 8 - 37 Door/Gate Priority: 2 Enlarge door opening \$3,500 Notes: Width of clear opening is 29" (32" min). State: 1133B.2.2, 1133B.2.3 Federal: 4.13.5 Adjust door closer \$100 Notes: Operating effort is 11 lbs (5 lbs max). State: 1133B.2.5	Federal: 4.13.5		
State: 1133B.2.5 Federal: 4.13.11 8 - 36 Door/Gate Priority: 2 Enlarge door opening \$3,500 Notes: Width of clear opening is 29" (32" min). State: 1133B.2.2, 1133B.2.3 Federal: 4.13.5 Adjust door closer \$100 Notes: Operating effort is 10 lbs (5 lbs max). State: 1133B.2.5 Federal: 4.13.11 8 - 37 Door/Gate Priority: 2 Enlarge door opening \$3,500 Notes: Width of clear opening is 29" (32" min). State: 1133B.2.2, 1133B.2.3 Federal: 4.13.5 Adjust door closer \$100 Notes: Operating effort is 11 lbs (5 lbs max). State: 1133B.2.5	Adjust door closer		\$100
Federal: 4.13.11 8 - 36 Door/Gate Priority: 2 Enlarge door opening \$3,500 Notes: Width of clear opening is 29" (32" min). State: 1133B.2.2, 1133B.2.3 Federal: 4.13.5 Adjust door closer \$100 Notes: Operating effort is 10 lbs (5 lbs max). State: 1133B.2.5 Federal: 4.13.11 Priority: 2 Enlarge door opening \$3,500 Notes: Width of clear opening is 29" (32" min). State: 1133B.2.2, 1133B.2.3 Federal: 4.13.5 Adjust door closer \$100 Notes: Operating effort is 11 lbs (5 lbs max). State: 1133B.2.5	Notes: Operating effort is 10 lbs (5 lbs max).		
8 - 36 Door/Gate Priority: 2 Enlarge door opening \$3,500 Notes: Width of clear opening is 29" (32" min). State: 1133B.2.2, 1133B.2.3 Federal: 4.13.5 Adjust door closer \$100 Notes: Operating effort is 10 lbs (5 lbs max). State: 1133B.2.5 Federal: 4.13.11 8 - 37 Door/Gate Priority: 2 Enlarge door opening \$3,500 Notes: Width of clear opening is 29" (32" min). State: 1133B.2.2, 1133B.2.3 Federal: 4.13.5 Adjust door closer \$100 Notes: Operating effort is 11 lbs (5 lbs max). State: 1133B.2.5	State: 1133B.2.5		
## Superscript	Federal: 4.13.11		
Notes: Width of clear opening is 29" (32" min). State: 1133B.2.2, 1133B.2.3 Federal: 4.13.5 Adjust door closer \$100 Notes: Operating effort is 10 lbs (5 lbs max). State: 1133B.2.5 Federal: 4.13.11 8 - 37 Door/Gate Priority: 2 Enlarge door opening \$3,500 Notes: Width of clear opening is 29" (32" min). State: 1133B.2.2, 1133B.2.3 Federal: 4.13.5 Adjust door closer \$100 Notes: Operating effort is 11 lbs (5 lbs max). State: 1133B.2.5	8 - 36 Door/Gate	Priority: 2	
State: 1133B.2.2, 1133B.2.3 Federal: 4.13.5 Adjust door closer \$100 Notes: Operating effort is 10 lbs (5 lbs max). State: 1133B.2.5 Federal: 4.13.11 8 - 37 Door/Gate Priority:2 Enlarge door opening \$3,500 Notes: Width of clear opening is 29" (32" min). State: 1133B.2.2, 1133B.2.3 Federal: 4.13.5 Adjust door closer \$100 Notes: Operating effort is 11 lbs (5 lbs max). State: 1133B.2.5	Enlarge door opening		\$3,500
Federal: 4.13.5 Adjust door closer \$100 Notes: Operating effort is 10 lbs (5 lbs max). State: 1133B.2.5 Federal: 4.13.11 8 - 37 Door/Gate Priority:2 Enlarge door opening \$3,500 Notes: Width of clear opening is 29" (32" min). State: 1133B.2.2, 1133B.2.3 Federal: 4.13.5 Adjust door closer \$100 Notes: Operating effort is 11 lbs (5 lbs max). State: 1133B.2.5	Notes: Width of clear opening is 29" (32" min).		
Adjust door closer \$100 Notes: Operating effort is 10 lbs (5 lbs max). State: 1133B.2.5 Federal: 4.13.11 8 - 37 Door/Gate Priority: 2 Enlarge door opening \$3,500 Notes: Width of clear opening is 29" (32" min). State: 1133B.2.2, 1133B.2.3 Federal: 4.13.5 Adjust door closer \$100 Notes: Operating effort is 11 lbs (5 lbs max). State: 1133B.2.5	State: 1133B.2.2, 1133B.2.3		
Notes: Operating effort is 10 lbs (5 lbs max). State: 1133B.2.5 Federal: 4.13.11 8 - 37 Door/Gate Priority: 2 Enlarge door opening \$3,500 Notes: Width of clear opening is 29" (32" min). State: 1133B.2.2, 1133B.2.3 Federal: 4.13.5 Adjust door closer \$100 Notes: Operating effort is 11 lbs (5 lbs max). State: 1133B.2.5	Federal: 4.13.5		
State: 1133B.2.5 Federal: 4.13.11 8 - 37 Door/Gate Priority: 2 Enlarge door opening \$3,500 Notes: Width of clear opening is 29" (32" min). State: 1133B.2.2, 1133B.2.3 Federal: 4.13.5 Adjust door closer \$100 Notes: Operating effort is 11 lbs (5 lbs max). State: 1133B.2.5	Adjust door closer		\$100
Federal: 4.13.11 8 - 37 Door/Gate Priority: 2 Enlarge door opening \$3,500 Notes: Width of clear opening is 29" (32" min). State: 1133B.2.2, 1133B.2.3 Federal: 4.13.5 Adjust door closer \$100 Notes: Operating effort is 11 lbs (5 lbs max). State: 1133B.2.5	Notes: Operating effort is 10 lbs (5 lbs max).		
8 - 37 Door/Gate Priority: 2 Enlarge door opening \$3,500 Notes: Width of clear opening is 29" (32" min). State: 1133B.2.2, 1133B.2.3 Federal: 4.13.5 Adjust door closer \$100 Notes: Operating effort is 11 lbs (5 lbs max). State: 1133B.2.5	State: 1133B.2.5		
## State: 1133B.2.5 ## State: 1133B.2.5 ## \$3,500 ## \$3,	Federal: 4.13.11		
Notes: Width of clear opening is 29" (32" min). State: 1133B.2.2, 1133B.2.3 Federal: 4.13.5 Adjust door closer \$100 Notes: Operating effort is 11 lbs (5 lbs max). State: 1133B.2.5	8 - 37 Door/Gate	Priority: 2	
State: 1133B.2.2, 1133B.2.3 Federal: 4.13.5 Adjust door closer \$100 Notes: Operating effort is 11 lbs (5 lbs max). State: 1133B.2.5	Enlarge door opening		\$3,500
Federal: 4.13.5 Adjust door closer \$100 Notes: Operating effort is 11 lbs (5 lbs max). State: 1133B.2.5	Notes: Width of clear opening is 29" (32" min).		
Adjust door closer Notes: Operating effort is 11 lbs (5 lbs max). State: 1133B.2.5	State: 1133B.2.2, 1133B.2.3		
Notes: Operating effort is 11 lbs (5 lbs max). State: 1133B.2.5	Federal: 4.13.5		
State: 1133B.2.5	Adjust door closer		\$100
	Notes: Operating effort is 11 lbs (5 lbs max).		
Federal: 4.13.11	State: 1133B.2.5		
	Federal: 4.13.11		

Floor 2	
8 - 38 Door/Gate Prior	ity:2
Enlarge door opening	\$3,500
Notes: Width of clear opening is 29" (32" min).	
State: 1133B.2.2, 1133B.2.3	
Federal: 4.13.5	
Adjust door closer	\$100
Notes: Operating effort is 20 lbs (5 lbs max).	
State: 1133B.2.5	
Federal: 4.13.11	
8 - 39 Door/Gate Prior	ity:2
Enlarge door opening	\$3,500
Notes: Width of clear opening is 29" (32" min).	
State: 1133B.2.2, 1133B.2.3	
Federal: 4.13.5	
Adjust door closer	\$100
Notes: Operating effort is 11 lbs (5 lbs max).	
State: 1133B.2.5	
Federal: 4.13.11	
8 - 40 Door/Gate Prior	ity:2
Enlarge door opening	\$3,500
Notes: Width of clear opening is 29" (32" min).	
State: 1133B.2.2, 1133B.2.3	
Federal: 4.13.5	
Adjust door closer	\$100
Notes: Operating effort is 13 lbs (5 lbs max).	
State: 1133B.2.5	
Federal: 4.13.11	
8 - 41 Door/Gate Prior	ity:2
Enlarge door opening	\$3,500
Notes: Width of clear opening is 29" (32" min).	
State: 1133B.2.2, 1133B.2.3	
Federal: 4.13.5	
A.P. ()	\$100
Adjust door closer	
Adjust door closer Notes: Operating effort is 15 lbs (5 lbs max).	
•	

S - 42 Door/Gate	Floor 2		
Notes: Width of clear opening is 28" (32" min). State: 1133B.2.2, 1133B.2.3 Federal: 4.13.5 Adjust door closer \$100 Notes: Operating effort is 17 lbs (5 lbs max). State: 1133B.2.5 Federal: 4.13.11 Increase or provide maneuvering or clear floor area \$2,500 Notes: Level space on swing-side is 47-3/4" (60" min). State: 1133B.2, 1133B.2.4.2, 1133B.7.5 Federal: 4.13.6 Install or modify permanent room signs \$250 Notes: There is an exit sign but Braille is not provided. State: - Federal: 1117B.5.7, 4.30.6 8 - 43 Door/Gate Priority: 2 Enlarge door opening \$3,500 Notes: Width of clear opening is 27-3/4" (32" min). State: 1133B.2.2, 1133B.2.3 Federal: 4.13.5 Adjust door closer \$100 Notes: Operating effort is 18 lbs (5 lbs max). State: 1133B.2.5 Federal: 4.13.11 10 - 1 Drinking Fountain Priority: 3 Replace or reposition drinking fountain \$3,500 Notes: Height is 25" (27" min). Depth is 17" (18" min).	8 - 42 Door/Gate	Priority: 2	
State: 1133B.2.2, 1133B.2.3 Federal: 4.13.5 Adjust door closer \$100 Notes: Operating effort is 17 lbs (5 lbs max). \$100 State: 1133B.2.5 1133B.2.5 Federal: 4.13.1 \$2,500 Increase or provide maneuvering or clear floor area \$2,500 Notes: Level space on swing-side is 47-3/4" (60" min). \$250 State: 1133B.2.1133B.2.4.2, 1133B.7.5 \$250 Federal: 4.13.6 \$250 Notes: There is an exit sign but Braille is not provided. \$250 State: - - Federal: 1117B.5.7, 4.30.6 Priority: 2 Enlarge door opening \$3,500 Notes: Width of clear opening is 27-3/4" (32" min). \$3,500 Notes: United door closer \$100 Notes: Operating effort is 18 lbs (5 lbs max). \$100 Notes: Operating effort is 18 lbs (5 lbs max). \$100 Notes: Height is 25" (27" min). Depth is 17" (18" min). \$3,500 Notes: Height is 25" (27" min). Depth is 17" (18" min). \$3,500	Enlarge door opening	(\$3,500
Federal: 4.13.5 Adjust door closer \$100 Notes: Operating effort is 17 lbs (5 lbs max). State: 1133B.2.5 Federal: 4.13.11 Increase or provide maneuvering or clear floor area \$2,500 Notes: Level space on swing-side is 47-3/4" (60" min). State: 1133B.2, 1133B.2.4.2, 1133B.7.5 Federal: 4.13.6 Install or modify permanent room signs \$250 Notes: There is an exit sign but Braille is not provided. State: - Federal: 1117B.5.7, 4.30.6 Priority:2 Enlarge door opening \$3,500 Notes: Width of clear opening is 27-3/4" (32" min). State: 1133B.2.2, 1133B.2.3 Federal: 4.13.5 Adjust door closer \$100 Notes: Operating effort is 18 lbs (5 lbs max). State: 1133B.2.5 Federal: 4.13.11 To prinking Fountain Priority:3 Replace or reposition drinking founta	Notes: Width of clear opening is 28" (32" min).		
Adjust door closer \$100 Notes: Operating effort is 17 lbs (5 lbs max). State: 1133B.2.5 Federal: 4.13.11 Increase or provide maneuvering or clear floor area \$2,500 Notes: Level space on swing-side is 47-3/4" (60" min). State: 1133B.2, 1133B.2.4.2, 1133B.7.5 Federal: 4.13.6 Install or modify permanent room signs \$250 Notes: There is an exit sign but Braille is not provided. State: - Federal: 1117B.5.7, 4.30.6 8 - 43 Door/Gate Priority: 2 Enlarge door opening \$3,500 Notes: Width of clear opening is 27-3/4" (32" min). State: 1133B.2.2, 1133B.2.3 Federal: 4.13.5 Adjust door closer \$100 Notes: Operating effort is 18 lbs (5 lbs max). State: 1133B.2.5 Federal: 4.13.11 10 - 1 Drinking Fountain Priority: 3 Replace or reposition drinking fountain \$3,500 Notes: Height is 25" (27" min). Depth is 17" (18" min). State: 1115B.4.6 #2, 1117B.4.6 #2	State: 1133B.2.2, 1133B.2.3		
Notes: Operating effort is 17 lbs (5 lbs max). State: 1133B.2.5 Federal: 4.13.11 Increase or provide maneuvering or clear floor area \$2,500 Notes: Level space on swing-side is 47-3/4" (60" min). State: 1133B.2, 1133B.2.4.2, 1133B.7.5 Federal: 4.13.6 Install or modify permanent room signs \$250 Notes: There is an exit sign but Braille is not provided. State: - Federal: 1117B.5.7, 4.30.6 8 - 43 Door/Gate Priority:2 Enlarge door opening \$3,500 Notes: Width of clear opening is 27-3/4" (32" min). State: 1133B.2.2, 1133B.2.3 Federal: 4.13.5 Adjust door closer \$100 Notes: Operating effort is 18 lbs (5 lbs max). State: 1133B.2.5 Federal: 4.13.11 10 - 1 Drinking Fountain Priority:3 Replace or reposition drinking fountain Notes: Height is 25" (27" min). Depth is 17" (18" min). State: 1115B.4.6 #2, 1117B.4.6 #2	Federal: 4.13.5		
State: 1133B.2.5 Federal: 4.13.11 Increase or provide maneuvering or clear floor area \$2,500 Notes: Level space on swing-side is 47-3/4" (60" min). State: 1133B.2, 1133B.2.4.2, 1133B.7.5 Federal: 4.13.6 Install or modify permanent room signs \$250 Notes: There is an exit sign but Braille is not provided. State: - Federal: 1117B.5.7, 4.30.6 8 - 43 Door/Gate Priority:2 Enlarge door opening \$3,500 Notes: Width of clear opening is 27-3/4" (32" min). State: 1133B.2.2, 1133B.2.3 Federal: 4.13.5 Adjust door closer \$100 Notes: Operating effort is 18 lbs (5 lbs max). State: 1133B.2.5 Federal: 4.13.11 10 - 1 Drinking Fountain Priority: 3 Replace or reposition drinking fountain \$3,500 Notes: Height is 25" (27" min). Depth is 17" (18" min). State: 1115B.4.6 #2, 1117B.4.6 #2	Adjust door closer		\$100
Increase or provide maneuvering or clear floor area \$2,500 Notes: Level space on swing-side is 47-3/4" (60" min). State: 1133B.2, 1133B.2.4.2, 1133B.7.5 Federal: 4.13.6 Install or modify permanent room signs \$250 Notes: There is an exit sign but Braille is not provided. State: - Federal: 1117B.5.7, 4.30.6 8 - 43 Door/Gate Priority: 2 Enlarge door opening \$3,500 Notes: Width of clear opening is 27-3/4" (32" min). State: 1133B.2.2, 1133B.2.3 Federal: 4.13.5 Adjust door closer \$100 Notes: Operating effort is 18 lbs (5 lbs max). State: 1133B.2.5 Federal: 4.13.11 10 - 1 Drinking Fountain Priority: 3 Replace or reposition drinking fountain \$3,500 Notes: Height is 25" (27" min). Depth is 17" (18" min). State: 1115B.4.6 #2, 1117B.4.6 #2	Notes: Operating effort is 17 lbs (5 lbs max).		
Increase or provide maneuvering or clear floor area \$2,500	State: 1133B.2.5		
Notes: Level space on swing-side is 47-3/4" (60" min). State: 1133B.2, 1133B.2.4.2, 1133B.7.5 Federal: 4.13.6 Install or modify permanent room signs \$250 Notes: There is an exit sign but Braille is not provided. State: - Federal: 1117B.5.7, 4.30.6 8 - 43 Door/Gate Priority: 2 Enlarge door opening \$3,500 Notes: Width of clear opening is 27-3/4" (32" min). State: 1133B.2.2, 1133B.2.3 Federal: 4.13.5 Adjust door closer \$100 Notes: Operating effort is 18 lbs (5 lbs max). State: 1133B.2.5 Federal: 4.13.11 10 - 1 Drinking Fountain Priority: 3 Replace or reposition drinking fountain Notes: Height is 25" (27" min). Depth is 17" (18" min). State: 1115B.4.6 #2, 1117B.4.6 #2	Federal: 4.13.11		
State: 1133B.2, 1133B.2.4.2, 1133B.7.5 Federal: 4.13.6 Install or modify permanent room signs \$250 Notes: There is an exit sign but Braille is not provided. State: - Federal: 1117B.5.7, 4.30.6 8 - 43 Door/Gate Priority: 2 Enlarge door opening \$3,500 Notes: Width of clear opening is 27-3/4" (32" min). State: 1133B.2.2, 1133B.2.3 Federal: 4.13.5 Adjust door closer \$100 Notes: Operating effort is 18 lbs (5 lbs max). State: 1133B.2.5 Federal: 4.13.11 10 - 1 Drinking Fountain Priority: 3 Replace or reposition drinking fountain \$3,500 Notes: Height is 25" (27" min). Depth is 17" (18" min). State: 1115B.4.6 #2, 1117B.4.6 #2	Increase or provide maneuvering or clear floor area	(\$2,500
Federal: 4.13.6 Install or modify permanent room signs	Notes: Level space on swing-side is 47-3/4" (60" min).		
Sample	State: 1133B.2, 1133B.2.4.2, 1133B.7.5		
Notes: There is an exit sign but Braille is not provided. State: - - Federal: 1117B.5.7, 4.30.6 Priority: 2 Enlarge door opening \$3,500 Notes: Width of clear opening is 27-3/4" (32" min). \$3,500 State: 1133B.2.2, 1133B.2.3 Federal: 4.13.5 Adjust door closer \$100 Notes: Operating effort is 18 lbs (5 lbs max). \$100 State: 1133B.2.5 Federal: 4.13.11 10 - 1 Drinking Fountain Priority: 3 Replace or reposition drinking fountain \$3,500 Notes: Height is 25" (27" min). Depth is 17" (18" min). State: 1115B.4.6 #2, 1117B.4.6 #2	Federal: 4.13.6		
State: - Federal: 1117B.5.7, 4.30.6 8 - 43 Door/Gate Priority: 2 Enlarge door opening \$3,500 Notes: Width of clear opening is 27-3/4" (32" min). State: 1133B.2.2, 1133B.2.3 Federal: 4.13.5 Adjust door closer \$100 Notes: Operating effort is 18 lbs (5 lbs max). State: 1133B.2.5 Federal: 4.13.11 10 - 1 Drinking Fountain Priority: 3 Replace or reposition drinking fountain \$3,500 Notes: Height is 25" (27" min). Depth is 17" (18" min). State: 1115B.4.6 #2, 1117B.4.6 #2	Install or modify permanent room signs		\$250
Federal: 1117B.5.7, 4.30.6 8 - 43 Door/Gate Priority: 2 Enlarge door opening \$3,500 Notes: Width of clear opening is 27-3/4" (32" min). State: 1133B.2.2, 1133B.2.3 Federal: 4.13.5 Adjust door closer \$100 Notes: Operating effort is 18 lbs (5 lbs max). State: 1133B.2.5 Federal: 4.13.11 10 - 1 Drinking Fountain Priority: 3 Replace or reposition drinking fountain \$3,500 Notes: Height is 25" (27" min). Depth is 17" (18" min). State: 1115B.4.6 #2, 1117B.4.6 #2	Notes: There is an exit sign but Braille is not provided.		
## B - 43 Door/Gate Priority: 2 Enlarge door opening \$3,500 Notes: Width of clear opening is 27-3/4" (32" min). State: 1133B.2.2, 1133B.2.3 Federal: 4.13.5 Adjust door closer \$100 Notes: Operating effort is 18 lbs (5 lbs max). State: 1133B.2.5 Federal: 4.13.11 10 - 1 Drinking Fountain Priority: 3 Replace or reposition drinking fountain \$3,500 Notes: Height is 25" (27" min). Depth is 17" (18" min). State: 1115B.4.6 #2, 1117B.4.6 #2	State: -		
### Enlarge door opening ### \$3,500 Notes: Width of clear opening is 27-3/4" (32" min). State: 1133B.2.2, 1133B.2.3 Federal: 4.13.5 ###################################	Federal: 1117B.5.7, 4.30.6		
Notes: Width of clear opening is 27-3/4" (32" min). State: 1133B.2.2, 1133B.2.3 Federal: 4.13.5 Adjust door closer \$100 Notes: Operating effort is 18 lbs (5 lbs max). State: 1133B.2.5 Federal: 4.13.11 10 - 1 Drinking Fountain Priority: 3 Replace or reposition drinking fountain \$3,500 Notes: Height is 25" (27" min). Depth is 17" (18" min). State: 1115B.4.6 #2, 1117B.4.6 #2	8 - 43 Door/Gate	Priority: 2	
State: 1133B.2.2, 1133B.2.3 Federal: 4.13.5 Adjust door closer \$100 Notes: Operating effort is 18 lbs (5 lbs max). State: 1133B.2.5 Federal: 4.13.11 10 - 1 Drinking Fountain Priority: 3 Replace or reposition drinking fountain \$3,500 Notes: Height is 25" (27" min). Depth is 17" (18" min). State: 1115B.4.6 #2, 1117B.4.6 #2	Enlarge door opening	(\$3,500
Federal: 4.13.5 Adjust door closer \$100 Notes: Operating effort is 18 lbs (5 lbs max). State: 1133B.2.5 Federal: 4.13.11 10 - 1 Drinking Fountain Priority: 3 Replace or reposition drinking fountain \$3,500 Notes: Height is 25" (27" min). Depth is 17" (18" min). State: 1115B.4.6 #2, 1117B.4.6 #2	Notes: Width of clear opening is 27-3/4" (32" min).		
Adjust door closer \$100 Notes: Operating effort is 18 lbs (5 lbs max). State: 1133B.2.5 Federal: 4.13.11 10 - 1 Drinking Fountain Priority: 3 Replace or reposition drinking fountain \$3,500 Notes: Height is 25" (27" min). Depth is 17" (18" min). State: 1115B.4.6 #2, 1117B.4.6 #2	State: 1133B.2.2, 1133B.2.3		
Notes: Operating effort is 18 lbs (5 lbs max). State: 1133B.2.5 Federal: 4.13.11 10 - 1 Drinking Fountain Priority: 3 Replace or reposition drinking fountain \$3,500 Notes: Height is 25" (27" min). Depth is 17" (18" min). State: 1115B.4.6 #2, 1117B.4.6 #2	Federal: 4.13.5		
State: 1133B.2.5 Federal: 4.13.11 10 - 1 Drinking Fountain Priority: 3 Replace or reposition drinking fountain \$3,500 Notes: Height is 25" (27" min). Depth is 17" (18" min). State: 1115B.4.6 #2, 1117B.4.6 #2	Adjust door closer		\$100
Federal: 4.13.11 10 - 1 Drinking Fountain Priority: 3 Replace or reposition drinking fountain \$3,500 Notes: Height is 25" (27" min). Depth is 17" (18" min). State: 1115B.4.6 #2, 1117B.4.6 #2	Notes: Operating effort is 18 lbs (5 lbs max).		
10 - 1Drinking FountainPriority: 3Replace or reposition drinking fountain\$3,500Notes: Height is 25" (27" min). Depth is 17" (18" min).State: 1115B.4.6 #2, 1117B.4.6 #2	State: 1133B.2.5		
Replace or reposition drinking fountain \$3,500 Notes: Height is 25" (27" min). Depth is 17" (18" min). State: 1115B.4.6 #2, 1117B.4.6 #2	Federal: 4.13.11		
Notes: Height is 25" (27" min). Depth is 17" (18" min). State: 1115B.4.6 #2, 1117B.4.6 #2	10 - 1 Drinking Fountain	Priority: 3	
State: 1115B.4.6 #2, 1117B.4.6 #2	Replace or reposition drinking fountain	(\$3,500
,	Notes: Height is 25" (27" min). Depth is 17" (18" min).		
Federal: 4.15.5	State: 1115B.4.6 #2, 1117B.4.6 #2		
1 040141. 1.10.0	Federal: 4.15.5		

10 - 2	Drinking Fountain	Priority: 4
	or reposition drinking fountain	\$3,500
Notes:	Height is 18" (27" min). Depth is 12-1/4" "Hi-lo" fountain is not provided. Control is	(18" min). Bubbler height is 41" (36" max). s located on top of the bubbler.
State:	1115B.4.6 #1, 1115B.4.6 #2, 1115B.4.6	
	4.1.6, 4.15, 4.15.2, 4.15.5	,
Replace	or adjust water controls	\$500
Notes:	Operating effort is 8 lbs (5 lbs max).	
State:	1115B.4.6 #4	
Federal:	4.15.4	
18 - 1	Room	Priority: 4
Reposit	ion controls and outlets	\$250
Notes:	Light switch is 54" (36" to 48" max) abov	e the finished floor.
State:	1117B.6 #5.5.2	
Federal:	4.27.3	
18 - 2	Room	Priority:4
Reposit	ion controls and outlets	\$250
Notes:	Light switch is 54" (36" to 48" max) abov	e the finished floor.
State:	1117B.6 #5.5.2	
Federal:	4.27.3	
18 - 3	Room	Priority: 4
Reposit	ion controls and outlets	\$250
Notes:	Light switch is 53-1/2" (36" to 48" max) a	bove the finished floor.
State:	1117B.6 #5.5.2	
Federal:	4.27.3	
18 - 4	Room	Priority: 4
Reposit	ion controls and outlets	\$250
Notes:	Light switch is 54" (36" to 48" max) abov	e the finished floor.
State:	1117B.6 #5.5.2	
Federal:	4.27.3	
18 - 5	Room	Priority:4
Reposit	ion controls and outlets	\$250
Notes:	Light switch is 54" (36" to 48" max) abov	e the finished floor.
State:	1117B.6 #5.5.2	
Federal:	4.27.3	

Floor	2	
18 - 6 Room Priority: 4		Priority: 4
Reposit	Reposition controls and outlets \$25	
Notes:	Light switch is 54" (36" to 48" max) above to	ne finished floor.
State:	1117B.6 #5.5.2	
Federal:	: 4.27.3	

19 - <u>1</u>	Multiple User Restroom	Priority: 2
Install s		\$250
Notes:	California required signage is not provided	on the door.
State:	1115B.6	
Federal:	4.30.4	
Install s	ign	\$250
Notes:	Federal required signage is not located on t Symbol of Accessibility is not provided.	the latch side of the door. International
State:	1115B.6, 1117B.5.1 #1, 1117B.5.5 #3, 111	7B.5.8.1.2
Federal:	4.30.4	
Replace	or reposition dispensers or mirrors	\$200
Notes:	Mirror is mounted so bottom of reflecting su floor.	urface is 51" (40" max) above the finished
State:	1115B.8.1	
Federal:	4.19.6	
Replace	or reposition dispensers or mirrors	\$500
Notes:	Towel dispenser is 44-1/2" (40" max) and set the finished floor.	oap dispenser is 41" (40" max) above
State:	1115B.8.3	
Federal:	4.23.7	
	4.23.7 avatory/counter clearances	\$1,500
Modify I		
Modify I Notes:	avatory/counter clearances	
Modify I Notes: State:	avatory/counter clearances Space under the bowl is 25" (27" min) wher 1115B.4.3 #2	\$1,500 n measured 8" in from the front edge.
Modify I Notes: State: Federal:	avatory/counter clearances Space under the bowl is 25" (27" min) wher 1115B.4.3 #2	
Modify I Notes: State: Federal: Replace	avatory/counter clearances Space under the bowl is 25" (27" min) wher 1115B.4.3 #2 4.19.2	n measured 8" in from the front edge.
Modify I Notes: State: Federal: Replace Notes:	avatory/counter clearances Space under the bowl is 25" (27" min) wher 1115B.4.3 #2 4.19.2 or adjust water controls	n measured 8" in from the front edge.
Modify I Notes: State: Federal: Replace Notes: State:	avatory/counter clearances Space under the bowl is 25" (27" min) wher 1115B.4.3 #2 4.19.2 or adjust water controls Control requires grasping and twisting.	n measured 8" in from the front edge.
Modify I Notes: State: Federal: Replace Notes: State: Federal:	avatory/counter clearances Space under the bowl is 25" (27" min) wher 1115B.4.3 #2 4.19.2 or adjust water controls Control requires grasping and twisting. 1115B.8.3	n measured 8" in from the front edge. \$500
Modify I Notes: State: Federal: Replace Notes: State: Federal: Insulate	avatory/counter clearances Space under the bowl is 25" (27" min) wher 1115B.4.3 #2 4.19.2 or adjust water controls Control requires grasping and twisting. 1115B.8.3 4.19.5, 4.27.4	n measured 8" in from the front edge.
Modify I Notes: State: Federal: Replace Notes: State: Federal: Insulate	avatory/counter clearances Space under the bowl is 25" (27" min) wher 1115B.4.3 #2 4.19.2 or adjust water controls Control requires grasping and twisting. 1115B.8.3 4.19.5, 4.27.4 water lines	n measured 8" in from the front edge. \$500
Modify I Notes: State: Federal: Replace Notes: State: Insulate Notes: State:	avatory/counter clearances Space under the bowl is 25" (27" min) wher 1115B.4.3 #2 4.19.2 or adjust water controls Control requires grasping and twisting. 1115B.8.3 4.19.5, 4.27.4 water lines Hot water pipe is not insulated. 1115B.4.3 #4	n measured 8" in from the front edge. \$500
Notes: State: Federal: Notes: State: Federal: Insulate Notes: State: Federal:	avatory/counter clearances Space under the bowl is 25" (27" min) wher 1115B.4.3 #2 4.19.2 or adjust water controls Control requires grasping and twisting. 1115B.8.3 4.19.5, 4.27.4 water lines Hot water pipe is not insulated. 1115B.4.3 #4	n measured 8" in from the front edge. \$500
Modify I Notes: State: Federal: Replace Notes: Federal: Insulate Notes: State: Federal: Federal:	avatory/counter clearances Space under the bowl is 25" (27" min) wher 1115B.4.3 #2 4.19.2 or adjust water controls Control requires grasping and twisting. 1115B.8.3 4.19.5, 4.27.4 water lines Hot water pipe is not insulated. 1115B.4.3 #4 4.19.4	\$500 \$100 \$3,500
Modify I Notes: State: Federal: Replace Notes: State: Federal: Insulate Notes: State: Federal:	avatory/counter clearances Space under the bowl is 25" (27" min) wher 1115B.4.3 #2 4.19.2 or adjust water controls Control requires grasping and twisting. 1115B.8.3 4.19.5, 4.27.4 water lines Hot water pipe is not insulated. 1115B.4.3 #4 4.19.4 or reposition urinal Flush control is 50-1/2" (44" max) above the	\$500 \$100 \$3,500

19 <u>-</u> 1	Multiple User Restroom Priority: 2	2
	or replace stall door hardware	\$100
Notes:	Stall door does not have U-shaped handles on the front or back.	
State:	1115B.3.1 #4.5	
Federal:	4.13.9	
Modify s	tall partitions and doors	\$800
Notes:	Door width is 24-1/2" (32" min) for end-entry stall.	
State:	1115B.3.1 #4.4	
Federal:	-	
Replace	or reposition fixtures	\$1,000
Notes:	Space from the wall to the centerline is 17" (18" req).	
State:	1115B.7.1.3	
Federal:	4.17.3	
Modify s	tall partitions and doors	\$500
Notes:	Space from the edge of the toilet to the wall is 9-1/2" (32" min).	
State:	1115B.4.1 #1	
Federal:	4.17.3	
Modify s	tall partitions and doors	\$500
Notes:	Space in front of the toilet is 32-1/2" (48" min).	
State:	1115B.3.1 #4.1	
Federal:	4.17.3	
Modify s	tall partitions and doors	\$500
Notes:	Stall width is 32" (60" min).	
State:	-	
Federal:	4.17.3	
Replace	toilet or adjust toilet seat height	\$200
Notes:	Toilet seat height is 16-1/2" (17" to 19") above the finished floor.	
State:	1115B.4.1 #4	
Federal:	4.16.3	
Repositi	on toilet flush controls	\$750
Notes:	Flush control is not located on the wide side.	
State:	1115B.4.1 #5	
Federal:	4.16.5	
Replace	or reposition dispensers or mirrors	\$100
Notes:	Seat cover dispenser is 58-1/2" (40" max) above the finished floor	•
State:	1115B.8.3	
Federal:	4.23.7	

Floor 2			
19 - 1	Multiple User Restroom Priority: 2		
Replace	e or modify grab bars	\$700	
Notes:	Grab bars are not provided.		
State:	1115B.4.1 #3, 1115B.4.1 #3.1, 1115B.4.1 #3.2, 1115B.7.1, 1115B. 1115B.7.2 #5, 1115B.7.3	7.2 #4,	
Federal	: 4.17.6		

Floor 2		
19 - 2	Multiple User Restroom	Priority: 2
Install s	gn	\$250
Notes:	California required signage is not provided on the door.	
State:	1115B.6	
Federal:	4.30.4	
Install s	gn	\$250
Notes:	Federal required signage is not located on the latch side Symbol of Accessibility is not provided.	e of the door. International
State:	1115B.6, 1117B.5.1 #1, 1117B.5.5 #3, 1117B.5.8.1.2	
Federal:	4.30.4	
Replace	or reposition dispensers or mirrors	\$200
Notes:	Mirror is mounted so bottom of reflecting surface is 51-1 finished floor.	/4" (40" max) above the
State:	1115B.8.1	
Federal:	4.19.6	
Replace	or reposition dispensers or mirrors	\$250
Notes:	Towel dispenser is 41" (40" max) above the finished floo	or.
State:	1115B.8.3	
Federal:	4.23.7	
Modify I	avatory/counter clearances	\$1,500
Notes:	Space under the bowl is 23-1/2" (27" min) when measur	red 8" in from the front edge.
State:	1115B.4.3 #2	
Federal:	4.19.2	
Replace	or adjust water controls	\$500
Notes:	Control requires grasping and twisting.	
State:	1115B.8.3	
Federal:	4.19.5, 4.27.4	
Insulate	water lines	\$100
Notes:	Hot water pipe is not insulated.	
State:	1115B.4.3 #4	
Federal:	4.19.4	
Provide	or replace stall door hardware	\$200
Notes:	Stall door does not have U-shaped handles on the front	or back.
State:	1115B.3.1 #4.5	
Federal:	4 13 9	

Floor 2		
19 - 2 Mult	tiple User Restroom	Priority: 2
Modify stall	partitions and doors	\$800
Notes: Do	or width is 23" (32" min) for end-entry stall.	
State: 111	I5B.3.1 #4.4	
Federal: -		
Replace or r	eposition fixtures	\$1,000
Notes: Spa	ace from the wall to the centerline is 15" (18" req).	
State: 111	15B.7.1.3	
Federal: 4.1	7.3	
Modify stall	partitions and doors	\$500
Notes: Spa	ace from the edge of the toilet to the wall is 8-1/2" (32	2" min).
State: 111	I5B.4.1 #1	
Federal: 4.1	7.3	
Modify stall	partitions and doors	\$500
Notes: Spa	ace in front of the toilet is 30-1/2" (48" min).	
State: 111	5B.3.1 #4.1	
Federal: 4.1	7.3	
Modify stall	partitions and doors	\$500
Notes: Sta	ll width is 33" (60" min).	
State: -		
Federal: 4.1	7.3	
Replace toil	et or adjust toilet seat height	\$200
Notes: Toi	let seat height is 16" (17" to 19") above the finished f	loor.
State: 111	I5B.4.1 #4	
Federal: 4.1	6.3	
Reposition f	coilet flush controls	\$750
Notes: Flu	sh control is not located on the wide side.	
State: 111	I5B.4.1 #5	
Federal: 4.1	6.5	
Replace or I	eposition dispensers or mirrors	\$100
	at cover dispenser is 63" (40" max) above the finisher	d floor.
	15B.8.3	
Federal: 4.2		

Floor	2	
19 - 2	19 - 2 Multiple User Restroom Priority: 2	
Replace	e or modify grab bars	\$700
Notes:	Grab bars are not provided.	
State:	1115B.4.1 #3, 1115B.4.1 #3.1, 1115B.4.1 #3.2, 1115B.7.1, 1115B.7.1	7.2 #4,
Federal	: 4.17.6	